DISPLAY THIS CAR	D ON PRINCIPAL FRONT	FAGE OF WORK
Please Read Application And Notes, If Any,	Y OF PORTLAN	D
Attached	PERIM	Permit Number: 080853
This is to certify thatRAWCLIFFE JERRY K &	SAN D JTS/property owner	LETARE ICEDED
has permission to 52" x 24' Diameter Pool		
AT _390 SUMMIT ST		A009001
provided that the person or persons of the provisions of the Statutes of the construction, maintenance and this department.	line and of the Paralances of	this permit shall comply with all I the City of Portland regulating , and of the application on file in
Apply to Public Works for street line and grade if nature of work requires such information.	ification of insperion musice in and with en permition proceed bre this ilding or art there is and or permition osed-in 4 UR NOT accurate accurate of the second se	A certificate of occupancy must be procured by owner before this build- ing or part thereof is occupied.
OTHER REQUIRED APPROVALS		
Fire Dept		
Health Dept	b/l	$\sim$
Appeal Board		1. N. (17-1-1)
Other Department Name	- M	Director - Building & Inspection Services
PENA	LTY FOR REMOVING THIS CARI	J

City of Portland, Main	0		11	ermit No:	Issue Date:	CBL		
389 Congress Street, 04101 Tel: (207) 874-8703, Fax: (207) 874-871					382A A009001			
Location of Construction: Owner Name:			er Address:		Phone	2:		
390 SUMMIT ST   RAWCLIFFE JERRY K & SUSA				SUMMIT ST				
Business Name:		Contractor Name:		Contractor Address:		Phone	Phone	
	property owne	er	<u> </u>					
Lessee/Buyer's Name	Phone:			it Type:			Zone:	
			Swi	imming Pools				
Past Use: Proposed Use:					CEO Dist	rict:		
Single Family Home		y Home - 52" x 24' \$30.00			\$700.0			
	Diameter Pool	Diameter Pool				SPECTION:		
					Denied U	se Group: 🔏	S Type: SUS	
						-001	s J M S	
			4			JA		
Proposed Project Description:						$\sim$	3 Type: SB 2 200 3 ~ 7/15/07	
52" x 24' Diameter Pool			Signa		VITIES DISTRI	gnature:	~ 1/15/08	
			PEDE	251 RIAN AUTT	VITIES DISTRIC	CI (P.A.D.)		
			Actio	on: 🗌 Approv	ed Approv	ed w/Conditions	Denied	
]			Signa	ature:		Date:		
Permit Taken By:	Date Applied For:		Zoning Approval					
ldobson 07/11/2008								
1. This permit application does not preclude the		Special Zone or Reviews		vs Zoning Appeal		Histori	c Preservation	
Applicant(s) from meeting applicable State and Federal Rules.		Shoreland Variance			Not in District or Landmark			
2. Building permits do not include plumbing, septic or electrical work.		U Wetland	$\mathbf{x}$	Miscella	neous	Does N	lot Require Review	
<ol> <li>Building permits are vo within six (6) months of</li> </ol>	Flood Zone		Conditio	nal Use	🗌 Requir	es Review		
False information may i permit and stop all work	Subdivision			rpretation Approved		ved		
		Site Plan			i		ved w/Conditions	
PERMIT IS	SSUED	Maj 🗌 Minor 🗌 MM	[	Denied		Denied	I	
JUIE 1 5	22.50 22.50	Date: 2~ 7/15/2	8	Date:		Date: 7/15	108 2	
CITY OF PO	PTLAND							

#### CERTIFICATION

I hereby certify that I am the owner of record of the named property, or that the proposed work is authorized by the owner of record and that I have been authorized by the owner to make this application as his authorized agent and I agree to conform to all applicable laws of this jurisdiction. In addition, if a permit for work described in the application is issued, I certify that the code official's authorized representative shall have the authority to enter all areas covered by such permit at any reasonable hour to enforce the provision of the code(s) applicable to such permit.

SIGNATURE OF APPLICANT	ADDRESS	DATE	PHONE
RESPONSIBLE PERSON IN CHARGE OF WORK, TITLE		DATE	PHONE

## BUILDING PERMIT INSPECTION PROCEDURES Please call(874-8703 or 874-8693 (ONLY ) to schedule your inspections as agreed upon Permits expire in 6 months, if the project is not started or ceases for 6 months.

The Owner or their designee is required to notify the inspections office for the following inspections and provide adequate notice. Notice must be called in 48-72 hours in advance in order to schedule an inspection:

By initializing at each inspection time, you are agreeing that you understand the inspection procedure and additional fees from a "Stop Work Order" and "Stop Work Order Release" will be incurred if the procedure is not followed as stated below.

A Pre-construction Meeting will take place upon receipt of your building permit.

X Footing/Building Location Inspection: Prior to pouring concrete or setting precast piers

X Final inspection of barriers or alarm systems

Certificate of Occupancy is not required for certain projects. Your inspector can advise you if your project requires a Certificate of Occupancy. All projects DO require a final inspection.

If any of the inspections do not occur, the project cannot go on to the next phase, **REGARDLESS OF THE NOTICE OR CIRCUMSTANCES.** 

**CERIFICATE OF OCCUPANICES MUST BE ISSUED AND PAID FOR, BEFORE** THE SPACE MAX BE OCCUPIED.

Applicant/D ure of

ignature of Inspections Official

<u>11408</u> Date 7./6-7.Q

Date

•	laine - Building or Use Permi 04101 Tel: (207) 874-8703, Fax:		Permit No: 08-0853	<b>Date Applied For:</b> 07/11/2008	CBL: 382A A009001
Location of Construction:	Owner Name:	(	Owner Address:		Phone:
390 SUMMIT ST	RAWCLIFFE JERRY	RAWCLIFFE JERRY K & SUSAN		390 SUMMIT ST	
Business Name:	Contractor Name:		Contractor Address:	Phone	
	property owner				
Lessee/Buyer's Name	Phone:	T	Permit Type:		_L
			Swimming Pools		
roposed Use:		Proposed	Project Description		
			x 24' Diameter Pool		
<b>Dept:</b> Zoning <b>Note:</b>	Status: Approved with Condition	ns Reviewer:	Tom Markley	Approval D	ate: 07/15/2008 Ok to Issue: 🗹
	approved on the basis of plans subm	itted. Any deviat	ions shall require a	a separate approval b	
1) This permit is being	approved on the basis of plans subm Status: Approved with Condition		ions shall require a Tom Markley	a separate approval b Approval D	efore starting that
<ol> <li>This permit is being work.</li> </ol>	· · ·				efore starting that
<ol> <li>This permit is being work.</li> <li>Dept: Building Note:</li> <li>Separate permits are</li> </ol>	· · ·	ns <b>Reviewer:</b> g, or HVAC system	Tom Markley ms.		efore starting that ate: 07/15/2008

#### **Comments:**

7/15/2008-tm: need more info on deck area. Called owner and left a voicemail.



# Pool Installation/Construction Checklist

All of the following information is required and must be submitted. Checking off each item as you prepare your application package will ensure your package is complete and will help to expedite the permitting process.

- A plot plan showing the shape and dimension of the lot, footprint of the pool and its distance from the actual property lines, and the principal structure. Include any decks or accessory structures
- $\square$  A complete set of plans that include structural details, size and dimensions and a cross section showing the slope and depth ratios, or for above ground pool, design specifications. Often this information can be obtained from the manufacturer.
- A complete set of construction details for any accessory structures or decks including: pier or foundation layout, framing, fastenings, guards/handrails, baluster spacing and stair dimensions
- Details of required barrier protection including the design of fencing, gates, latches, ladders, or audible alarms (if applicable). Please show where they will be located and how they are constructed. This information can often be obtained from the manufacturer
- D Proof of ownership is required if it is inconsistent with the assessors records

### All pool installations must be conducted in compliance with the IRC 2003 Building Code Appendix G

Separate permits are required for HVAC, and electrical installations.

Permit Fee: \$30.00 for the first \$1000.00 construction cost, \$9.00 per additional \$1000.00 cost

This is not a Permit; you may not commence any work until the Permit is issued.



## Pool Installation/Construction Permit Application

	l estate or personal property taxes or user nts must be made before permits of any k				
Location/Address of Construction: 390					
Total Square Footage of Proposed Structure Unit 1999 (1) 7999 (1997)	Square Footage of Lot 40527				
Tax Assessor's Chart, Block & Lot Chart# Block# Lot# ろてるf: 約0つていり)	Owner: Kawe in the set	Telephone:           2017-818         65501			
Lessee/Buyer's Name (If Applicable)	Applicant name, address & telephone: Rawcholfe Normer (C. 1988)	Cost Of Work: \$_700°°			
Dimensions of pool: <u>52"high × 24 Dianche</u> above or below ground: <u>Above gyound</u>					
Dimensions of decking and/or any platforms, sheds, or other structures: 52 5- 57 of deck space 20'of Barrier fearce					
Contractor's name, address & telephone:					
Who should we contact when the permit is ready: $\underbrace{Jerry RAWCLIFFUS}_{Phone: \underline{\partial U7} \cdot \underline{C78} \cdot \underline{G854}}_{Phone: \underline{\partial U7} \cdot \underline{C78} \cdot \underline{G854}}$					
		JUL 1 1 2058			


Please submit all of the information outlined in the pool application checklist. Failure to do so could result in the automatic denial of your permit.

In order to be sure the City fully understands the full scope of the project, the Planning and Development Department may request additional information prior to the issuance of a permit. For further information visit us on-line at <u>www.portlandmaine.gov</u>, stop by the Building Inspections office, room 315 City Hall or call 874-8703.

I hereby certify that I am the Owner of record of the named property, or that the owner of record authorizes the proposed work and that I have been authorized by the owner to make this application as his/her authorized agent. I agree to conform to all applicable laws of this jurisdiction. In addition, if a permit for work described in this application is issued, I certify that the Code Official's authorized representative shall have the authority to enter all areas covered by this permit at any reasonable hour to enforce the provisions of the codes applicable to this permit.

Date: Signature of applicant: 18

This is not a permit; you may not commence ANY work until the permit is issued.



http://megisims.state.me.us/website/orthomap/MapFrame.htm

# legend

The Legend with its designer-inspired wall patterns on the outside and wear resistant coating on the inside, offers beauty and extreme durability. That, coupled with many exclusive features built into the Legend pool place it far above any competitive pool. Stainless steel and aluminum hardware offer long lasting beauty and resistance to weathering. And, the super strong extruded heavy duty aluminum uprights with 7" slip resistant coping provide the best support available. The Legend includes a 40 year warranty.

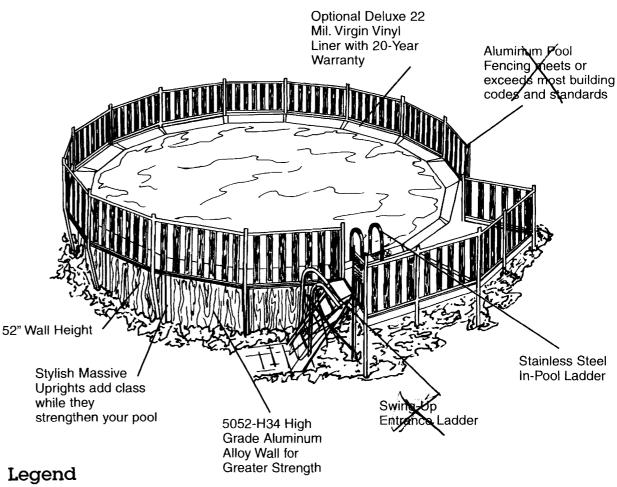
Choose the optional liner that's right for you: 🕅 Deluxe 22 Mil. Virgin Vinyl Liner with 20 year warranty.

Standard 20 Mil. Liner with 15 year warranty.

Check the Legend options for your pool:

- Extruded Aluminum Fencer. Solid chevron fence...meets or exceeds most building codes and standards including NSPI, SBCC, BOCA and UBC.
- Promenade Walk...Large 15" slip resistant extruded aluminum walkway available on a limited number of sizes
- Sun Deck. Welded and carpeted at the factory.
- Sun Deck Entrance Ladder...Made of prepainted extruded atuminum. Swings up and latches for security.
- Deluxe Stainless Steel Pool Ladder...In-pool ladder with cast aluminum anchor flanges.





#### Legend

#### **POOL SPECIFICATIONS:**

SIZE*	SQ. FT.	NORMAL USE GALLONS	MAXIMUM GALLONS	Specifications
15'	177	5,076	5,738	Subject to Change Without Notice
18	254	7,284	8,232	WITTOUT MOTICE
21	346	9,922	11,214	MADE IN
24'	452	12,959	14,650	
27' 30' **	573	16,428	18,559	
30 **	707	20,300	22,900	

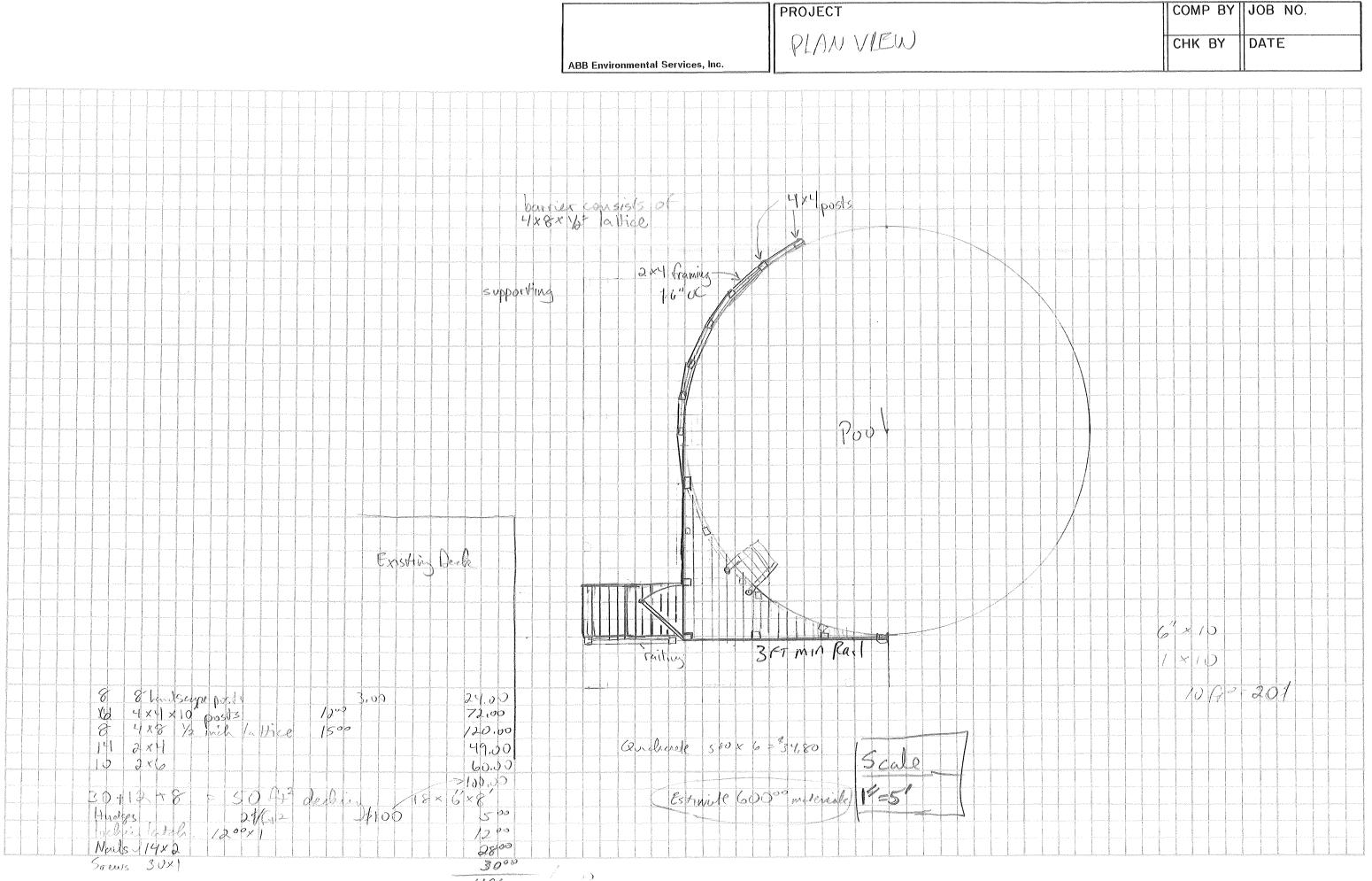


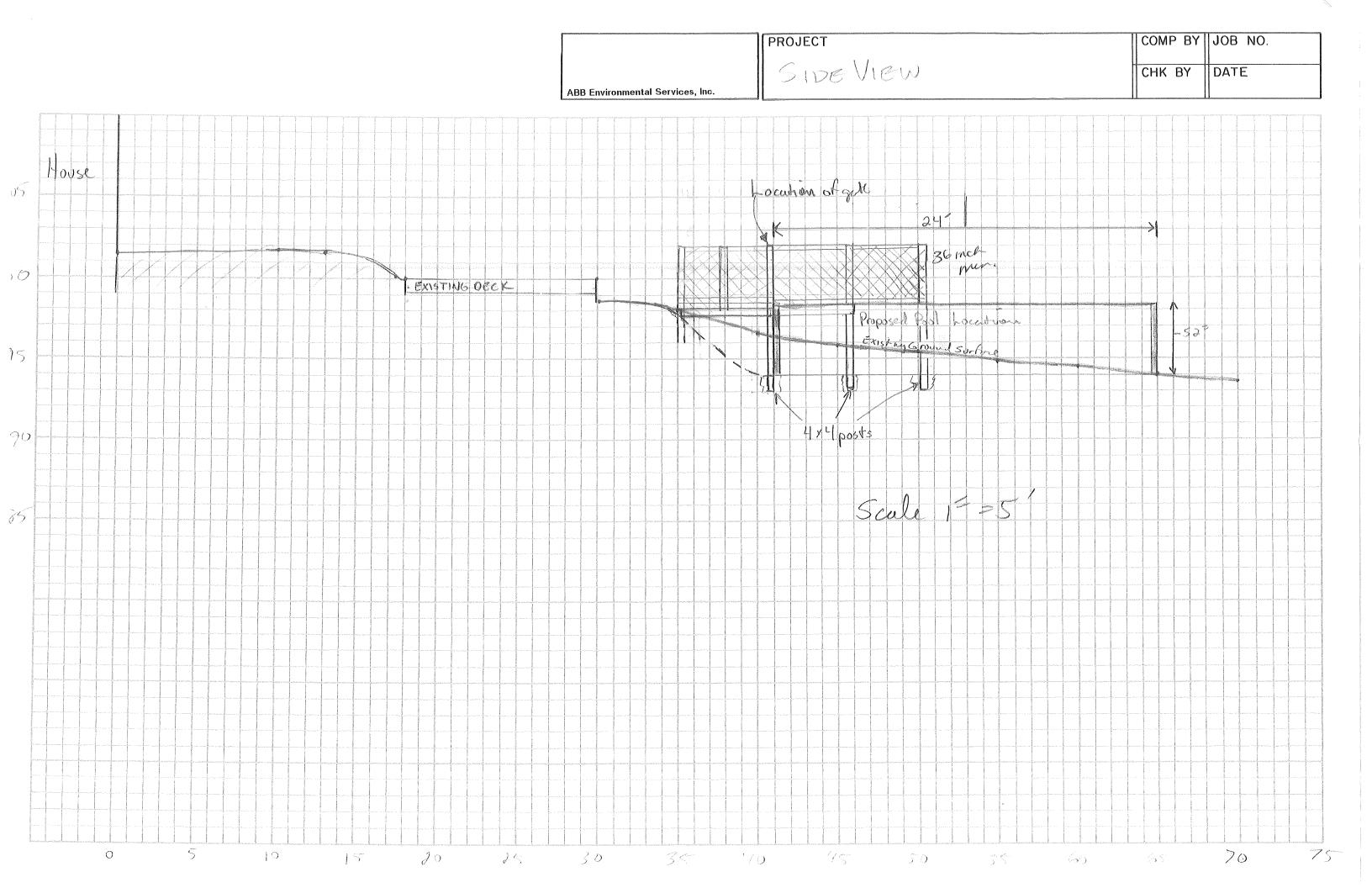
ALL ABOVE GROUND POOLS ARE NON-DIVING POOLS

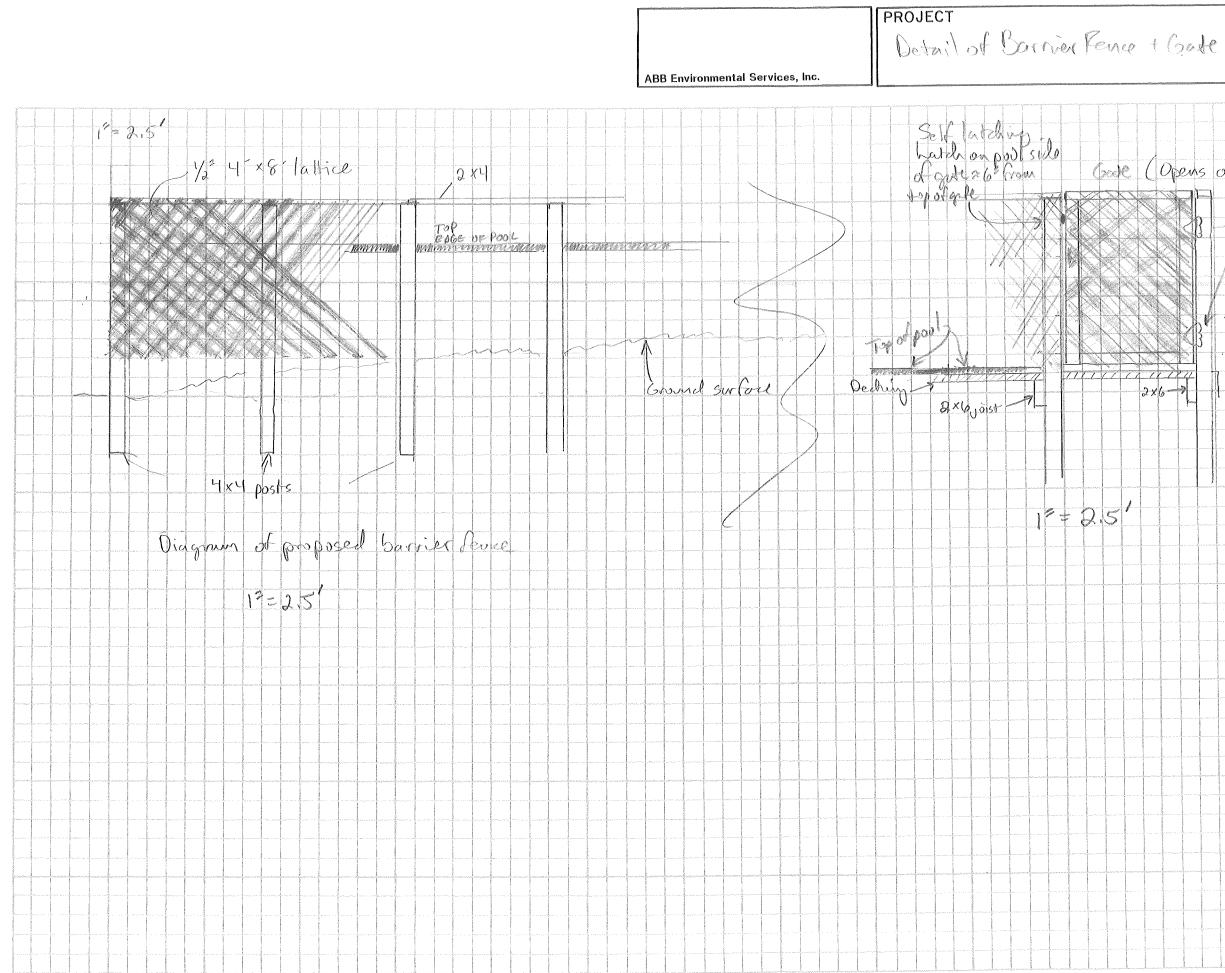
\*Overall Water Dimensions \*\*See dealer for color selection



T1893-79-G







COMP BY JOB NO. CHK BY DATE Gode (Opens out-wards Spring bundages Diagnum of proposed gove