

© 2017 RYAN SENATORI ARCHITECTURE

E BREWING COMP.
5 INDUSTRIAL WAY
PORTLAND MAINE

RYAN SENATORE
ARCHITECTURE
565 CONGRESS STREET
PORTLAND, MAINE 04101

CONSULTANTS:

207-650-6414 senatorearchitecture.com

REVISIONS:

- REVISED - 01/10/18

- REVISED - 01/12/18

 $\frac{1}{3}$  - REVISED - 01/17/18  $\frac{1}{4}$  - REVISED - 02/09/18  $\frac{1}{5}$  - REVISED - 03/9/18

6 - REVISED - 04/9/18

DATE: MARCH 6,2018

PROJECT No. 1772

DRAWN BY: JPF

CHECKED BY: RJS


SCALE: AS NOTED

SHEET TITLE:

FIRST FLOOR

FIRST FLOOR
PLAN

A1-0



© 2017 RYAN SENATORE ARCHITECTURE

AND MAINE

PORTL/

INDUSTRIAL

3.) SEAL EXTERIOR DOORS TO ROUGH OPENING WITH LOW EXPANDING FOAM

1.) ALL EXTERIOR GLAZING TO BE LOW-E ARGON FILLED INSULATED GLAZING UNITS

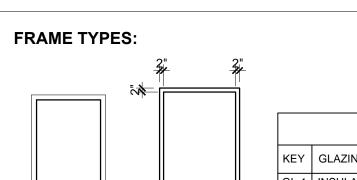
INSULATION - SEE DETAILS

DOOR NOTES:

4.) ALL DOOR HARDWARE TO BE 'LEVER' TYPE

5.) ALL EXTERIOR DOORS TO BE WEATHERSTRIPPED

2.) FRAME ALL OPENINGS WITH ELEVATIONS



GL-1 INSULATED CLEAR TEMPERED GLAZING

GL-4 CLEAR INSULATED TEMPERED GLASS GL-5 FIRE RATED GLAZING

**GLAZING SCHEDULE** KEY GLAZING TYPE GL-2 FIRE RATED INSULATED GLAZING GL-3 CLEAR TEMPERED GLASS 2 STEEL WOOD CASED

GL-3		3		
A - STOREFRONT DOOR	В		C	
DOOR TYPES  1/4" = 1'-0"				

	DOOR SCHEDULE																	
	DOOR							FRAME						GENERAL				
				SIZE							DETAILS					တ္	HARDWARE KEY         MATERIALS KEY         FINISH KEY           //LS - MORTISE LOCK SET         AL - ALUMINUM         PTD - PAINTED	
	ON MOOO	TYPE TYPE	HLUIM	HEIGHT	THICKNESS	MATERIAL	FINISH	INSULATED	TYPE	MATERIAL	THRESHOLD	HEAD	JAMB	SILL	CLOSER	FIRE RATING (MINUTES)	F.O.B. ACCESS	LS - LOCK SET STL - STEEL ANO - ANODIZED ALUMINUM PR - PRIVACY SET MTL - METAL STN - STAINED PS - PASSAGE SET WD - WOOD LP - LEVER PULL PH - PEEPHOLE LENSE REMARKS
LANDLORD PROVIDED DOOR (VIF)	10	0.1	3'-	$\overline{}$	1-3/4"		ANO	Y	2	AL	AL	-	-	-	Υ	-	-	PANIC AND LATCHING HARDWARE
		0.2 E	3'-	-0" 7'-0"	1-3/4"	STL	PTD	Υ	1	STL	-	-	-	-	-	-	-	-
	3 10	0.3	6'-	-0" 7'-0"	1-3/4"	STL	PTD	Y	2	STL	AL	-	-	-	Υ	60	-	PANIC AND LATCHING HARDWARE
LANDLORD PROVIDED DOOR (VIF)	10	7.1 E	3'-	-0" 7'-0"	1-3/4"	STL	PTD	Y	1	STL	-	-	-	-	Υ	-	-	1 HR FIRE RATED DOOR WITH PANIC AND LATCHING HARDWARE
	11	3.1 E	3'-	-0" 7'-0"	1-3/4"	WD	PTD	Υ	2	STL	ı	-	-	-	Υ	-	-	RELOCATED DOOR WITH SPRING HINGES AND LEVER LOCKING HARDWARE
	)	$\neg$																



CONSULTANTS:

1 - REVISED - 01/10/18  $\frac{1}{2}$  - REVISED - 03/09/18  $\frac{1}{3}$  - REVISED - 04/09/18

REVISIONS:

MARCH 6,2018 PROJECT No. DRAWN BY: CHECKED BY:

SCALE: AS NOTED SHEET TITLE:

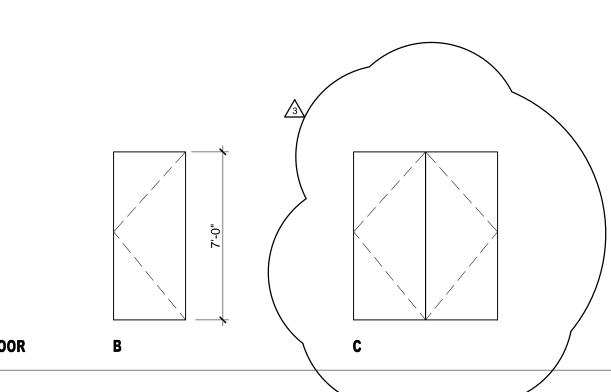
DOOR SCHEDULE

A7-0




Reviewed for Code Compliance Permitting and Inspections Department Approved with Conditions

05/02/2018







© 2017 RYAN SENATORE ARCHITECTURE

35 INDUSTRIAL WAY
PORTLAND MAINE

RYAN SENATORE
ARCHITECTURE
565 CONGRESS STREET
PORTLAND, MAINE 04101
207-650-6414
senatorearchitecture.com

CONSULTANTS:

REVISIONS:

2 - REVISED - 02/05/18

3 - REVISED - 03/09/18

DATE: MARCH 6,2018

PROJECT No. 1772

DRAWN BY: JPF

CHECKED BY: RJS

SCALE: AS NOTED
SHEET TITLE:

SHEET TITLE:
CODE REVIEW
PLAN

G1-0

