

HARDWARE SETS-

EGRESS 1- SOLID CORE INTERIOR WD. DOOR, TRIPLE HINGE, KD FRAME, EXISTING CRASH BAR ON EGRESS SIDE, EXISTING PULL FROM STAIR SIDE, EQUIPPED WITH NEW 15 SECOND DELAY & CLOSER

EGRESS 2- EXT. MTL. DOOR, TRIPLE HINGE, EXST.
MTL. FRAME, EXISTING CRASH BAR ON EGRESS SIDE,
EXISTING PULL FROM OTHER SIDE, EQUIPPED WITH
EXISTING 15 SECOND DELAY & CLOSER

UTILITY- SOLID CORE 1 HR. INTERIOR MD. DOOR, TRIPLE HINGE, KD FRAME, LEVER HANDSET TO REMAIN, CLOSER, LOCKABLE OUTSIDE, ALWAYS UNLOCKED INSIDE.

OFFICE- SOLID CORE INTERIOR WD. DOOR, TRIPLE HINGE, KD FRAME, LEVER HANDSET TO REMAIN, LOCKABLE TO OUTSIDE, ALWAYS UNLOCKED INSIDE

BEDROOM- SOLID CORE INTERIOR WD. DOOR, TRIPLE HINGE, KD FRAME, LEVER HANDSET TO REMAIN, ALWAYS UNLOCKED.

PASSAGE- SOLID CORE INTERIOR WD. DOOR, TRIPLE HINGE, KD FRAME, LEVER HANDSET TO REMAIN, CLOSER, ALWAYS UNLOCKED.

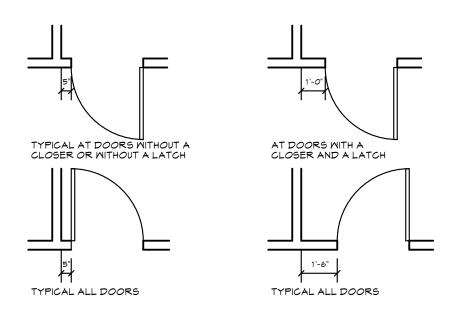
PRIVACY- SOLID CORE INTERIOR MD. DOOR, TRIPLE HINGE, KD FRAME, LEVER HANDSET TO REMAIN, LOCKABLE TO OUTSIDE, CLOSER, ALMAYS UNLOCKED INSIDE. STAFF PROVIDED MITH KEY

DOOR GEN. NOTES

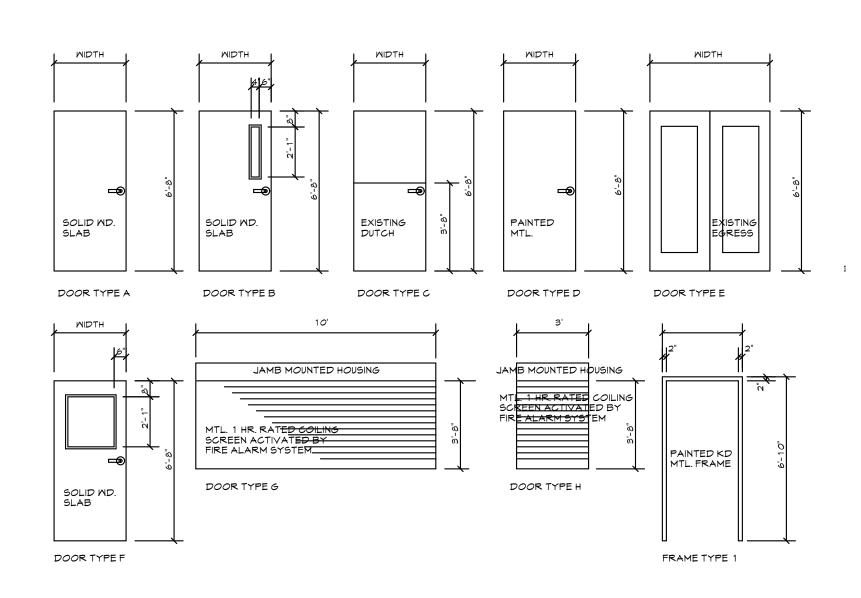
1. DOORS NOTED AS EXISTING WILL REMAIN IN EXISTING FRAMES.

2. DOORS NOTED AS "NEW" MAY BE REPURPOSED DOORS SALVAGED DURING DEMOLITION.

3. DOOR HARDWARE WILL BE REPLACED & RE-KEYED AT GROUND FLOOR



TYP. DOOR CLEARANCES



DOOR AND FRAME TYPES

DOOR SCHEDULE

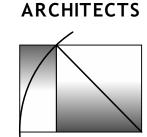
NO.	ROOM	NEM/EXISTING	M	SIZE	THK	MATL	FUNCTION	MANUFACTURER NO.	DOOR TYPE	NOTES
101	ENTRY	Existing	6'	6'-8"		MTL.	EGRESS	EXISTING TO REMAIN	E	
102	<u>L</u>	Existing	3'	6'-8"	O'-1 ^{3/4} "	MD.	UTILITY	EXISTING TO REMAIN	A	1 HR. RATED
102	ENTRY	Existing	6'	6'-8"		MTL.	EGRESS	EXISTING TO REMAIN	E	EXISTING 15 SECOND DELAY TO REMAIN
103	ELEVATOR RM	Existing	3'	6'-8"	O'-1 ^{3/4} "	MD.	UTILITY	EXISTING TO REMAIN	A	1 HR. RATED
104 105A	1	Existing Existing	3' 3'	6'-8" 6'-8"	O'-1 ^{3/4} " O'-1 ^{3/4} "	MD.	OFFICE	EXISTING TO REMAIN EXISTING TO REMAIN	A	1 HR. RATED
105A	+	New	3 [']	6'-8"		ND.	OFFICE	EXISTING TO REMAIN	A	
106		Existing	3'	6'-8"	O'-1 ^{3/4} "	MD.	BEDROOM	EXISTING TO REMAIN	A	
107		Existing	3'	6'-8"		MD.	BEDROOM	EXISTING TO REMAIN	А	
108		Existing	3'	6'-8"	O'-1 ^{3/4} "	MD.	BEDROOM	EXISTING TO REMAIN	А	
109		Existing	3'	6'-8"		MD.	BEDROOM	EXISTING TO REMAIN	A	
110	STOR.	Existing Existina	3' 3'	6'-8" 6'-8"	O'-1 ^{3/4} " O'-1 ^{3/4} "	MD.	BEDROOM	EXISTING TO REMAIN EXISTING TO REMAIN	A	1 HR. RATED
111 112A		Existing	න න'	6'-8"	0'-1 ^{3/4} "	MD.	EGRESS	EXISTING TO REMAIN	A	1 HR. RATED
112B		Existing	3'	6'-8"		MD.	EGRESS	EXISTING TO REMAIN	D	
1120		Existing	3'	6'-8"	O'- 1 ^{3/4} "	MD.	EGRESS	EXISTING TO REMAIN	А	EXISTING 15 SECOND DELAY TO REMAIN
112D	ENTRY STAIR	Existing	3'	6'-8"		MD.	UTILITY	EXISTING TO REMAIN	A	BASEMENT ACCESS ONLY
113B	6700 m mm	New	ъ.	6'-8"	O'-1 ^{3/4} "	MD.	PASSAGE	MATCH EXISTING	F	
114	STOR./LAUND. MEN	New	න' 	6'-8" 6'-8"		MD.	UTILITY	MATCH EXISTING MATCH EXISTING	A	1 HR. RATED
115	MEN	New New	3' 3'	6'-8" 6'-8"		MD.	PRIVACY	MATCH EXISTING MATCH EXISTING	A	
117	MEN	New	3'		O'-1 ^{3/4} "		PRIVACY	MATCH EXISTING	A	
118	MOMEN	New	3'	6'-8"		MD.	PRIVACY	MATCH EXISTING	A	
119	MEN	New	3'	6'-8"		MD.	PRIVACY	MATCH EXISTING	A	
120	NURSE/ MED. OFFICE	New	3'	6'-8"	O'-1 ^{3/4} "	MD.	OFFICE	MATCH EXISTING	A	
121	HOUSE STOR.	New	3'	6'-8"	O'-1 ^{3/4} " O'-1 ^{3/4} "	MD.	UTILITY	MATCH EXISTING	A	1 HR. RATED
122	CORRIDOR	New New	3' 3'	6'-8" 6'-8"		MD.	PRIVACY PASSAGE	MATCH EXISTING MATCH EXISTING	A	ELECTRIC HOLD OPEN
124B		Existing	3'	6'-8"	0'-1 ^{3/4} "	ND.	OFFICE	EXISTING TO REMAIN	6	RE-USE DUTCH DOOR IF POSSIBLE
125		Existing	3'	6'-8"		MD.	BEDROOM	EXISTING TO REMAIN	A	
126		New	3'	6'-8"	O'-1 ^{3/4} "	MD.	OFFICE	MATCH EXISTING	A	
127		Existing	3'	6'-8"		MD.	BEDROOM	EXISTING TO REMAIN	A	
128	KITCHEN STORAGE	New	3'	6'-8"		MD.	UTILITY	MATCH EXISTING	A	1 HR. RATED
129A 129B	KITCHEN	New New	3' 3'	6'-8" 6'-8"	O'-1 ^{3/4} " O'-1 ^{3/4} "	MD.	OFFICE EXIT	MATCH EXISTING MATCH EXISTING	B	
1296	DINING	New	10'	4'	O'- 1 1/2"			MATCH EXISTING	G	
129D	DINING	New	3'	4'	O'- 1 1/2"				Н	
13 <i>0</i> A		New	3'	6'-8"	O'-1 ^{3/4} "	MD.	OFFICE	MATCH EXISTING	F	
13 <i>0</i> B	DINING	Existing	3'	6'-8"		MD.	EXIT	EXISTING TO REMAIN	D	EXIST. EXT. DOOR
131	CORRIDOR	New	ъ.	6'-8"		MD.	PASSAGE	MATCH EXISTING	A	ELECTRIC HOLD OPEN
132		New	න' න'	6'-8" 6'-8"		MD.	OFFICE OFFICE	MATCH EXISTING MATCH EXISTING	A	
133		New New	3 [']	6'-8"		MD.	BEDROOM	MATCH EXISTING MATCH EXISTING	A	
135	 	Existing	3'	6'-8"		MD.	BEDROOM	EXISTING TO REMAIN	A	
136		Existing	3'	6'-8"		MD.	BEDROOM	EXISTING TO REMAIN	A	
137		Existing	3'	6'-8"		MD.	BEDROOM	EXISTING TO REMAIN	A	
138	OFFICE 1	New	3'		O'-1 ^{3/4} "		UTILITY	MATCH EXISTING	А	1 HR. RATED
140A	Fanca at its	Existing	3'	6'-8"	O'-1 ^{3/4} "	MD.	EGRESS	EXISTING TO REMAIN	A	EXISTING 15 SECOND DELAY TO REMAIN
140B 201	EGRESS STAIR EXIST. EGRESS STAIR	Existing Existing	3' 3'	6'-8" 6'-8"	O'-1 ^{3/4} " O'-1 ^{3/4} "	MD.	EGRESS EXIST. TO REM.	EXISTING TO REMAIN EXISTING TO REMAIN	A	
202	CORRIDOR	Existing	<u>5</u> 3'	6'-8"		ND.	EXIST. TO REM.	EXISTING TO REMAIN	A	
203	MEN	Existing	3'	6'-8"	O'-1 ^{3/4} "	ND.	EXIST. TO REM.	EXISTING TO REMAIN	A	
204	MOMEN	Existing	3'	6'-8"	O'- 1 ^{3/4} "	MD.	EXIST. TO REM.	EXISTING TO REMAIN	А	
205	OFFICE	Existing	3'	6'-8"	O'-1 ^{3/4} "	MD.	EXIST. TO REM.	EXISTING TO REMAIN	А	
206	OFFICE	Existing	ъ.	6'-8"		MD.	EXIST. TO REM.	EXISTING TO REMAIN	A	
207	OFFICE OFFICE	Existing	3' 3'	6'-8" 6'-8"	O'-1 ^{3/4} " O'-1 ^{3/4} "	MD.	EXIST. TO REM.	EXISTING TO REMAIN EXISTING TO REMAIN	A	
208	OFFICE	Existing Existing	3 [']	6'-8"	0'-1 ^{3/4} "	MD.	EXIST. TO REM.	EXISTING TO REMAIN EXISTING TO REMAIN	A	
210	OFFICE	Existing	3'	6'-8"		ND.	EXIST. TO REM.	EXISTING TO REMAIN	A	
211A	CORRIDOR	Existing	3'	6'-8"	O'-1 ^{3/4} "	MD.	EXIST. TO REM.	EXISTING TO REMAIN	A	
211D	CORRIDOR	Existing	6'	6'-8"		MD.	EXIST. TO REM.	EXISTING TO REMAIN	A	
212	BATH	Existing	ъ.	6'-8"	O'-1 ^{3/4} "	MD.	EXIST. TO REM.	EXISTING TO REMAIN	A	
213	EXIST. EGRESS STAIR STORAGE	Existing	3' 3'	6'-8" 6'-8"	O'-1 ^{3/4} " O'-1 ^{3/4} "	MD.	EXIST. TO REM.	EXISTING TO REMAIN EXISTING TO REMAIN	A	
214 216	TOILET	Existing Existing	3 [']	6'-8"		MD.	EXIST. TO REM.	EXISTING TO REMAIN	A	
217	CLO.	Existing	3'	6'-8"	O'-1 ^{3/4} "	MD.	EXIST. TO REM.	EXISTING TO REMAIN	A	
218A	STOR.	Existing	3'	6'-8"	O'- 1 ^{3/4} "	MD.	EXIST. TO REM.	EXISTING TO REMAIN	A	
218B	STOR.	Existing	3'	6'-8"	O'- 1 ^{3/4} "	MD.	EXIST. TO REM.	EXISTING TO REMAIN	A	1 HR. RATED
219	STOR.	Existing	3'	6'-8"		MD.	EXIST. TO REM.	EXISTING TO REMAIN	Α .	1 HR. RATED
220	STOR	Existing	ສ _່	6'-8"		MD.	EXIST. TO REM.	EXISTING TO REMAIN	A	1 HR RATED
221 221B	STOR. CORRIDOR	Existing New	3' 3'	6'-8" 6'-8"	0'-1 ^{3/4} " 0'-1 ^{3/4} "	MD.	EXIST. TO REM. EXIST. TO REM.	EXISTING TO REMAIN EXISTING TO REMAIN	A	1 HR. RATED
2216	CORRIDOR	New	3'	6'-8"		MD.	EXIST. TO REM.	EXISTING TO REMAIN	A	
222A	MEETING ROOM	Existing	3'	6'-8"		MD.	EXIST. TO REM.	EXISTING TO REMAIN	A	
222B	MEETING ROOM	Existing	3'	6'-8"	O'-1 ^{3/4} "		EXIST. TO REM.	EXISTING TO REMAIN	A	
223A	STOR.	Existing	3'	6'-8"		MD.	EXIST. TO REM.	EXISTING TO REMAIN	А	
223B	STOR.	Existing	3'	6'-8"	O'-1 ^{3/4} "	MD.	EXIST. TO REM.	EXISTING TO REMAIN	A	
224	OFFICE	Existing	ສ _່	6'-8"		MD.	EXIST. TO REM.	EXISTING TO REMAIN	A	
225	BATH OFFICE	Existing Existina	3' 3'	6'-8" 6'-8"		MD.	EXIST. TO REM.	EXISTING TO REMAIN EXISTING TO REMAIN	A	
227	OFFICE	Existing	න න'	6'-8"	0'-1 ^{3/4} "	MD.	EXIST. TO REM.	EXISTING TO REMAIN	A	
228	OFFICE	Existing	3'	6'-8"		MD.	EXIST. TO REM.	EXISTING TO REMAIN	A	
229	OFFICE	Existing	3'	6'-8"	O'- 1 ^{3/4} "	MD.	EXIST. TO REM.	EXISTING TO REMAIN	А	
23 <i>0</i>	OFFICE	Existing	3'	6'-8"		MD.	EXIST. TO REM.	EXISTING TO REMAIN	А	
231A	OFFICE	Existing	3'	6'-8"	O'- 1 ^{3/4} "	MD.	EXIST. TO REM.	EXISTING TO REMAIN	A	
	OFFICE	Existing	3'	6'-8"	<i>O</i> '- 1 ^{3/4} "	MD.	EXIST. TO REM.	EXISTING TO REMAIN	A	

RECOVERY

PINETREE R

17 BIS

W HIPPLE CALLENDER



136 PLEASANT AVE.
PORTLAND, ME 04103
P 207.775.2696
F 207.775.3631
www.whipplecallender.com

MARK DATE DESCRIPTION

DATE:

12/19/17

CHECKED BY:

JAD

DRAWN BY:

JOB: 2017-BISHOP SHEET TITLE:

SCHEDULES

A6.1