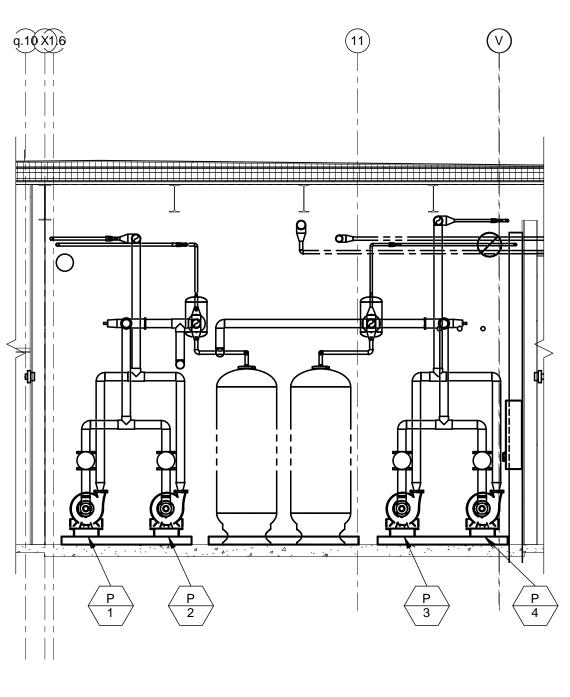
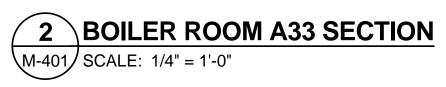


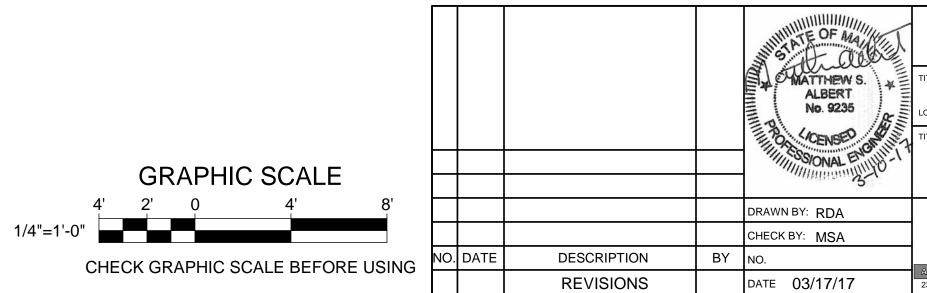
**1** BOILER A33 MECHANICAL PIPING PART PLAN M-401 SCALE: 1/2" = 1'-0"

3/20/2017 8:51:07 PM C:\Revit Local\21602.08\_HALL SCHOOL\_MECHANICAL\_V17\_RACHESON-EXT211.rvt











1 EXHAUST FLUE UP THROUGH ROOF PER MANUFACTURER'S WRITTEN INSTRUCTIONS. 2 COMBUSTION AIR INTAKE UP THROUGH ROOF PER MANUFACTURER'S WRITTEN INSTRUCTIONS.

## DRAWING KEYNOTES

	STATE OF MAINE
	PUBLIC SCHOOL PROJECT
	TITLE PORTLAND PUBLIC SCHOOLS NEW FRED P. HALL ELEMENTARY SCHOOL
	LOCATION 23 ORONO ROAD, PORTLAND, ME
٢	TITLE THIS DWG. BOILER ROOM A33 ENLARGED MECHANICAL PART PLAN AND SECTION
1	ARCHITECTURE ENGINEERING PLANNING
I	231 Main Street, Biddeford, Maine 04005 207.283.0193