



## BULLETIN No. 3

Date: February 5, 2013  
To: Allied Cook  
RE: TSL Building - Showroom and Service Bay Additions  
Portland, Maine  
JHN #: 2008-279.3

This Bulletin covers various additions, deletions, revisions and clarifications to referenced project, and is to be made an integral part of the contract.

### Drawings Issued:

1. Civil: None
2. Architectural: T01, A101, A120, A130, A300, A301, A311, A320, A700 and A710
3. Structural: None
4. Plumbing: None
5. Mechanical: None
6. Electrical: None

### Drawings Revisions:

1. Civil - None

2. Architectural

Item 2.1 Refer to Sheets T01

- Updated issued drawings.
- Indicated drawings omitted from set

Item 2.2 Refer to Sheets A101

- Updated layout and scope per interior designer scope of services
- Indicated refer to Impresa Unlimited for all millwork information

Item 2.3 Refer to Sheets A120

- Revised furniture and millwork schedule to indicate refer to Impresa Unlimited drawings.
- Updated furniture and millwork configuration to match interior design drawings.

Item 2.4 Refer to Sheets A130

- Rework ceiling plan based on new configuration
- Extended existing soffit
- Removed work at existing cashier soffit.

Item 2.5 Refer to Sheets A300, A301, A311, A320

- *Revised sections based on new configuration, walls etc.*

**Item 2.6** Refer to Sheets A700

- *Updated storefront elevations*
- *Updated door schedule*

**Item 2.7** Refer to Sheets A710

- *Removed finish material schedule*
- *Removed finish schedule*
- *Indicated refer to Impresa Unlimited drawings for interior finish information.*

**Item 2.8** Refer to Impresa Unlimited Millwork Drawings

- *Issued Impresa Unlimited millwork drawings for reference only – for bidding purposes.*

**B** Page  
2 of 12

3. **Structural** - None

4. **Plumbing** – None

5. **Mechanical** – None

6. **Electrical** – None

**End of Bulletin No. 3**







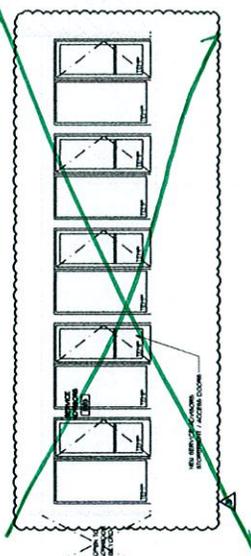




	<b>NUDELL ARCHITECTS</b> 2000 N. Thompson Lane, Portland, ME 04106 TEL: 603-763-1100 FAX: 603-763-1101 WWW: www.nudell.com ARCHITECTS 2000 N. THOMPSON LANE PORTLAND, ME 04106 TEL: 603-763-1100 FAX: 603-763-1101 WWW: www.nudell.com	<b>NOTICE</b> THESE DRAWINGS ARE THE PROPERTY OF NUDELL ARCHITECTS AND ARE TO BE USED ONLY FOR THE PROJECT AND SITE SPECIFICALLY IDENTIFIED HEREON. ANY REUSE OR REPRODUCTION OF THESE DRAWINGS WITHOUT THE WRITTEN CONSENT OF NUDELL ARCHITECTS IS STRICTLY PROHIBITED.	PROJECT 259 <b>EXISTING TSL BUILDING SHOWROOM ADDITION</b> PORTLAND, ME	SHEET 159 <b>BUILDING SECTIONS</b>	PROJECT NO. 2008-279.06 (2008-279.03) DESIGN: [ ] CHECKED: [ ] APPROVED: [ ] ISSUED FOR: [ ] CONTRACT: [ ] DRAWING NO.: [ ] DATE: [ ]	<b>BLUER'S ADVISORS</b> PORTLAND, ME SCALE: 1/4" = 1'-0" <b>A301</b>
--	---	---	---	---------------------------------------	---	---

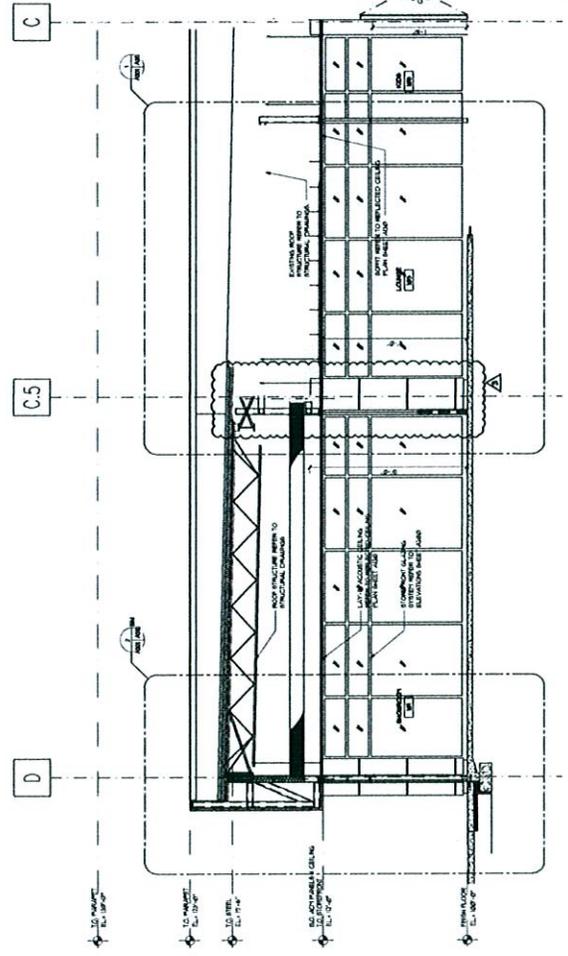
Page 8 of 12  
**B**

PER 11/20/11  
 3/16/13




ALL DIMENSIONS ARE BASED ON FINISHED SURF UNLESS OTHERWISE NOTED.

ALL DIMENSIONS ARE BASED ON FINISHED SURF UNLESS OTHERWISE NOTED. ALL DIMENSIONS ARE BASED ON FINISHED SURF UNLESS OTHERWISE NOTED. ALL DIMENSIONS ARE BASED ON FINISHED SURF UNLESS OTHERWISE NOTED.



**BUILDING SECTION**  
 SCALE 1/4" = 1'-0"







Page 10 of 12  
 [B]

ALL DIMENSIONS ARE BASED ON THE BUILDING PERMITS. CHANGES AS PROVIDED BY THE OWNER SHALL BE SHOWN IN RED. DIMENSIONS TO CENTER UNLESS NOTED OTHERWISE. DIMENSIONS TO FACE UNLESS NOTED OTHERWISE. DIMENSIONS TO CENTER UNLESS NOTED OTHERWISE. DIMENSIONS TO FACE UNLESS NOTED OTHERWISE.

**AN NUDELL ARCHITECTS**  
 1000 N. Thomas Ave. Suite 100  
 Chicago, IL 60610  
 TEL: 312.329.1000  
 FAX: 312.329.1001  
 WWW: www.nudell.com

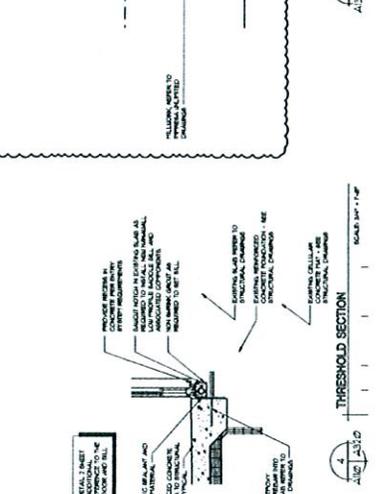
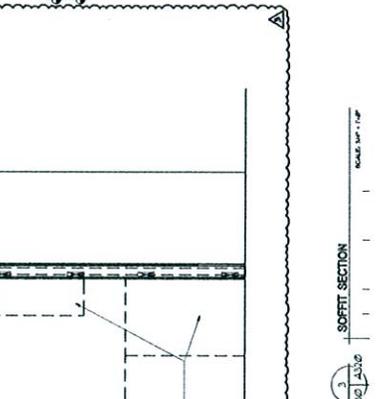
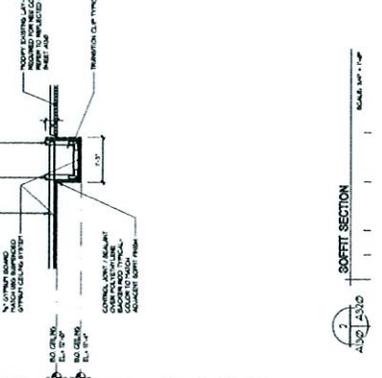


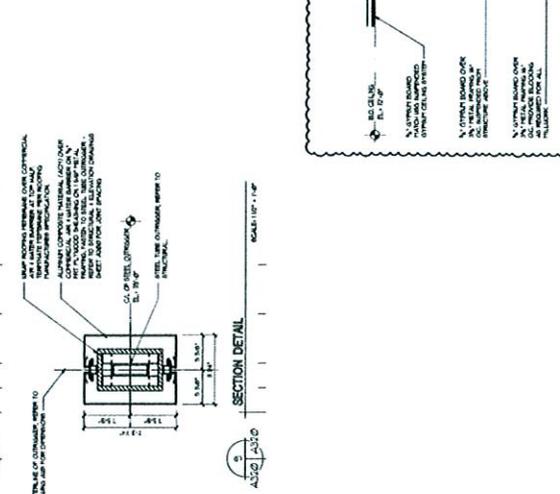
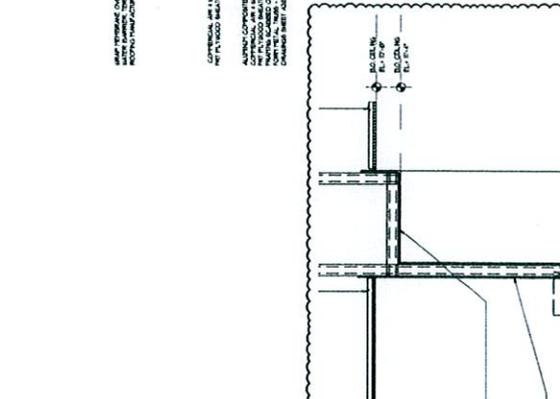
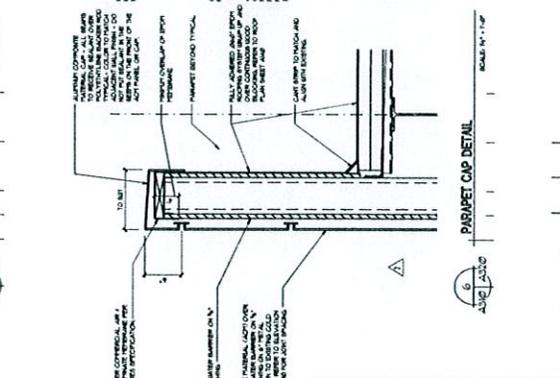

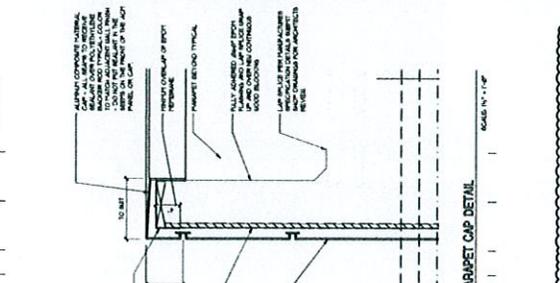
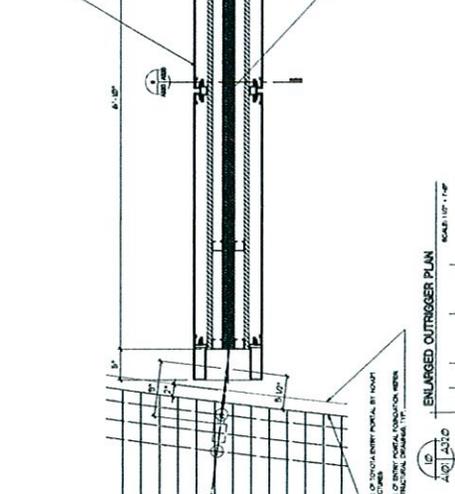
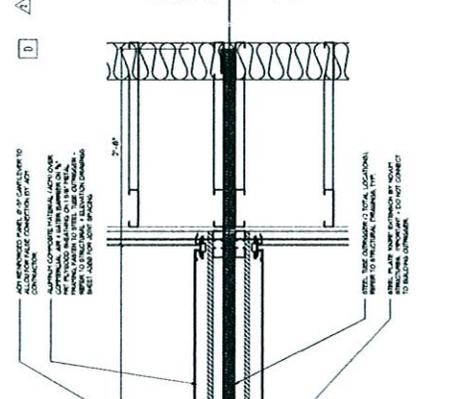
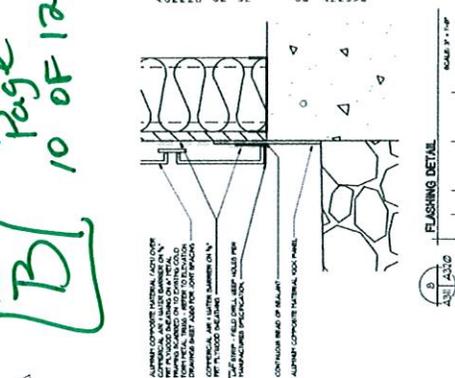


**NOTICE**  
 THE ARCHITECT'S DESIGN IS BASED ON THE INFORMATION PROVIDED BY THE OWNER. THE ARCHITECT IS NOT RESPONSIBLE FOR THE ACCURACY OF THE INFORMATION PROVIDED BY THE OWNER. THE ARCHITECT IS NOT RESPONSIBLE FOR THE ACCURACY OF THE INFORMATION PROVIDED BY THE OWNER.

PROJECT: 1816  
 EXISTING TSL BUILDING SHOWROOM ADDITION  
 PORTLAND, ME

PROJECT: 1816  
 EXISTING TSL BUILDING SHOWROOM ADDITION  
 PORTLAND, ME

PROJECT: 1816  
 EXISTING TSL BUILDING SHOWROOM ADDITION  
 PORTLAND, ME

PROJECT NUMBER: 2008-279.06 (2008-279.03)  
 DRAWN: JMK  
 CHECKED: JMK  
 REVISIONS: JMK  
 DATE: 10/12/08



**NOTICE**  
 THE ARCHITECT'S DESIGN IS BASED ON THE INFORMATION PROVIDED BY THE OWNER. THE ARCHITECT IS NOT RESPONSIBLE FOR THE ACCURACY OF THE INFORMATION PROVIDED BY THE OWNER. THE ARCHITECT IS NOT RESPONSIBLE FOR THE ACCURACY OF THE INFORMATION PROVIDED BY THE OWNER.

**NOTICE**  
 THE INFORMATION CONTAINED HEREIN IS THE PROPERTY OF NUDELL ARCHITECTS. IT IS TO BE USED ONLY FOR THE PROJECT AND SITE SPECIFICALLY IDENTIFIED HEREIN. ANY REUSE OR MODIFICATION OF THIS INFORMATION WITHOUT THE WRITTEN CONSENT OF NUDELL ARCHITECTS IS STRICTLY PROHIBITED.

PROJECT: **EXISTING TSL BUILDING SHOWROOM ADDITION**  
 PROJECT SITE: **SPRINGFIELD, IL**

DOOR SCHEDULE & DETAILS  
 SHEET: **050**

PROJECT NUMBER: **2008-27006 (2008-27003)**  
 CLIENT: **ASAC**  
 ARCHITECT: **AN**  
 DESIGNER: **AN**  
 DRAWN BY: **AN**  
 CHECKED BY: **AN**  
 DATE: **08/11/11**

**DOOR SCHEDULE**

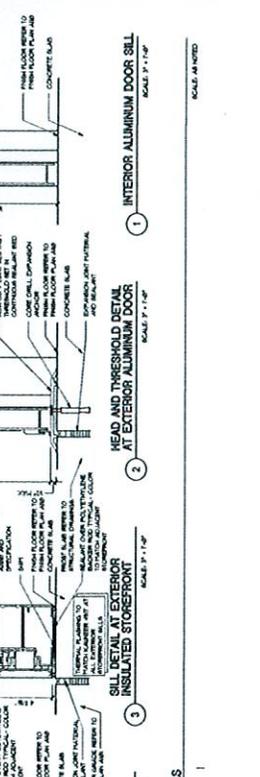
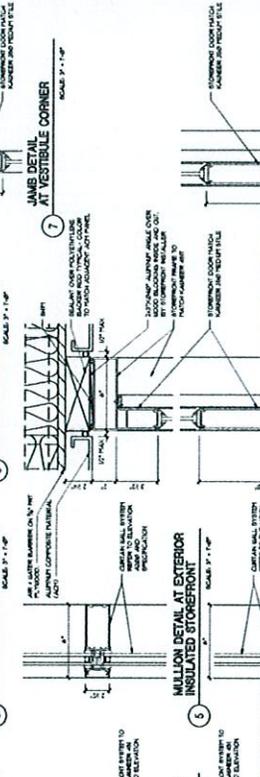
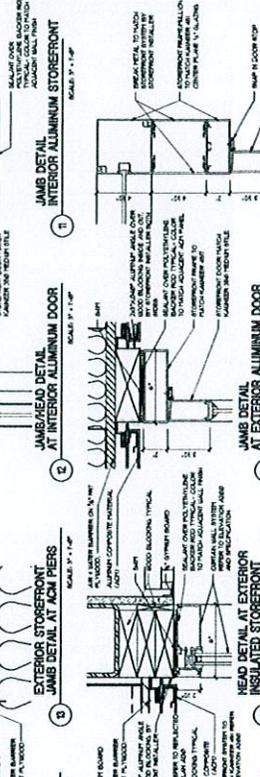
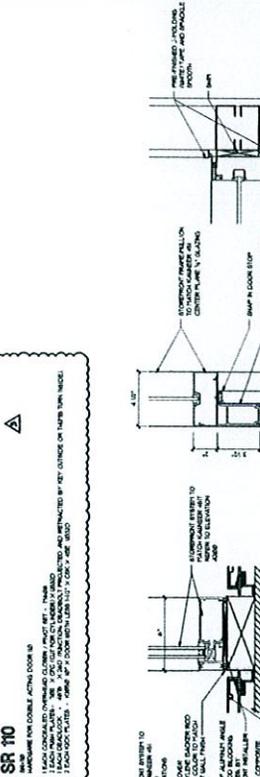
DOOR NUMBER	FROM ROOM	TO ROOM	DOOR SIZE	FUNCTION	ELV.	FINISH	FRAME	TYPE	REMARKS
01	EXTERIOR	SHOWROOM	3'-0" x 7'-0"	ENTRY	1.00	SEE ELEV.	SEE ELEV.	ALUMINUM	SEE ELEV.
02	EXTERIOR	SHOWROOM	3'-0" x 7'-0"	ENTRY	1.00	SEE ELEV.	SEE ELEV.	ALUMINUM	SEE ELEV.
03	EXTERIOR	SHOWROOM	3'-0" x 7'-0"	ENTRY	1.00	SEE ELEV.	SEE ELEV.	ALUMINUM	SEE ELEV.
04	EXTERIOR	SHOWROOM	3'-0" x 7'-0"	ENTRY	1.00	SEE ELEV.	SEE ELEV.	ALUMINUM	SEE ELEV.
05	EXTERIOR	SHOWROOM	3'-0" x 7'-0"	ENTRY	1.00	SEE ELEV.	SEE ELEV.	ALUMINUM	SEE ELEV.
06	EXTERIOR	SHOWROOM	3'-0" x 7'-0"	ENTRY	1.00	SEE ELEV.	SEE ELEV.	ALUMINUM	SEE ELEV.
07	EXTERIOR	SHOWROOM	3'-0" x 7'-0"	ENTRY	1.00	SEE ELEV.	SEE ELEV.	ALUMINUM	SEE ELEV.
08	EXTERIOR	SHOWROOM	3'-0" x 7'-0"	ENTRY	1.00	SEE ELEV.	SEE ELEV.	ALUMINUM	SEE ELEV.
09	EXTERIOR	SHOWROOM	3'-0" x 7'-0"	ENTRY	1.00	SEE ELEV.	SEE ELEV.	ALUMINUM	SEE ELEV.
10	EXTERIOR	SHOWROOM	3'-0" x 7'-0"	ENTRY	1.00	SEE ELEV.	SEE ELEV.	ALUMINUM	SEE ELEV.
11	EXTERIOR	SHOWROOM	3'-0" x 7'-0"	ENTRY	1.00	SEE ELEV.	SEE ELEV.	ALUMINUM	SEE ELEV.
12	EXTERIOR	SHOWROOM	3'-0" x 7'-0"	ENTRY	1.00	SEE ELEV.	SEE ELEV.	ALUMINUM	SEE ELEV.
13	EXTERIOR	SHOWROOM	3'-0" x 7'-0"	ENTRY	1.00	SEE ELEV.	SEE ELEV.	ALUMINUM	SEE ELEV.
14	EXTERIOR	SHOWROOM	3'-0" x 7'-0"	ENTRY	1.00	SEE ELEV.	SEE ELEV.	ALUMINUM	SEE ELEV.
15	EXTERIOR	SHOWROOM	3'-0" x 7'-0"	ENTRY	1.00	SEE ELEV.	SEE ELEV.	ALUMINUM	SEE ELEV.
16	EXTERIOR	SHOWROOM	3'-0" x 7'-0"	ENTRY	1.00	SEE ELEV.	SEE ELEV.	ALUMINUM	SEE ELEV.
17	EXTERIOR	SHOWROOM	3'-0" x 7'-0"	ENTRY	1.00	SEE ELEV.	SEE ELEV.	ALUMINUM	SEE ELEV.
18	EXTERIOR	SHOWROOM	3'-0" x 7'-0"	ENTRY	1.00	SEE ELEV.	SEE ELEV.	ALUMINUM	SEE ELEV.
19	EXTERIOR	SHOWROOM	3'-0" x 7'-0"	ENTRY	1.00	SEE ELEV.	SEE ELEV.	ALUMINUM	SEE ELEV.
20	EXTERIOR	SHOWROOM	3'-0" x 7'-0"	ENTRY	1.00	SEE ELEV.	SEE ELEV.	ALUMINUM	SEE ELEV.

**DOOR SCHEDULE NOTES**

1. ALL EXTERIOR ALUMINUM FINISHES SHALL BE ANODIZED.
2. ALL INTERIOR ALUMINUM FINISHES TO BE PAINTED.
3. LOCKS: COOPER HARDWARE - NOT AISC.
4. REFER TO SPEC. FOR HARDWARE AND IDENTIFICATION ON LIFTING DEVICES.
5. SEE PROJECT SPECIFICATIONS FOR ADDITIONAL INFORMATION.

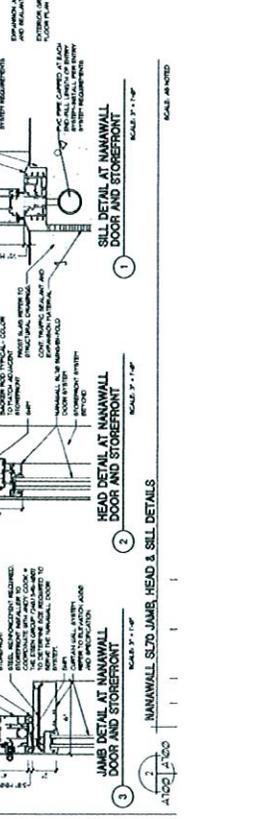
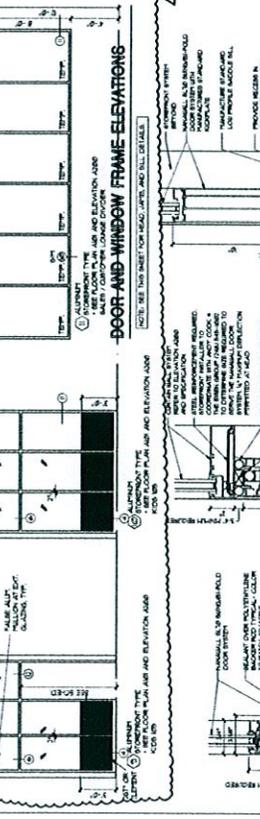
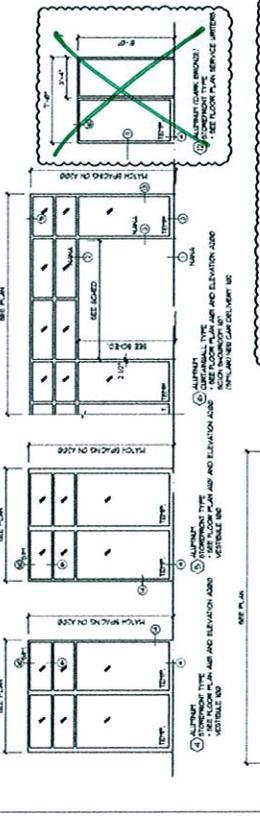
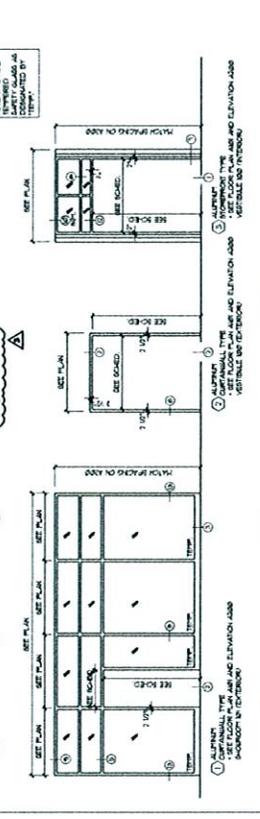
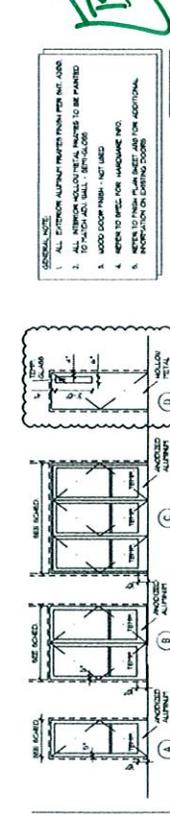
**GENERAL NOTES**

1. MATCH BRACKETS ON ALL ELEVATIONS.
2. MATCH BRACKETS ON ALL ELEVATIONS.
3. MATCH BRACKETS ON ALL ELEVATIONS.
4. MATCH BRACKETS ON ALL ELEVATIONS.
5. MATCH BRACKETS ON ALL ELEVATIONS.
6. MATCH BRACKETS ON ALL ELEVATIONS.
7. MATCH BRACKETS ON ALL ELEVATIONS.
8. MATCH BRACKETS ON ALL ELEVATIONS.
9. MATCH BRACKETS ON ALL ELEVATIONS.
10. MATCH BRACKETS ON ALL ELEVATIONS.
11. MATCH BRACKETS ON ALL ELEVATIONS.
12. MATCH BRACKETS ON ALL ELEVATIONS.
13. MATCH BRACKETS ON ALL ELEVATIONS.
14. MATCH BRACKETS ON ALL ELEVATIONS.
15. MATCH BRACKETS ON ALL ELEVATIONS.
16. MATCH BRACKETS ON ALL ELEVATIONS.
17. MATCH BRACKETS ON ALL ELEVATIONS.
18. MATCH BRACKETS ON ALL ELEVATIONS.
19. MATCH BRACKETS ON ALL ELEVATIONS.
20. MATCH BRACKETS ON ALL ELEVATIONS.



Page 12  
 11/05/12  
 B

SR 110  
 11/05/12  
 PER 3/19/13





**NUJELL ARCHITECTS**  
 2000 M. Thomas Lane, Portland, ME 04108  
 Phone: 603.763.1100 Fax: 603.763.1101  
 www.nujell.com

**NOTICE**  
 THE ARCHITECT'S DESIGN IS BASED ON THE INFORMATION PROVIDED BY THE CLIENT. THE ARCHITECT ASSUMES NO LIABILITY FOR THE ACCURACY OF THE INFORMATION PROVIDED BY THE CLIENT. THE ARCHITECT'S DESIGN IS NOT TO BE USED FOR ANY OTHER PROJECT WITHOUT THE WRITTEN CONSENT OF THE ARCHITECT.

PROJECT: 090  
**EXISTING TSL BUILDING SHOWROOM ADDITION**  
 PORTLAND, ME

SHEET: 090  
**SCHEDULES**

PROJECT NUMBER: 2008-278.06 (2008-278.03)  
 DESIGNER: NUDJELL ARCHITECTS  
 ARCHITECT: NUDJELL ARCHITECTS  
 CLIENT: TSL BUILDING  
 CONTRACTOR: TSL BUILDING  
 DATE: 08/20/08

PROJECT: A710

REFER TO INFRAGA UNLIMITED DRAWINGS FOR FINISH SCHEDULE AND ROOM FINISH LEGEND. TYPICAL

18  
 20150112  
 Page 2  
 B

