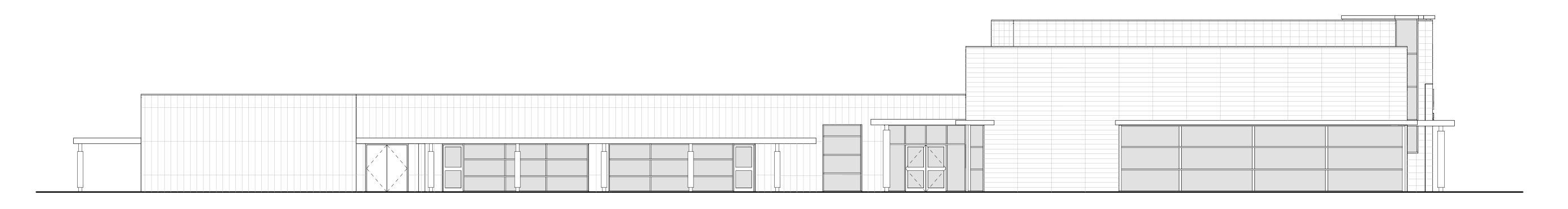


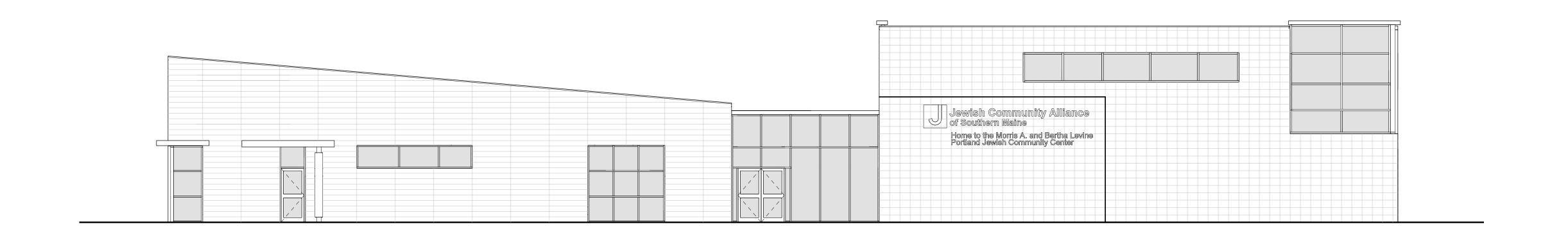
SOUTHWEST ELEVATION

SCALE: 1/8" = 1'-0"



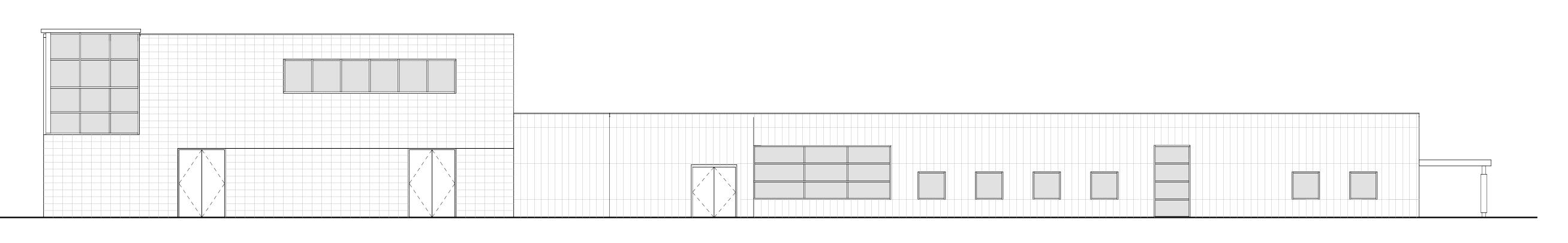
SOUTHEAST ELEVATION

SCALE: 1/8" = 1'-0"



B1 NORTHEAST ELEVATION

SCALE: 1/8" = 1'-0"



NORTHWEST ELEVATION

SCALE: 1/8" = 1'-0"



JEWISH COMMUNITY ALLIANCE OF SOUTHERN MAINE

| PORTLAND, ME | |
|----------------------|------------|
| Harriman Project No. | 15309 |
| Key Plan | Proj North |

Issues and Revisions

Mark Date Description
- 06-24-15 PLANNING BOARD SUBMISSION

PRELIMINARY NOT FOR CONSTRUCTION

| Drawing Scales 1/8" = 1'-0" | |
|-------------------------------------|-------------------------------|
| | |
| | |
| PA / PE: Designer Drawn By: Author | © 2015 Harriman Associates |

EXTERIOR ELEVATIONS

A20.2