

# DISPLAY THIS CARD ON PRINCIPAL FRONTAGE OF WORK CITY OF PORTLAND BUILDING PERMIT



This is to certify that KENNETH P» GIAQUINTO


Located At <u>98 CRAIGIE</u>

Job ID: 2011-08-2125-HVAC

CBL: 187 - - A - 041 - 001 - - - - -

has permission to Install Rinnai gas boiler

provided that the person or persons, firm or corporation accepting this permit shall comply with all of the provisions of the Statues of Maine and of the Ordinances of the City of Portland regulating the construction, maintenance and use of the buildings and structures, and of the application on file in the department.



BUILDING PERMIT INSPECTION PROCEDURES Please call 874-8703 or 874-8693 (ONLY) or email: buildinginspections@portlandmaine.gov

With the issuance of this permit, the owner, builder or their designee is required to provide adequate notice to the city of Portland Inspections Services for the following inspections. Appointments must be requested 48 to 72 hours in advance of the required inspection. The inspection date will need to be confirmed by this office.

- Please read the conditions of approval that is attached to this permit!! Contact this office if you have any questions.
- Permits expire in 6 months. If the project is not started or ceases for 6 months.
- If the inspection requirements are not followed as stated below additional fees may be incurred due to the issuance of a "Stop Work Order" and subsequent release to continue.

The project cannot move to the next phase prior to the required inspection and approval to continue, REGARDLESS OF THE NOTICE OF CIRCUMSTANCES.

IF THE PERMIT REQUIRES A CERTIFICATE OF OCCUPANCY, IT MUST BE PAID FOR AND ISSUED TO THE OWNER OR DESIGNEE BEFORE THE SPACE MAY BE OCCU0PIED.

## City of Portland, Maine - Building or Use Permit Application


389 Congress Street, 04101 Tel: (207) 874-8703, FAX: (207) 8716

owner Name: ENNETH P GIAQUIN ontractor Name: hristopher A Sweatt, D o. hone: roposed Use: ame - Single Family innai gas boiler		Owner Address: 98 Craigie St., Portland, ME 0410 Contractor Addr 73 Pleasant Hill RI Permit Type: HVAC Cost of Work:	02	Phone: E 04074 (207) 883-9515 Zone: R-3	
hristopher A Sweatt, D o. hone: roposed Use: ame - Single Family	Dead River	73 Pleasant Hill RI Permit Type: HVAC		E 04074 (207) 883-9515 Zone:	
roposed Use: ame - Single Family		HVAC			
ame - Single Family		Cost of Work:			
	/ - install	9000.00 Fire Dept: Signature	Approved Denied N/A	CEO Distric Inspection: Use Group Type: Sunature:	
		Pedestrian Activ	ities District (P.A.D.)	Ľ	
			Zoning Approva	I	
not preclude the pplicable State and	Shorelar		Zoning Appeal Uariance Miscellaneous	Historic Preservation	
<ol> <li>Federal Rules.</li> <li>Building Permits do not include plumbing, septic or electrial work.</li> <li>Building permits are void if work is not started within six (6) months of the date of issuance. False informatin may invalidate a building permit and stop all work.</li> </ol>		sion 1	Conditional Use Interpretation Approved Denied Date:	<ul> <li>Does not Require Review</li> <li>Requires Review</li> <li>Approved</li> <li>Approved w/Conditions</li> <li>Denied</li> <li>Date: ACM</li> </ul>	
pj uc w da	plicable State and de plumbing, vork is not started ate of issuance.	tot preclude the Shorelar plicable State and Wetland de plumbing, Flood Z vork is not started ate of issuance Site Plan te a building	not preclude the plicable State and Wetlands         de plumbing, Flood Zone         vork is not started ate of issuance. te a building Site Plan         MayMinMM         Date: UK	not preclude the plicable State and logicable State and	

I hereby certify that I am the owner of record of the named property, or that the proposed work is authorized by the owner of record and that I have been authorized by the owner to make this application as his authorized agent and I agree to conform to all applicable laws of this jurisdiction. In addition, if a permit for work described in the application is issued, I certify that the code official's authorized representative shall have the authority to enter all areas covered by such permit at any reasonable hour to enforce the provision of the code(s) applicable to such permit.

SIGNATURE OF APPLICANT	ADDRESS	DATE	PHONE
	SAMORI MARIA	D 1 (21)	DITOR

187-4-041	R-3
FILL IN AND	SIGN WITH INK
	N FOR PERMIT WER EQUIPMENT
accordance with the Laws of Maine, the Building Code of t Location / CBL <u>187-A-41</u> Name and address of owner of appliance <u>Kun</u> <u>Figspl</u> <u>18 Chistles St</u> Installer's name and address <u>Christopher</u> <u>Swiaf</u> <u>73</u> <u>pleas and Hill</u> <u>Rd</u> <u>Sc</u> at bore	
Location of appliance:	Type of Chimney:
Basement     Floor     Attic     Roof	Factory built
Type of Fuel:   Gas   Oil   Solid     Appliance Name:   Proved   Ves   No     Will appliance be installed in accordance with the manufacture's installation instructions?   Ves   No     IF NO Explain:     Master Plumber #   Solid Fuel #   Vill appliance be installer:     Master Plumber #   Oil #     Proved	<ul> <li>Metal Factory Built U.L. Listing #</li></ul>
$\Box  \text{Other}$	11.12
U Other	Permit Fee: S 11 0
Approved	Approved with Conditions
Fire:	See attached letter or requirement
Ele.:	
Bldg.:	Inspector's Signature Date Approved
White - Inspection Yellow - File	Pink - Applicant's Gold - Assessor's Copy



小海海生

小学会の

service clearances to the boiler

figure 4

	Minimum required clearances to combustibles All types	Minimum required clearances to non-combustibles All types	Recommended service clearances All types
	inch / mm	inch / mm	inch / mm
Top of poiler	A REAL PARA DO	· · · · · · · · · · · · · · · · · · ·	10 1250
Back of boiler	0"	0"	0
Front of polling	9 7 100	The stand of the s	44 4000
Left side of boiler	2" / 50	2"/50	2"/50
Eight tide at boildte	2 4 60 4 1 - 1		2780
Floor / Ground	12" / 300	12" / 300	30" / 762
Vent clearances to the poller	10'	Barris and a start of the	Din in the second

For closet installation: clearance is 1" / 25mm from the front.

#### Low Loss Header

Clearances to combustible and non-Combustible is 0 inch for sides, top, front and floor/ground

大学学会の

	Boiler	type C	ombi
		E75CN E75CP	E110CN E110CP
		inches / mm	inches / mm
	Height	「ため」は出る	20.6 1050
42	Height with expansion tank	The second s	34.3" / 870
	Depth	15.6" / 395	15.6" / 395
2 500	and side / dans	15.0 7 395	10.0 / 380
1	Center to center / vent and air supply	4.7" / 120	4.7" / 120
	Bikk Went	10.61 P.01.	10.6"/270
G	Left side / gas pipe	9.8" / 250	9.8" / 250
	Left side / nupply pipe	13.8" / 350	13.8" / 350
1.2	Left side / contrains alle of a	10.0 7 000	10.0 1000
4	Left side / cold water pipe	11.2" / 285	11.2" / 285
2	Leff aide / het water pinn sinds and pinner	0.7" / 19	8.5" / 215
2	Pipe length of f and r*	16"/ 410	13.8"/ 351
	Bipe langth of k and w? Back / Center of pipe c, k and w*	1"/26	1" / 26
n le	Back / Center of pice Lin and The Back / Center of pice Landy	2" ( 160	21/50 2121/5次
v	Pipe length vent co-axial	3.7"/95	3.7" / 95
3	Pipe length vent parallel	7" / 177	7"/177
100	Bottom side boiler to center header	8.7" / 221	6.4" / 162
a	Depth plumbing kit *) See figure 2	5,6" / 143	5.6" / 143

dimensions

table 1

小田田の

## Installation & Servicing Instructions

### High efficiency condensing gas boiler E75CN/E110CN E75CP/E110CP

#### CAUTIONI

Read this manual thoroughly before installing, servicing, putting into operation or using this boiler and vent system. WARNING!

Pictured: E75CN, E110CN E75CP, E110CP

#### Improper installation, adjustment, alteration, service or maintenance can cause property damage, personal injury (exposure of hazardous materials)\* or loss of life. Refer to the user's information manual provided with this boiler. Installation and service must be performed by a qualified installer, service agency or the gas supplier (who must read and follow the supplied instructions before installing, servicing, or removing this boiler. This boiler contains materials that have been identified as carcinogenic, or possibly carcinogenic, to humans).

CAUTIONI

to the installation's operator. Go through the information in this manual with the owner/operator and make sure that he or she is familair with all necessary operating instructions.

#### NOTICE

Installation and service must be performed by a qualified installer, service technician or the gas supplier.

The user manual is part of the documentation that is delivered



#### WARNINGI

If you do not follow these instructions exactly, a fire or explosion may result causing property damage, personal injury or loss of life.

- Do not store or use gasoline or other flammable vapors and liquids in the vicinity of this or any other appliance.
- WHAT TO DO IF YOU SMELL GAS
  - Do NOT try to light any appliance.
  - Do NOT touch any electrical switch.
  - Do NOT use any phone in your building.
- Immediately call your gas supplier from a neighbor's phone.
   Follow the gas supplier's instructions.
- If you cannot reach your gas supplier, call the fire department.







#### EXPERIENCE OUR INNOVATION™

Address: 103 International Drive, Peachtree City, GA, 30269 Toll-free: 1-800-621-9419 • Fax: 678-829-1666 • www.rinnai.us

These instructions to be retained by user.

T

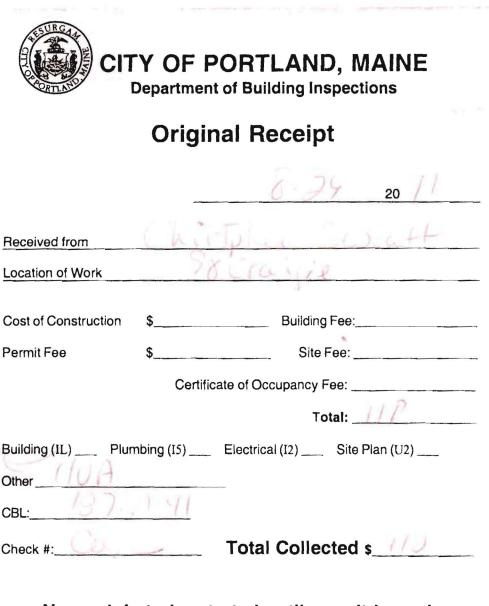
Changes reserved.

N.51.60.01/08.10

444

宿 第 南 舟

Français: voir page 103



No work is to be started until permit issued. Please keep original receipt for your records.

Taken by: 

WHITE - Applicant's Copy YELLOW - Office Copy PINK - Permit Copy