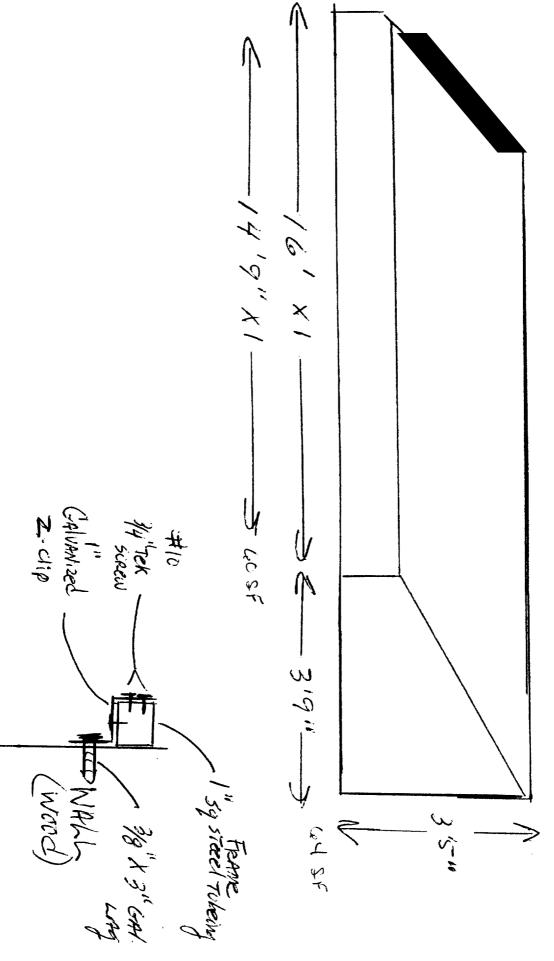
Shanzaz LLC 799-795-FOREST AVE 2 aninings



ATTACHMENT DETAIL





SEE SHEETS 1 & 2 FOR GENERAL NOTES

LELAN - TO

1	(3)	
-		

PROJ. H MIN. TRUSS SCHEDUE 40 PROJ. H MIN. TOP SCHEDUE 40 11-0" 11-4" 1/2 1/2 1/2 1/2 21-6" 31-0" 1 1/4 10-0" 11-4" 1/2 1/2 1/2 1/2 21-6" 31-0" 1 1/2 151-0" 21-0" 3/4 1/2 1/2 1/2 1/2 21-6" 31-0" 1 1/2 20'-0" 21-6" 1 1 1 1 3/4 3/4 3/4 31-0" 1 1/2 20'-0" 21-6" 1 1 1 1 3/4 3/4 31-0" 1 1/2 20'-0" 21-6" 1 1 1 1 1 3/4 3/4 31-0" 1 1/2 20'-0" 11-4" 1/2 1/2 1/2 1/2 1/2 21-6" 31-0" 1 1/4 ECOLUMN PROJ. H MIN. TOP BOTT. WEB BRACING POOTINGS COLUMN PROJ. H MIN. TRUSS BRACING POOTINGS COLUMN TOP BOTT. WEB BRACING POOTINGS COLUMN PROJ. H MIN. TRUSS BRACING POOTINGS COLUMN TOP BOTT. WEB BRACING POOTINGS COLUMN 10'-0" 11-0" 3/4 3/4 3/4 3/4 21-6" 31-0" 1 1/4 20'-0" 21-6" 1 1/4 1 1/4 1 1/4 31-0" 41-0" 2 PROJ. H MIN. TOP BOTT. WEB BRACING POOTINGS COLUMN 11-4" 3/4 3/4 3/4 3/4 21-6" 31-0" 1 1/4 10'-0" 11-4" 3/4 3/4 3/4 3/4 21-6" 31-0" 1 1/4 10'-0" 11-4" 3/4 3/4 3/4 3/4 3/4 21-6" 31-0" 1 1/4 10'-0" 11-4" 3/4 3/4 3/4 3/4 3/4 21-6" 31-0" 1 1/4 10'-0" 21-6" 1 1/4 1 1/4 1 1/4 31-0" 41-0" * ** USE PIPES FROM OTHER DESIGNS: PROJECTION TERNSION LB 110 240 460 PORCES SHEAR LB 110 270 340 460 PORCES SHEAR LB 110 270 520 800 PORCES SHEAR LB 10 10 10 10 10					
WE LOAD = 15 PSF UPLIFT = 15 PSF SNOW = 0 PSF SCHEDULE 40 MIN. TRUSS BRACING FOOTINGS -0" 1/2 1/2 1/2 1/2 2'-6" 3'-6" -6" 1 1 1 1 3/4 3/4 2'-6" 3'-6" -6" 1 1 1 1 1 3/4 3/4 2'-6" 3'-6" -6" 1 1 1 1 1 1 3/4 3/4 2'-6" 3'-6" -6" 1 1 1 1 1 1 3/4 3/4 2'-6" 3'-6" -6" 1 1/2 1/2 1/2 1/2 1/2 2'-6" 3'-0" -6" 1 1/4 1 1/4 1 1/4 3'-6" -6" 1 1/4 1 1/4 1 1/4 3'-6" -6" 1 1/2 1/4 1 1/4 1 1/4 3'-0" FROM OTHER DESIGNS. BRACING FOOTINGS BR		PROJ. 5'-0* 10'-0* 15'-0* 20'-0*	PROJ. 5'-0" 10'-0" 20'-0"		PROJ. 5'-0" 10'-0" 20'-0"
TRUSS BACTING FOOTINGS TOP BOTT. WEB SCHEDULE 40 TRUSS BRACING FOOTINGS TOP BOTT. WEB CING FOOTINGS 1/2 1/2 1/2 1/2 2'-6" 3'-0" 4'-0" GATORSHIELD ROUND TRUSS BRACING FOOTINGS BOTT. WEB BRACING FOOTINGS 1/2 1/2 1/2 1/2 2'-6" 3'-0" 4'-0" GATORSHIELD ROUND TRUSS BRACING FOOTINGS TOP BOTT. WEB BRACING FOOTINGS TRUSS BRACING FOOTINGS TRUSS BOTT. WEB BRACING FOOTINGS TRUSS BRACING FOOTINGS 1 1/4 1 1/4 1 1/4 3'-0" 3'-0" 3'-0" GATORSHIELD SQ 16 GA TRUSS BRACING FOOTINGS TRUSS BRACING FOOTINGS TRUSS BRACING FOOTINGS 1 1/4 1 1/4 1 1/4 3'-0" 3'-0" 3'-0" 1 1/4 1 1/4 1 1/4 3'-0" 3'-0" 3'-0" 1 1/2 1 1/4 1 1/4 1 1/4 3'-0" 3'-0" 1 1/2 1 1/4 1 1/4 1 1/4 3'-0" 3'-6" 1 1/2 1 1/4 1 1/4 1 1/4 3'-0" 4'-0" THER DESIGNS THER DESIGNS	'	H MIN. 1'-0" 1'-4" 2'-0"	H MIN. 1'-0" 1'-4" 2'-0"	H MIN. 1'-0" 1'-4" 2'-6"	LIVE LO H MIN. 1'-0" 1'-4" 2'-6"
SCHEDULE 40 BRACING BRACING BRACING DIAM. DEPTH 1/2 1/2 1/2 2'-0" 3'-0" 1/4 1/3/4 3/4 3'-6" 3'-6" 1/2 1/2 1/2 1/2 2'-6" 3'-6" 1/2 1/2 1/2 1/2 1/2 1/2 1/2 1/		TOP 3/4 3/4 1 1 1 1/2	TOP 3/4 3/4 1 1 1/4	TOP 1/2 1/2 3/4	1 7 7 7 7 7 7 7 7 7 7 7 7 7 7 7 7 7 7 7
PSF SNOW = 0 PSF 0 ACING FOOTINGS DIAM. DEPTH 1/2 2'-0" 3'-0" 3/4 2'-6" 3'-6" 3/4 3'-0" 4'-0" ROUND ROUND 1/2 2'-6" 3'-6" 3/4 2'-6" 3'-6" 3/4 2'-6" 3'-6" 3/4 2'-6" 3'-0" 3/4 2'-6" 3'-0" 3/4 2'-6" 3'-0" 3/4 2'-6" 3'-0" 3/4 2'-6" 3'-0" 3/4 2'-6" 3'-0" 1 1/4 3'-0" 4'-0" 1 1/4 3'-0" 4'-0" 59 -0" 20 -0" 460 800 520 800 520 800		GATOTRUSS BOTT. 3/4 3/4 1 1/4	GATI TRUSS BOTT. 3/4 3/4 1 1/4	GATOTRUSS BOTT. 1/2 1/2 1/2 3/4	22 77.
PSF SNOW = 0 PSF 0 ACING FOOTINGS DIAM. DEPTH 1/2 2'-0" 3'-0" 3/4 2'-6" 3'-6" 3/4 3'-0" 4'-0" ROUND ROUND 1/2 2'-6" 3'-6" 3/4 2'-6" 3'-6" 3/4 2'-6" 3'-6" 3/4 2'-6" 3'-0" 3/4 2'-6" 3'-0" 3/4 2'-6" 3'-0" 3/4 2'-6" 3'-0" 3/4 2'-6" 3'-0" 3/4 2'-6" 3'-0" 1 1/4 3'-0" 4'-0" 1 1/4 3'-0" 4'-0" 59 -0" 20 -0" 460 800 520 800 520 800	A) A) A) Q	ORSHIELD I WEB 3/4 3/4 1 1 1/4	ORSHIELD I WEB 3/4 3/4 1 1 1/4	ORSHIELD WEB 1/2 1/2 1/2 1/2	(4)
FOOTINGS FOO		\$Q ACI 3/4 3/4 1 1	\$Q ACII 3/4 3/4 1 1		1/2 1/2 1/2 1/2 1/2 3/4
A A A A A A A A A A A A A A A A A A A		F007	F007	jerij	266040
w w		+ + + # CO	COL	COL	F COL H 1 1 1 1 1 1 1 1 1 1 1 1 1 1 1 1 1 1

LEAVITT & PARRIS, INC.

AWNINGS, TENTS, & PARTY RENTALS

Established 1919

Awnings
Porch Curtains
Tarpaulins
Truck Covers
All Related Products

Professional Consultants

Awnings, Tents and Canvas Products For Home, Industry and Marine

256 Read Street • Portland, Maine 04103 (207) 797-0100 • 1-800-833-6679 • Fax 797-4194 E-mail: ileavitt@maine.rr.com Website: www.leavittandparris.com Tents and
Structures
All Party Accessories
Rented for
Weddings and
All Occasions

November 4,2004

Shanzaz Mahager Shanzaz LLC 256 Bancroft Street Portland, ME 04102

To Whom It May Concern:

I, Shanzaz Mahager of Shanzaz LLC, give Leavitt & Parris Inc. permission to manufacture and install awnings and signs at my property, 795-799 Forest Avenue, Portland, Maine.

Signed: Manager Mahager

Shanzaz LLC

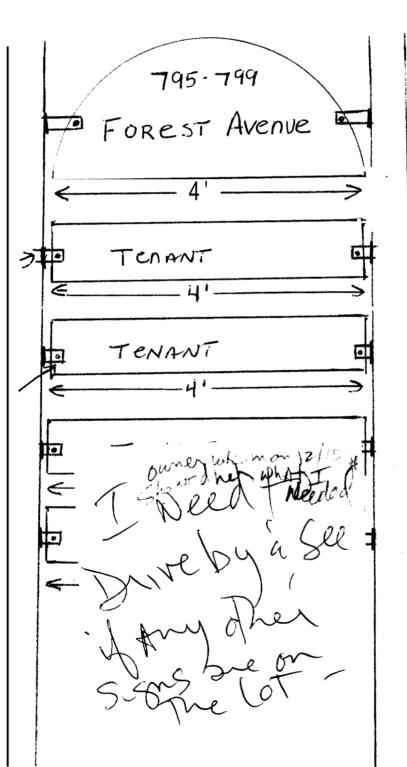
The state of the s

ShANZAZ LLC

4x4 24 SF

Double sided STREET SigN)

(Sign makerial - Aluma Like w/snap TRim)



\(\frac{1}{2}\)

Air space

8...

Air space

8"

业

AIR SPACE

承...

业

Air space

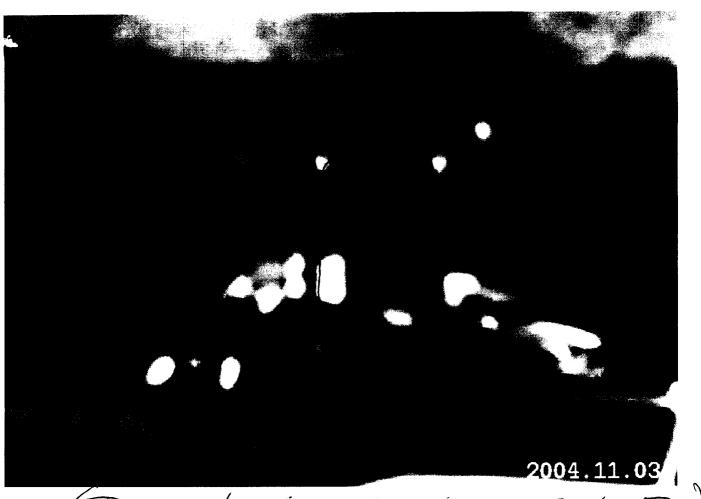
8"

¥

(Existance) 4 x4")

SigN GRACKET Screwed into wood post

Thom Built / Sign BRACK Thur Sign



(Proposed Sign Location on Existing Post)

Signage/Awning Permit Application

If you or the property owner owes real estate or personal property taxes or user charges on any property within the City, payment arrangements must be made before permits of any kind are accepted.

Location/Address of Construction: 795-799 ForesT AV	IENVE
Total Square Footage of Proposed Structure Square Footage of Lot	
Sign-24 / 1- Anning Letagoux Lauring LO	
Tax Assessor's Chart, Block & Lot Chart#137 Block#C Lot#2 Shanzaz LLC	Telephone: 671-7550
Lessee/Buyer's Name (If Applicable) Applicant name, address & telephone: 797-0100 LEAVITT & PARRIS INC. 256 Read STREET PORTLAND ME 04103	Total s.f. of signage x \$2.00 per s.f. plus \$30.00/\$65.00 for H.D. signage = Total Fee: \$ Awning Fee = Cost Of Work: \$ Total Fee: \$
256 Read STREET PORTLAND ME, 04103 Whom should we contact when the permit is ready: CARL RICKET Mailing address: SAME AS Above	
We will contact you by phone when the permit is ready. You must come in and review the requirements before starting any work, with a Plan Reviewer. A STOF and a \$100.00 fee if any work starts before the permit is picked up. PHONE:	
IF THE REQUIRED INFORMATION IS NOT INCLUDED IN THE SUBMISSIONS THE PERMIT DENIED AT THE DISCRETION OF THE BUILDING/PLANNING DEPARTMENT. WE MAY RI INFORMATION IN ORDER TO APROVE THIS PERMIT.	WILL BE AUTOMATICALLY
I hereby certify that I am the Owner of record of the named property, or that the owner of record all that I have been authorized by the owner to make this application as his/her authorized agent. I aglaws of this jurisdiction. In addition, if a permit for work described in this application is issued, I certify representative shall have the authority to enter all areas covered by this permit at any reasonable had codes applicable to this permit.	ree to conform to all applicable that the Code Official'sauthorized
Signature of applicant: Date:	11-4-04

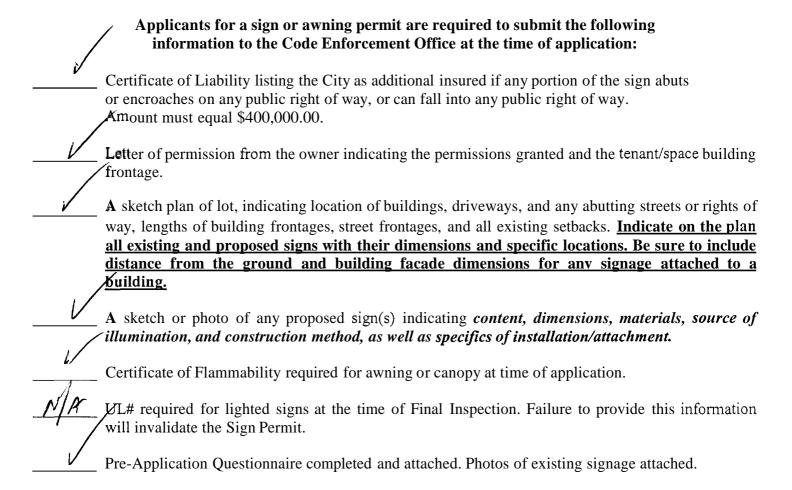
This is NOT a permit, you may not commence ANY work until the permit is issued.

SIGNAGE/AWNING PRE-APPLICATION QUESTIONNAIRE

PLEASE COMPLETE ALL INFORMATION

ADDRESS: 79.5 -	799 FUREST	AVE	ZONE	: 5
CBL:				,
SINGLE TENANT LOT? YE MORE THAN ONE SIGN TO				NO
TENANT/ALLOCA	TED BUILDING	SPACE FRONT	TAGE (FEET)	: 1 /25 Ve
Length:	Heig	ht:		16 Apple
INFORMATION ON PROPO FREESTANDING (e.g., pole)	SIGN? YES X NO	DIMENSIO	NS PROPOSED:	4 W X TO TALL A
BLDG. WALL SIGN? (attache	ed to bldg) YES	NO DIMER	ISIONS PROPOSED	:
INFORMATION ON ALREA	ADY EXISTING AND P	ERMITTED SIGN(S)	:	
FREESTANDING (e.g., pole) BLDG. WALL SIGN(attached	SIGN! YES NO	NO DIMENSIO	NO:	
AWMINOS PES N	O DIMENSIO	NS:	SIONS:	
LOT FRONTAGE (FEET):				
LOTTRONTAGE (TELT)				
AWNINGS YES X	_ NO IS	S AWNING BACKLIT	YES N	0 <u>X</u>
HEIGHT OF AWNING:	8 35" LENGT	ומי ורו OF AWNING: רוח	-jy'g'' DEPT	H: 3'9" 2-awnings
IS THERE ANY COMMUNIC	CATION, MESSAGE, TR	ADEMARK OR SYMI	BOLONIT? YES_	$X \sim (795)$
IF YES, TOTAL S.F. OF PAN	ELS WITH COMMUNIC	CATIONS/MESSAGE/T	RADEMARK/SYM	BOL?s.f.
A SITE SKETCH AND SIGNAGE IS LOCATED		H SHOWING EX		E EXISTING AND NEV
SIGNAGE ARE ALSO		1 Pd		
SIGNATURE OF APPLI	CANT (/)	NOW -	E:	11-4-04 50
	- The J	rec STA	udž —	
	Sign a	Loc Snit	Mail	
	SetMi	15 L to	4	
	- D. N	Ineywor	4 to -	

CHECKLIST FOR SIGN/AWNING APPLICATION



Permit Fee for signage or awning-with-signage: \$30.00 plus \$2.00 per square foot of sign.

Permit Fee for awning-without-signage is based on cost of work: \$30.00 for the first \$1,000.00, plus \$9.00 for each additional \$1,000.00.

Base Application Fee for any Historic District signage is \$65.00 instead of \$30.00

Sidewalk Signs

Design, Location, and Construction Standards

Quantity

One sign per establishment for each street frontage having a public entrance, provided that all dimension and location standards are met. When standards would not otherwise permit a sign, a sign may consist of multiple listings.

Sign Dimensions

Single Listing: Maximum width is 24 inches or such lesser width sufficient to retain 4 ½ feet of unobstructed sidewalk width perpendicular to major flows. Maximum height is 40 inches to top of sign in place. Minimum height is 30 inches to top of sign in place.

Multiple: Maximum width is 30 inches or such lesser width sufficient to retain 4 ½ feet of unobstructed sidewalk width perpendicular to major flows. Maximum height is 40 inches to top of sign in place. Minimum height is 30 inches to top of sign in place.

Location

Minimum distance between signs is 20 feet. Maximum distance of sign from public entrance of advertiser is 20 feet. The City may vary these distances for exceptional physical circumstances where public safety and streetscape aesthetics will be maintained. However, under no circumstances shall signs obstruct vehicular stops, benches, fire hydrants, or other street visual amenities. Signs shall be located near the curb rather than the building face.

Materials and Graphics

All signs shall be of an A-Frame type design, shall be constructed of durable, weather-resistant materials and finish, shall have no moving parts, and shall be non-electrified. All signs shall be maintained in a clean and original appearance. Sign materials, graphics, and finish shall be of a unified design and shall be compatible with the local streetscape. All signs shall have horizontal braces spanning each side of the sign to assure rigid support. Lettering shall be legible and consistent.

Sign Removal

All signs shall be removed when the business is closed or while any snow or ice exists on the walk within eight feet of the sign in any direction.

Insurance

No permit shall be issued unless the applicant has posted in advance with the City a Certificate of Liability listing the City as additional insured in the amount of \$400,000.00.

Enforcement

A sign may be removed after notice to the owner and the permit, if issued, may be revoked if the sign does not conform to the standards herein.

For a sidev	valk sign permit, come to City Hall, 389 Congress Street, Room 315, with:
	Certificate of Liability Insurance
	Drawing of sign showing dimensions and design work
	Payment of \$30.00 plus \$2.00 per s.f. of signage.
	Complete application with pre-application questionnaire and checklist completed.