**SERIES 8** 


# Smith



series 8

OIL FIRED RESIDENTIAL BOILER





## series 8

## More Cast Iron Means Better Performance

The Series 8, with its rugged cast iron construction, offers commercial quality in a residential boiler. With cast iron sections, thicker and deeper than in other leading boilers, the Series 8 offers a multitude

HydroStat-Universal temperature and low water cut-off combination control. (Water units only)



of performance advantages including higher heat retention, better combustion, quiet operation and superior steam performance. These high efficiency boilers offer exceptional efficiencies of over 85%.



## **Extra-deep Sections**

The cast iron sections of the Smith Series 8 are an extra-deep 4% inches. These sections offer larger water content and increased water surface area in the boiler. Corrosion and mineral build-up is minimized and maximum heat transfer is maintained. This larger water content also reduces unnecessary make-up water in steam applications and quicker start-up is facilitated by better steam generation.



The thicker walls and higher mass of the Series 8 boiler maintains a high water temperature for a greater length of time after the burner has stopped firing. This higher heat retention reduces short cycling for maximum efficiency.



## **Longer Combustion Chamber for Clean Combustion**

With more room for the combustion process to occur, the longer chamber provides better, cleaner combustion. Decreased chance of flame impingement minimizes incomplete combustion and sooting. This longer chamber also reduces noise levels for quieter operation.

## **Quiet Rear Outlet Design**

The rear outlet design of the Series 8 allows quieter operation. Designed to provide a sound attenuating effect much like that of a car muffler, the flue gases are routed through two turns before venting into the chimney. This advanced design offers notably reduced noise levels.

#### Built and Backed for a Lifetime


Without question, cast iron construction offers superior durability and longer life. Each Series 8 section is pressure tested and retested upon assembly. Your complete satisfaction on all Series 8 boilers is backed by a lifetime warranty\* and our commitment to excellence.



<sup>\*</sup>See warranty statement for complete details

## Service Made Simple

Servicing the Series 8 is fast and easy with time-saving features such as the lift-off access panel, one piece cleanout cover plate and new swing out service hatch. Simply lift off the access panel (**A**), unscrew the wing nuts (**B**), use a standard flue brush to clean between the tapered section pins (**C**), and vacuum out the combustion chamber (**D**).



#### **Domestic Hot Water**

Enjoy ample low-cost domestic hot water without the expense of a separate water heater. Designed for installation in minutes and hassle-free removal for cleaning, the optional tankless heater is capable of producing up to 5 gallons of domestic hot water per minute.





#### STANDARD EQUIPMENT

#### Steam and Water

- Cast-iron wet base sections
- Beckett AFG w/ GeniSys advanced burner control, Carlin EZ-Pro or Riello flame retention burner with nozzle
- Cast-iron smokehood
- Preformed target wall
- Cast-iron heater cover plate
- Easy access side cleanout panel
- Molex quick electrical connection for burner

#### Steam Only

- Hi-limit pressure control
- A.S.M.E. safety relief valve (15 psi)
- Steam pressure gauge
- Gauge glass and fittings
- Low water cutoff HydroLevel CG-450 +CGT-450

### Water only

- Hydrostat 3150 combination low water cut-off and universal temperature limit control
- A.S.M.E. relief valve (30 psi)
- Theraltimeter
- Taco circulator
- Brass drain cock
- \*Water boilers only

#### OPTIONAL EQUIPMENT

#### Steam and Water

Two stage fuel unit

## Steam Only

Tankless heater (side mount).
Includes operating temperature (low limit) control (L4007A)

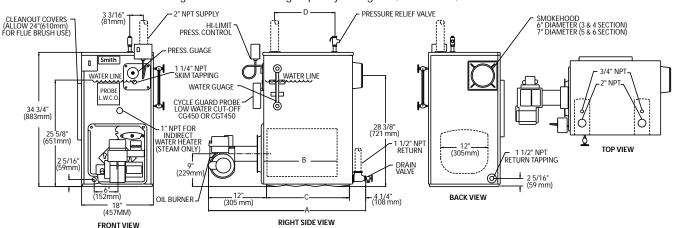
#### Water Only

Tankless heater (front mount).

## series 8

#### FIRED RESIDENTIAL BOILER

Light Oil D.O.E. Heating capacity ratings 91,000 to 250,000 Btuh.



	Ratings, Burner Capacities, Chimney Sizes, Dimensions																
Boiler Model Number	D.O.E. Heating Capacity MBH	Burner Capacity		Net Ratings			Natural	A.F.U.E. %		Overall	Chamber	Boiler	Distance between	Square	Chamber	Water	Water
		(Note 2) GPH	Note 2) MDU	Water (Note 1) MBH	Steam (Note 1) MBH	Sq. Ft.	Draft Chimney (Note 3)	Water	Steam	Length (Inches) A	Length (Inches) B	Length (Inches) C	Supply Tappings (Inches) D	Feet of Heating Surface	Volume (Cu. Ft.)	Content (Gal. for Steam)	Content (Gal. for Water)
8-*-3L	91	.75	105	79	68	283	8x8x18'	86.2	85.6	33"	13-3/8"	16-3/4"	10-3/4"	12.19	0.832	9.8	11.7
8-*-3H	113	.95	133	98	84	350	8x8x18'	84.1	83.4	33"	13-3/8"	16-3/4"	10-3/4"	12.19	0.832	9.8	11.7
8-*-4L	133	1.10	154	116	99	413	8x8x17'	86.2	85.5	37-3/4"	18-1/8"	21-1/2"	15-1/2"	17.55	1.128	12.3	15.1
8-*-4H	150	1.25	175	130	112	467	8x8x17'	85.4	84.7	37-3/4"	18-1/8"	21-1/2"	15-1/2"	17.55	1.128	12.3	15.1
8-*-5L	169	1.40	196	147	126	525	8x8x16'	86.2	85.3	42-1/2"	22-7/8"	26-1/4"	20-1/4"	22.91	1.423	14.9	18.5
8-*-5H	203	1.70	238	177	152	633	8x8x16'	85.1	84.5	42-1/2"	22-7/8"	26-1/4"	20-1/4"	22.91	1.423	14.9	18.5
8-*-6L	211	1.75	245	183	157	654	8x8x15'	86.2	85.1	47-1/4"	27-5/8"	31"	25"	28.29	1.719	17.4	21.9
8-*-6H	249	2.10	294	217	186	775	8x8x15'	84.8	84.3	47-1/4"	27-5/8"	31"	25"	28.29	1.719	17.4	21.9

#### Standard Working Pressure 30 psi Water, 15 psi Steam. All Boilers Hydrostatically tested - A.S.M.E.

- \* Insert "s" for steam or "w" for water.
- (Note 1) Net ratings shown are based on an allowance of 1.333 for steam or 1.15 for water.
- (Note 2) Light oil having heat content of 140,000 BTU/Gal.
- (Note 3) Nominal clay tile liner dimensions.

In the interest of product improvement we reserve the right to make changes without notice.

Crated Outside Dimensions								
Boiler Number	Length (Inches)	Width (Inches)	Height (Inches)					
8-*-3	33-1/2	22	37					
8-*-4	38-1/4	22	37					
8-*-5	43-1/4	22	37					
8-*-6	48	22	37					



Boiler

8-\*-3L

8-\*-3H

8-\*-4L

8-\*-4H

8-\*-5L

8-\*-5H

8-\*-6L

8-\*-6H

Firing Rate

.75

.95

1.00

1.25

1.35

1.65

1.75

2.00







(1) Temperature rise 100°F. with boiler water at 180°F.

The manufacturer should be consulted before selecting a boiler for installations having unusual piping and pick-up requirements such as intermittent system operation, extensive piping systems, etc.

Tankless Water Heater Capacities

Intermittent Flow GPM (1)

Steam

2.5

2.5

3.3

3.5

3.5

3.5

3.5

Water

2.5

2.5

3.3

3.3

3.8

4.5

4.6

5.0

Continuous Flow GPM (1)

Steam

1.75

2.0

2.5

2.9

3.0

3.0

3.0

3.0

Water

1.75

2.0

2.5

2.9

3.3

3.9

4.0

4.9

If draft over the fire exceeds .04" WC or is required by local codes, barometric damper must be supplied by the installing heating contractor.

For forced hot water heating systems where the boiler and all the piping are within the area to be heated, the boiler may be selected on the basis of its D.O.E. heating capacity.



Westcast, Inc., 260 North Elm Street, Westfield, MA 01085 (413) 562-9631 • FAX: (413) 562-3799 www.smithboiler.com

