
					DOOR SCHEDULE			
NO.	ROOM	TYPE	DOOR	THK	DESCRIPTION	H-WARE	INTERIOR	REMARKS
			WXH				FINISH	
101	FAMILY	Α	9'0" X 8'-0"		300 SERIES SITELINE SLIDER SCS3-9-0X8-0	MULTI-POINT		
102	STAIR	В	2'6"X7'0"		WOOD PANEL DOOR	PASSAGE	FOR STAIN	
103	UTILITY	В	3'0"X7'0"		WOOD PANEL DOOR	PASSAGE	FOR STAIN	
104	STAIR	В	2'8"X7'0"		WOOD PANEL DOOR	KEYED	FOR STAIN	
105	BATH 2	В	2'6"X7'0"		WOOD PANEL DOOR	PRIVACY	FOR STAIN	
106	BATH 2	В	2'6"X7'0"		WOOD PANEL DOOR	PRIVACY	FOR STAIN	
107	BED 1	В	2'6"X7'0"		WOOD PANEL DOOR	PRIVACY	FOR STAIN	
108	BED 1	С	5'0"X7'0"		WOOD PANEL FRENCH DOOR	DUMMY/ROLLER	FOR STAIN	
109	PANTRY	В	2'6"X7'0"		WOOD PANEL DOOR	KEYED	FOR STAIN	
110	BUNK	В	2'6"X7'0"		WOOD PANEL DOOR	PRIVACY	FOR STAIN	
111	CEDAR	В	2'6"X7'0"		WOOD PANEL DOOR	PASSAGE	FOR STAIN	
200	GARAGE	D	6'0"X 8'0"		SHED FRENCH DOORS	MULTI-POINT		
201	ENTRY	Е	3'0"X7'0"	1 3/4"	SIMPSON ARTIST 4972	MULTI-POINT	FOR STAIN	KNOTTY PINE; SEE NOTE 7
202	KITCHEN	F	6'0" X 8'-0"		300 SERIES SITELINE SLIDER SCS2-6-0X8-0	MULTI-POINT		
203	KITCHEN	F	9'0" X 8'-0"		300 SERIES SITELINE SLIDER SCS2-6-0X8-0	MULTI-POINT		
204	GARAGE	В	2'8"X7'0"	1 3/8"	WOOD PANEL	KEYED	FOR STAIN	THIS DOOR PER IRC-R302.5. SEE NOTE
205	WUD	В	2'6"X6'8"		WOOD PANEL DOOR	PASSAGE	FOR STAIN	\sim
206	POWDER	В	2'6"X7'0"		WOOD PANEL DOOR	PRIVACY	FOR STAIN	\\\\\\\
207	MASTER	В	2'6"X7'0"		WOOD PANEL DOOR	PRIVACY	FOR STAIN	
208	CLOSET	В	2'6"X7'0"		WOOD PANEL DOOR	PASSAGE	FOR STAIN	
209	BATH 1	В	2'6"X7'0"		WOOD PANEL DOOR	PRIVACY	FOR STAIN	
210	BATH 1	В	1'4"X7'0"		WOOD PANEL DOOR	PASSAGE	FOR STAIN	
301	ATTIC	G	3'0"X6'8"		SLIDING BARN DOOR 4' WIDE	BARN	FOR STAIN	

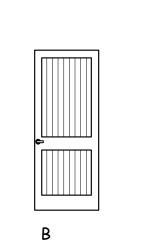
DOOR SCHEDULE GENERAL NOTES:

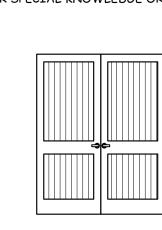
1. U.N.O. ALL EXTERIOR DOORS TO BE JELD-WEN, SITELINE CLAD, BRILLIANT WHITE; INTERIOR PINE FOR STAIN; VERIFY HARDWARE FINISH W/ OWNER. GLASS TO BE INSULATED, LOW E, MIN. .29 U-FACTOR 2. VERIFY INTERIOR DOOR STYLE W/ OWNER

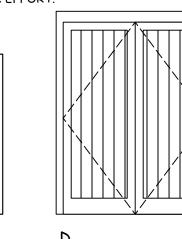
- 3. THE GARAGE AND RESIDENCE SHALL BE EQUIPPED WITH SOLID WOOD DOORS NOT LESS THAN 1 3/8 " IN THICKNESS, SOLID OR HONEYCOMB CORE STEEL DOORS NOT LESS THAN 1 3/8" THICK, OR 20-MINUTE FIRE-RATED DOORS.
- $\square 104P0R0O1V1IID1E14D1O1O0R14SIT1O0P1P1E1R1S14O1N14B1A1S1E1B1O1A1R1D14A1T14A1L1L14D1O1O1R14L1O1C1A1T1IIO0N1S$
- 5. PROVIDE ARCHITECT WITH COPY OF DOOR SCHEDULE FOR APPROVAL PRIOR TO ORDERING
- 6. PROVIDE \$100 PER NEW INTERIOR DOOR FOR FINISHED HARDWARE ALLOWANCE 7. R311.2 EGRESS DOOR: AT LEAST ONE EGRESS DOOR SHALL BE PROVIDED FOR EACH DWELLING UNIT. THE EGRESS DOOR SHALL BE SIDE-HINGED, AND SHALL PROVIDE A MINIMUM CLEAR WIDTH OF 32 INCHES (813 MM) WHEN MEASURED BETWEEN THE FACE OF THE DOOR AND THE STOP, WITH THE DOOR OPEN 90 DEGREES (1.57 RAD). THE

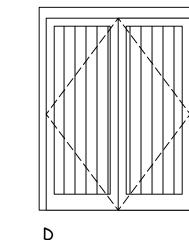
MINIMUM CLEAR HEIGHT OF THE DOOR OPENING SHALL NOT BE LESS THAN 78 INCHES (1981 MM) IN HEIGHT MEASURED FROM THE TOP OF THE THRESHOLD TO THE BOTTOM OF THE STOP. OTHER DOORS SHALL NOT BE REQUIRED TO COMPLY WITH THESE MINIMUM DIMENSIONS. EGRESS DOORS SHALL BE READILY OPENABLE FROM

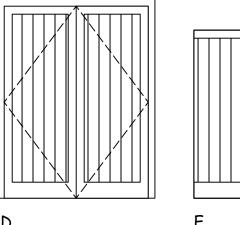


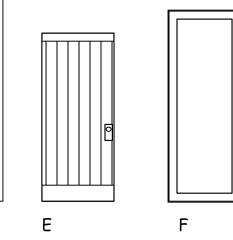


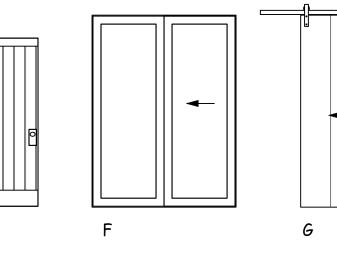










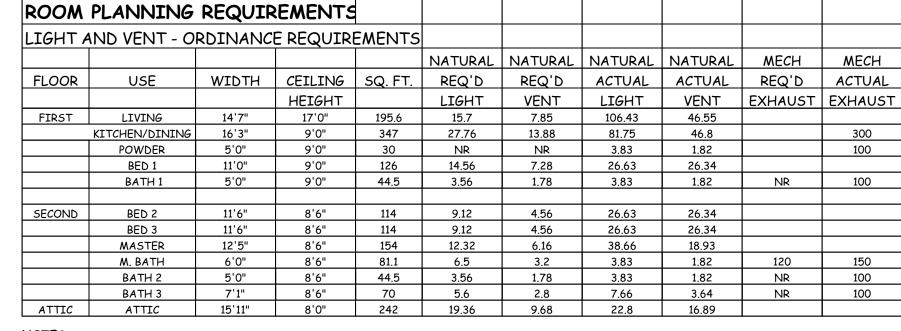






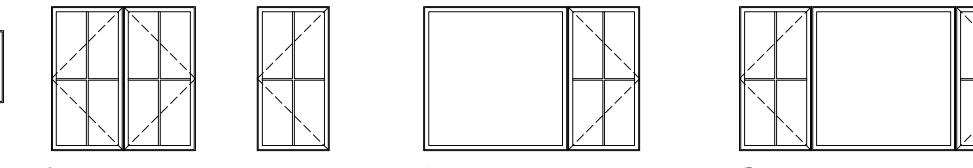
1. U.N.O. ALL WINDOWS TO JELD-WEN, SITELINE; CLAD COLOR: BRILLANT WHITE; INTERIOR NATURAL; 7/8" WIDE SDL W/ SHADOW LINE BARS; EXT. SCREENS TO MATCH WINDOWS W/ CHARCOAL-COLORED ALUMINUM MESH. INTERIOR SCREENS TO MATCH HARDWARE. ALL

HARDWARE AS NOTED. INSULATED, LOW-E GLASS. MIN. .29 U FACTOR 2. PROVIDE ARCHITECT WITH COPY OF THE WINDOW ORDER FOR APPROVAL PRIOR TO ORDERING

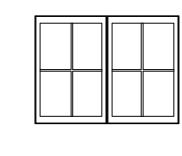


1. VENTILATION OF ALL SPACES PER ASHRAE 62.2, 2007









WINDOW SCHEDULE/TYPES

Generated by REScheck-Web Software

Diamond Cove Cottage Project

2009 IECC Energy Code: Location: Portland, Maine Construction Type: Single-family Project Type: New Construction Conditioned Floor Area: 2,080 ft2 Glazing Area Climate Zone: 6 (7378 HDD) Permit Date:

Permit Number:

Construction Site: 204 W. Shore Drive Great Diamond Island Portland, ME 04109

Owner/Agent: Amy Farrell Portland, ME amypfarrell@gmail.com Designer/Contractor: Richard Carr Carr Warner, Architects 3711 N. Ravenswood Ave, Suite Chicago, Illinois 60613

rick@carrwarner.com

Compliance: Passes using UA trade-off

Compliance: 9.3% Better Than Code Maximum UA: 408 Your UA: 370 The $\overset{\cdot}{\mathcal{N}}$ Better or Worse Than Code Index reflects how close to compliance the house is based on code trade-off rules. It DOES NOT provide an estimate of energy use or cost relative to a minimum-code home.

Envelope Assemblies

Liivelupe Assemblies					
Assembly	Gross Area or Perimeter	Cavity R-Value	Cont. R-Value	U-Factor	UA
Ceiling: Cathedral Ceiling (no attic)	1,040	49.0	0.0	0.022	23
Wall: Wood Frame, 16" o.c.	1,425	22.0	0.0	0.056	46
Door: Solid Door (under 50% glazing)	21			0.360	8
Door: Glass Door (over 50% glazing)	168			0.290	49
Window: Other	410			0.290	119
Wall: Solid Concrete or Masonry	218	19.0	0.0	0.059	13
Floor: Slab-On-Grade (Unheated) Insulation depth: 4.0'	126		10.0	0.684	86
Basement: Solid Concrete or Masonry Wall height: 10.0' Depth below grade: 8.0' Insulation depth: 9.0'	400	19.0	0.0	0.048	19
Basement: Solid Concrete or Masonry Wall height: 9.0' Depth below grade: 2.2' Insulation depth: 9.0'	115	19.0	0.0	0.058	7

Compliance Statement: The proposed building design described here is consistent with the building plans, specifications, and other calculations submitted with the permit application. The proposed building has been designed to meet the 2009 IECC requirements in REScheck Version: REScheck-Web and to comply with the mandatory requirements listed in the REScheck Inspection Checklist.

RICHARD CARR, ARCHITECT Name - Title

EXTERIOR WA	LL ELEMENT	MINIMUM FIRE-RESISTANCE RATING	MINIMUM FIRE SEPARATION DISTANCE	
	(Fire- resistance rated)	1 hour-tested in accordance with ASTM E 119 or UL 263 with exposure form both sides	< 5 feet	
Walls	(Not fire- resistance rated)	0 hours	≥5 feet	
	(Fire- resistance rated)	1 hour on the underside	≥ 2 feet to 5 feet	
Projections	(Not fire- resistance rated)	0 hours	5 feet	
	Not allowed	N/A	< 3 feet	
Openings in walls	25% maximum of wall area	0 hours	3 feet	
	Unlimited	0 hours	5 feet	
Donotrations	All	Comply with Section R317.3	< 5 feet	
Penetrations	All	None required	5 feet	

EXTERIOR WALL OPENINGS

NO DATE DESCRIPTION 8/25/17 STRUCTURAL 9/27/17 FOR PERMIT 11/29/17 PERMIT CORRECTIONS

COPYRIGHT: CARR WARNER ARCHITECTS. LTD. EXPRESSLY RESERVES ITS COMMON LAW COPYRIGHT AND OTHER PROPERTY RIGHTS IN THESE PLANS. THESE PLANS ARE

NOT TO BE REPRODUCED, CHANGED OR COPIED IN ANY FORM OR MANNER WHATSOEVER, NOR ARE THEY TO BE

ARCHITECTS, INC.

REVIEWED BY

ASSIGNED TO ANY THIRD PARTY, WITHOUT FIRST OBTAINING THE EXPRESSED WRITTEN PERMISSION AND CONSENT OF CARR WARNER

OWNER RELEASE: I HAVE REVIEWED THESE DRAWINGS FOR DESIGN INTENT AND HEREBY CERTIFY THAT THEY CONFORM IN

ALL RESPECTS TO MY DESIGN CRITERIA AND ARE APPROVED.

CONSULTANT DATE

CONTRACTOR DATE

ONTRACTOR SHALL VERIFY ALL EXISTING

ONDITIONS PRIOR TO PROCEEDING WITH

THESE DRAWINGS MAY HAVE BEEN REPRODUCED AT A SIZE DIFFERENTLY THAN ORIGINALLY DRAWN. OWNER AND ARCHITECT ASSUME NO RESPONSIBILITY FOR

USE OF INCORRECT SCALE.

STATE OF ILLINOIS PROFESSIONAL DESIGN FIRM LICENSE NO. 184-007277 EXP. DATE 4-30-2017

> ARCHITECTS 3711 N. Ravenswood Suite 104 Chicago Illinois 60613

f 773 477 6888 FARRELL HOUSE 204 W. SHORE DRIVE

p 773 477 9009

GREAT DIAMOND ISLAND PORTLAND, ME 04109 AMY FARRELL OWNER

DATE: 11.29.17