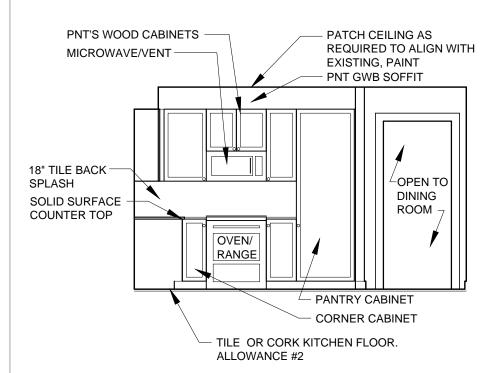
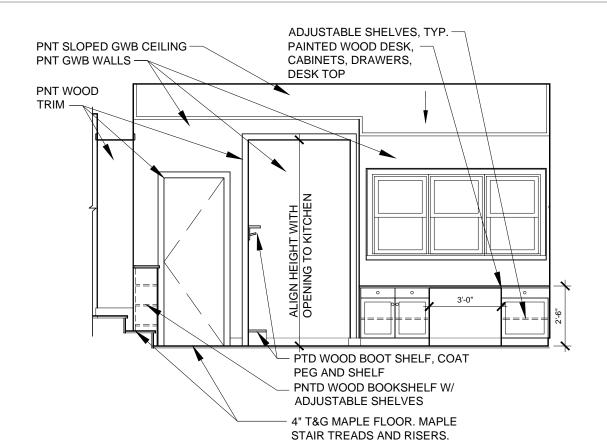
1 GREAT ROOM - WEST ELEVATION SCALE: 1/4" = 1'-0"



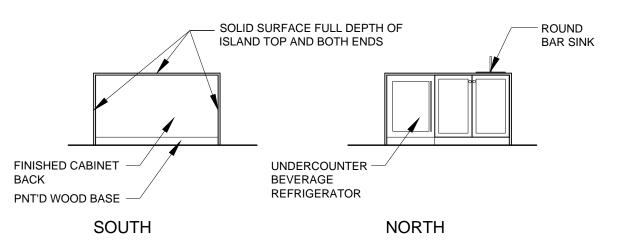


GREAT ROOM - SOUTH ELEVATION

GENERAL CABINETRY NOTES:

1. SELECTION/SIZE OF ALL APPLIANCES TO BE VERIFIED WITH OWNER.

2. LAYOUT AND DESIGN OF CABINETS TO BE VERIFIED WITH OWNER



3 KITCHEN - EAST ELEVATION

SCALE: 1/4" = 1'-0"



Linda Braley
44 Edwards St.
Portland, Maine 04102
Isbraley@yahoo.com
207.321.5060

TERIOR ELEVATIONS

PROJECT NAME:

BOURQUE RESIDENCE
PORTLAND MAINE

THIS DRAWING IS THE PROPERTY OF LINDA BRALEY AND IS NOT TO BE COPIED OR REPRODUCED IN PART OR Y PUŠOŽÍMOSTI Á JÃO ÖCIÓUCIŠOŸ

DATE OF ISSUE
March 20, 2014
DESCRIPTION

CONCEPTUAL SCALE

AS NOTED
PROJECT NUMBER
2013-0700

A-401