City of Portland, Mai	ne - Building or Use	Permit Application	n Permit No:	Issue Date:	CRU:	
389 Congress Street, 041					057 D034001	
Location of Construction: Owner Name:			Owner Address:		Phone:	
85 Gray St Delong, Patric		ck	85 Gray St			
Business Name: Contractor Name		e:	Contractor Address:	ontractor Address:		
		umbing & Heating	P.O. Box 255 Lyr	nan	2073245237	
Lessee/Buyer's Name Phone:			Permit Type:		Zone:	
			HVAC			
Past Use:	Proposed Use:		Permit Fee:	Cost of Work:	CEO District:	
Two Family		Two Family / Install natural gas Munchkin Contender MC 120		\$5,000.00	2	
				Approved	CTION:	
	neating unit if	n the basement.	NA	Denied Use Gr	roup: Type:	
				M.	aire has bars	
			_		/ 1/	
Proposed Project Description:	' O MO 1001	(' '4 '- 4b -				
Install natural gas Munchk basement	in Contender MC 120 hear	ting unit in the	Signature.	Signate		
OWELLELL			PEDESTRIAN ACTIVITIES DISTRI		C1 (P.3(D.)	
			Action Approv	red Approved 🎸	Conditions Denied	
			Signature:		Date:	
Permit Taken By:	nit Taken By: Date Applied For:		Zoning Approval			
gg	12/13/2010					
This permit application does not preclude the Applicant(s) from meeting applicable State and Federal Rules.		Special Zone or Revie	ews Zonir	ng Appeal	Historic Preservation	
		Shoreland	Variance	3	Not in District or Landma	
				1		
 Building permits do not include plumbing, septic or electrical work. 		Wetland	Miscella	neous	Does Not Require Review	
	oid if work is not started	Flood Zone	Condition	nal Use	Requires Review	
within six (6) months of the date of issuance. False information may invalidate a building permit and stop all work.				ļ		
		Subdivision	Subdivision Interpretation		Approved	
permit and stop att wo	t N.,			1		
		Site Plan	Approve	d	Approved w/Conditions	
DEDMIT	ICOLIED					
PERMIT I	ISSUED	Maj Minor MM	Denicd		Denied	
			D.	<u>f</u>	my exterior W	
DEC 1	5 2000	Date.	Date.	D	rate: regures A Se	
<i>DEG</i>	V 4 4			Υ (eview & App	
011						
City of Po	ortland					
		0000000				

CERTIFICATION

I hereby certify that I am the owner of record of the named property, or that the proposed work is authorized by the owner of record and that I have been authorized by the owner to make this application as his authorized agent and I agree to conform to all applicable laws of this jurisdiction. In addition, if a permit for work described in the application is issued, I certify that the code official's authorized representative shall have the authority to enter all areas covered by such permit at any reasonable hour to enforce the provision of the code(s) applicable to such permit.

shall have the authority to enter all areas covered by such p such permit.	ermit at any reasonable hour to	enforce the provision of the	he code(s) applicable to
SIGNATURE OF APPLICANT	ADDRESS	DATE	PHONE
RESPONSIBLE PERSON IN CHARGE OF WORK, TITLE		DATE	PHONE

City of Portland, Maine - Building or Use Permit			Permit No:	Date Applied For:	CBL:		
389 Congress Street, 04101 Te			4-8716	10-1510	12/13/2010	057	D034001
Location of Construction:	Owner Name:		70	Owner Address:		Phone:	
85 Gray St	Delong, Patrick	Delong, Patrick		85 Gray St			
Business Name:	Contractor Name:	Contractor Name:		Contractor Address:			
	Tim Davis Plumbing & Heating		3	P.O. Box 255 Lyman		(207)	324-5237
Lessee/Buyer's Name	Phone:		1	Permit Type:			
				HVAC			
Proposed Use:			Propose	d Project Description:			-
Two Family / Install natural gas N	Munchkin Contender MC 12	20	Install	natural gas Munchl	kin Contender MC 13	20 heati	ng unit in the
heating unit in the basement.			baseme	ent			
Dept: Zoning Status	s: Approved with Condition	ns Rev	viewer:	Marge Schmucka	l Approval Da	ite:	12/13/2010
Note:						Ok to l	Issue: 🗹
ANY exterior work requires a District.	separate review and approv	val thru H	istoric l	Preservation. This p	property is located w	ithin an	Historic
2) This is NOT an approval for a not limited to items such as st	•			-	• •	t includ	ing, but
This property shall remain a t approval.	wo family dwelling. Any ch	ange of u	se shall	require a separate p	permit application fo	r review	and and
4) This permit is being approved work.	l on the basis of plans submi	itted. Any	y deviat	tions shall require a	separate approval be	efore sta	irting that
Dept: Building Status	s: Approved with Condition	ns Rev	viewer:	Jonathan Rioux	Approval Da	ite:	12/15/2010
Note:						Ok to l	Issue: 🗸
1) Maintain proper setback(s) from	om property lines/buildings	and prope	er clean	ances from verticle			
b. akar arrangu(a) m	LL	F. sb.			- FO		0

Comments:

12/13/2010-mes: no receipt attached to permit. I asked Gayle to track it down.

2) The installation must comply with the State of Maine Gas Regulations.

3) HVAC system shall meet ASHRAE Standard 62.1-2007

12/13/2010-gg: Got the receipt it is with permit./gg

PERMIT ISSUED



APPLICATION FOR PERMIT HEATING OR POWER EQUIPMENT



DEC 15

	City of Portland
To the INSPECTOR OF BUILDINGS, PORTLAND, ME. The undersigned hereby applies for a permit to insta accordance with the Laws of Maine, the Building Code of the Location / CBL Society St. Name and address of owner of appliance Patrick Daniel Installer's name and address Tim Davis Role	Use of Building Residential Date 12/10/10 Hows 85 Bray ST POHIMOND MA
	Telephone 267- 324- 5237
Location of appliance: Basement	Type of Chimney: Masonry Lined Factory built
Type of Fuel: Gas Oil Solid	☐ Metal Factory Built U.L. Listing #
U.L. Approved Y Yes \(\) No	Type PVC UL# MH 18086
Will appliance be installed in accordance with the manufacture's CE installation instructions? X Yes No DEC 1	Type of Fuel Tank Oil Gas
Dept. of Build	ling Size pe Truchs Natural Gas
The Type of License of Installer:	Number of Tanks
☐ Master Plumber #	1
Solid Fuel #	Distance from Tank to Center of Flame feet.
□ Oil #	Cost of Work: \$_5,000.00
Other	Permit Fee: \$ 70.00
Approved	Approved with Conditions
Fire:	☐ See attached letter or requirement

Bldg.: _____ Signature of Installer

Ele.: _____

Ipspector's Signature

Date Approved

White - Inspection

Yellow - File

Pink - Applicant's

Gold - Assessor's Copy



Gas-fired Hot Water Circulating Heater

Installation Manual

- Installation
- Startup
- Maintenance
- Parts



When installing Models manufactured after July 7th, 2008, you will notice additional selections on the Installer Menu of the Control that will not apply to this unit. DO NOT CHANGE THESE FACTORY SETTINGS. Refer to the Control Program Reference Chart within this manual for selections that apply to this model.









HEAT TRANSFER PRODUCTS, INC.

A WARNING

This manual must only be used by a qualified heating installer/service technician. Read all instructions in this manual before installing. Perform steps in the order given. Failure to comply could result in severe personal injury, death or substantial property damage.

PART 3: PREPARE MUNCHKIN CONTENDER LOCATION (CONTINUED)

NOTICE

The Munchkin Contender Heater gas manifold and controls met safe lighting and other performance criteria when heater underwent tests specified in ANSI Z21.10.3 — latest edition.

BEFORE LOCATING THE MUNCHKIN CONTENDER

- 1. Check for nearby connection to:
 - System water piping
 - Venting connections
 - Gas supply piping
 - Electrical power
- 2. Check area around heater. Remove any combustible materials, gasoline and other flammable liquids.

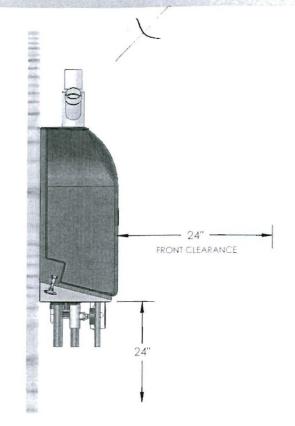
A WARNING

Failure to keep heater area clear and free of combustible materials, gasoline and other flammable liquids and vapors can result in severe personal injury, death or substantial property damage.

- The Munchkin Contender must be installed so that gas control system components are protected from dripping or spraying water or rain during operation or service.
- 4. If the new Munchkin Contender is to replace an existing heater, check for and correct any *existing* system problems such as:
 - System leaks.
 - Incorrectly-sized expansion tank.
 - Lack of freeze protection in heating water causing system and heater to freeze and leak.
 - Excessive glycol which will affect the heater system operation.

C. CLEARANCES FOR SERVICE ACCESS

1. See Figure 3-1 for recommended service clearances. If you do not provide minimum clearances shown, it might not be possible to service the heater without removing it from the space.



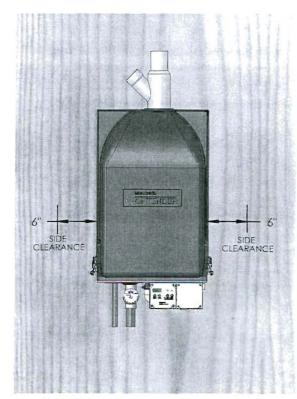


Figure 3-1: Clearances required

Location of exit terminals of mechanical draft and direct-vent venting systems.

(Reference: National Fuel Gas Code ANSI Z223.1/NFPA 54 2002).

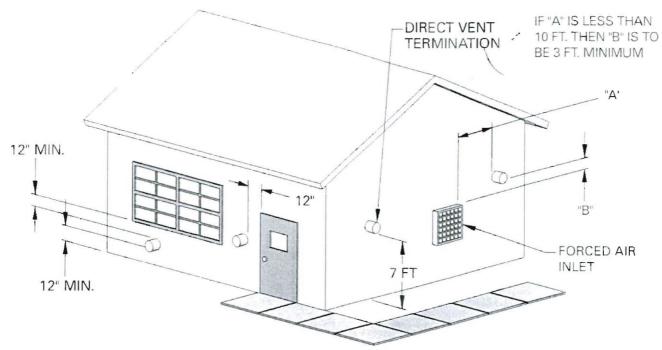


Fig. 7-1

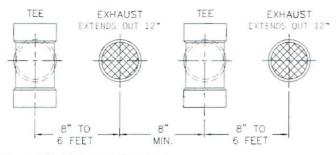


Fig. 7-2 Multiple Vent Spacing*

*Note: Exhaust must extend out 1 foot

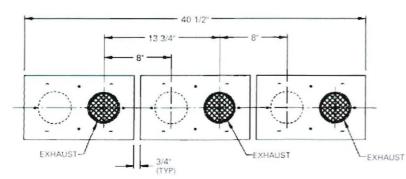


Figure 7-4: Multiple Heater Installations

I" MIN.

FROM WALL

Fig. 7-3 Multiple Stainless Steel Horizontal Vent Kit Installation - Front View



CITY OF PORTLAND, MAINE

Department of Building Inspections

Original Receipt

	1/2	Der 12	2010	115			
Received from	The Co	avis	Da Mey	>			
Location of Work	51	My D	10	1			
Cost of Construction	\$	Build	ing Fee:				
Permit Fee	\$		te Fee:				
	Certific		y Fee:				
10,00	49	.00	Total:				
Building (IL) _ Plun	nbing (I5)	Electrical (I2)	Site Plan (U2)				
Other DVAC		- ,					
CBL: 051 DO34							
Check #:	57	Total Coll	ected s 1/0.	<u>a</u>)			
		7		1			

No work is to be started until permit issued. Please keep original receipt for your records.

Taken by:

WHITE - Applicant's Copy YELLOW - Office Copy PINK - Permit Copy