











TEST location
 1- 20'x30'
 1- 20'x40'
 1- 12'x35'
 O - EXIT SIGN POSTED
 TEST IS 27'
 FROM SIDEWALK
 AND 33' FROM
 ROAD.

Welcome! For your and all of our patients' and visitors' health and safety, please:

- 
 No Smoking
except where permitted
- 
 No Cellular Phones
in patient care areas
- 
 No Latex Products
latex-free environment
- 
 In Case of Emergency
remain calm and exit

Key

-  Information
-  Telephone
-  Restrooms
-  Elevators
-  Cashier
-  Parking