WWM

YD

INVERT

JOINT

**KITCHEN** 

WELDED WIRE MESH

ZINC-COATED COPPER

**LEGEND** 

## **MATERIALS**

CONCRETE MASONRY UNIT

CONCRETE

BRICK

WOOD FRAMING

WOOD BLOCKING

PLYWOOD **GYPSUM BOARD** 

**BATT INSULATION** RIGID INSULATION

EXPANSION MATERIAL

FINISH WOOD

## **FIRE RATING**

2 HOUR RATED FIRE SEPARATION

1 HOUR RATED FIRE SEPARATION

► - - - - SMOKE PARTITION

## **SYMBOLS**

PLUMBING FIXTURE

BARRIER FREE FIXTURE

Name **ROOM NUMBER** 101

DOOR NUMBER

WINDOW TYPE; LETTER DESIGNATES EXTERIOR

BORROWED LITE TYPES; DESIGNATED BY NUMBER

FLOOR LEVEL CHANGE **BUILDING SECTION** 

WALL SECTION

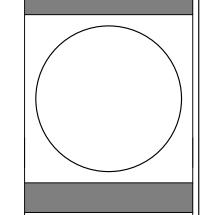
DETAIL REFERENCE

WALL OR ROOF TYPE REF A101 REFERENCE VERTICAL ELEVATION

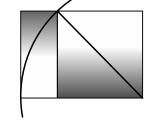
COLUMN CENTERLINE

STRE HGH 27


> IOVATIO REN EXTERIOR



WHIPPLE CALLENDER **ARCHITECTS** 



136 PLEASANT AVE. P 207.775.2696 F 207.775.3631 www.whipplecallender.com



CHECKED BY: JAD DRAWN BY: JAD/ CLBC

2/19/18

2017- 27 HIGH SHEET TITLE:

**GENERAL NOTES** 

**A0.1**