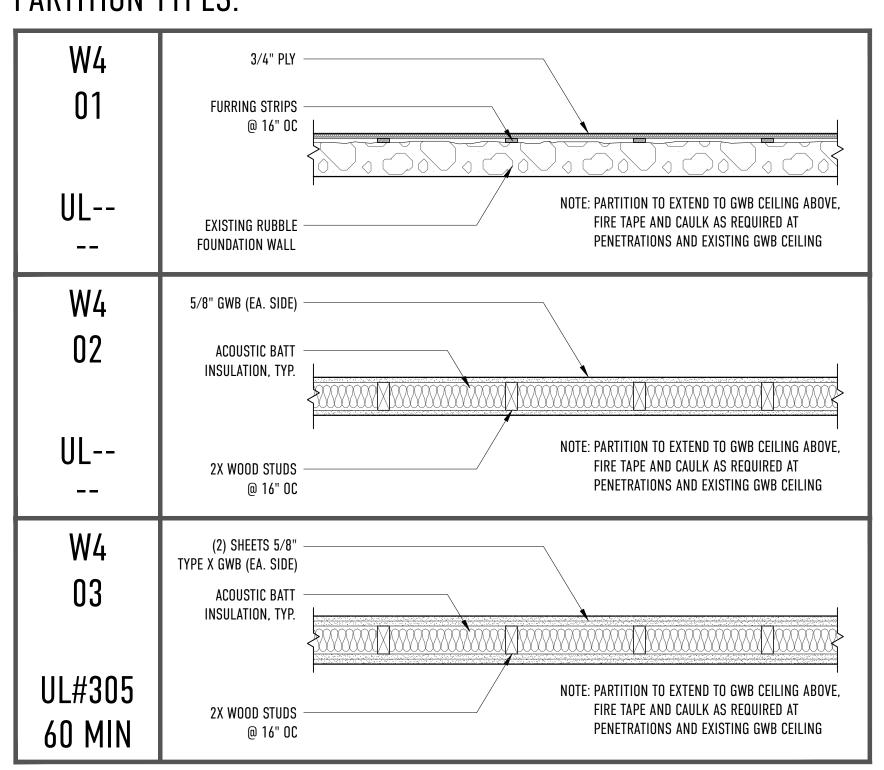
#### GENERAL NOTES:

- TYPE III CONSTRUCTION
- PER NFPA 6.1.4 OCCUPANCY CLASSIFICATION: DAY CARE
- INSTALL EXIT SIGNS ABOVE ALL EXTERIOR DOORS AND CORRESPONDING SIGNAGE IN HALLWAYS.
- INSTALL EMERGENCY LIGHTING AT ALL HALLWAYS AND EXIT AREAS PER NFPA.
- STAIRWAYS TO BE ENCLOSED IN 2 HR FIRE SEPARATION. 6. STO1 TO REMAIN WITH PARTIAL RECONFIGURATION,
  - EXISTING TREADS: 11"

EXISTING RISERS: 7 3/4" WIDTH: 3'-4 1/2"

EXISTING STAIR AND RECONFIGURED BOTTOM (2) STEPS TO MEET REQUIREMENTS PER NFPA TABLE 7.2.2.2.1.1(b) RECONFIGURED LANDING TO MEET REQUIREMENTS PER 7.2.2.3.2

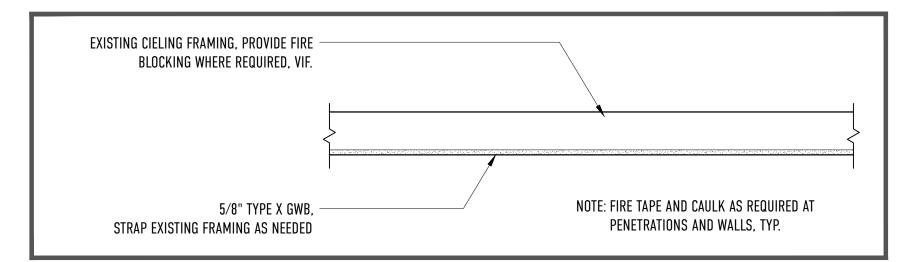
## PARTITION TYPES:



#### PARTITION NOTES:

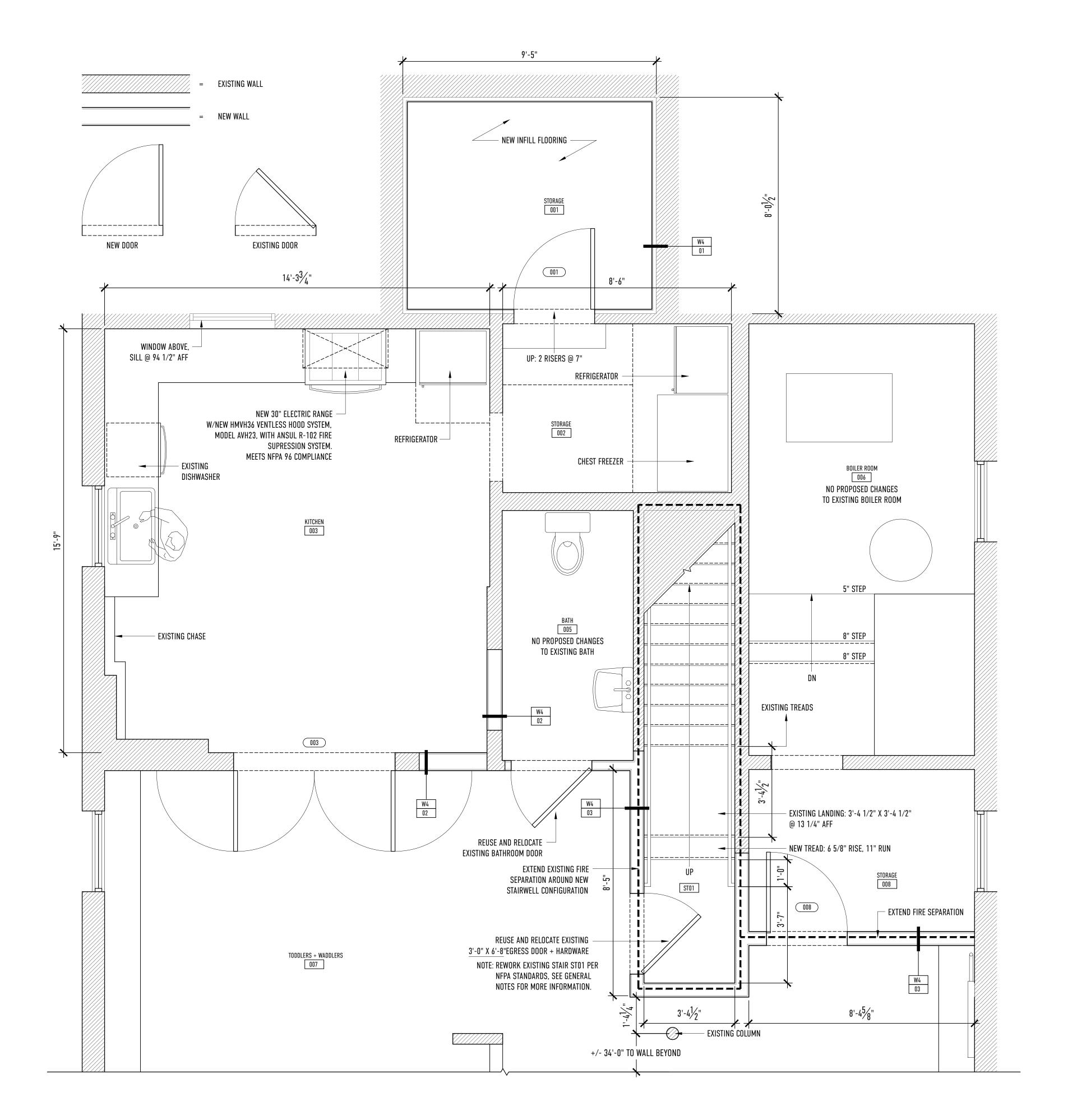
- REFER TO ROOM FINISH SCHEDULE FOR FINISH SURFACE TREATMENT AND CEILING HEIGHTS ASSOCIATED WITH PARTITIONS.
- PROVIDE WOOD BLOCKING BETWEEN ALL STUDS TO REINFORCE GWB WALLS AT THE FOLLOWING LOCATIONS:
- A | BEHIND ALL DOORS RECEIVING WALL MOUNTED BUMPERS (DOORS INDICATED AS SWING AGAINST WALL). B | AT ALL WALLS SCHEDULED TO RECEIVE WALL HUNG CABINETS. SHELVING, FIXTURES, ACCESSORY AND BASE CABINETS.
- STUD SPACING SHOWN ON PARTITION TYPES IS MINIMUM STANDARD.
- PROVIDE ACOUSTICAL SEALANT BENEATH ALL STUD RUNNERS AND AROUND ALL PENETRATIONS IN WALLS WITH SOUND BATTS.
- 5. ALL BATHROOMS, JANITOR CLOSETS & KITCHENS TO HAVE 5/8" MOISTURE RESISTANT GWB/AND OR TILE BACKER BOARD.

## TYPICAL CEILING ASSEMBLY:



# DOOR SCHEDULE:

|   |          |              |       | DOOR  |        |        |          |          |        |       |
|---|----------|--------------|-------|-------|--------|--------|----------|----------|--------|-------|
| MARK  | LOCATION | DESCRIPTION  | MODEL | WIDTH | HEIGHT | THICK  | MATERIAL | HARDWARE | RATING | NOTES |
| 001   | 001      | FLUSH        | TBD   | 3'-0" | 6'-8"  | 1 3/8" | HDF      | PRIVACY  |        |       |
| 003   | 003      | FLUSH-PAIRED | TBD   | 6'-0" | 6'-8"  | 1 3/8" | HDF      | PRIVACY  |        |       |
| 007   | 007      | FULSH        | TBD   | 3'-0" | 6'-8"  | 1 3/8" | HDF      | PRIVACY  |        |       |
|   |          |              |       |       |        |        |          |          |        |       |
| NOTES:  |          |              |       |       |        |        |          |          |        |       |
| 1. GENERAL CONTRACTOR SHALL CONFIRM ALL JAMB DEPTH DIMENSIONS PRIOR TO PLACING THE DOOR ORDER.          |          |              |       |       |        |        |          |          |        |       |
| 2. ALL GLASS TO BE TEMPERED AS REQUIRED BY CODE.  |          |              |       |       |        |        |          |          |        |       |
| 3. CONFIRM CLEAR OPENING DIMENSIONS AT ALL EXISTING EGRESS DOORS. VERIFY THEY MEET ANY ADA REQUIREMENTS |          |              |       |       |        |        |          |          |        |       |





LAN

FLOOR

PROPOSED

10

 $\triangleleft$ 

DATE OF ISSUE:
JANUARY 9, 2018
ISSUED FOR:
PERMIT DOCUMENTS

PROJECT NAME:
YOUTH & FAMILY OUTREACH
331 CUMBERLAND AVENUE
PORTLAND, MAINE 04101

PROPOSED FLOOR PLAN