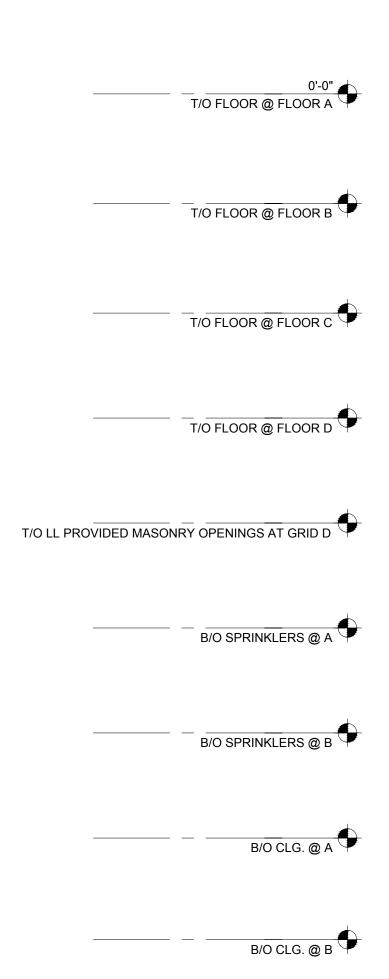
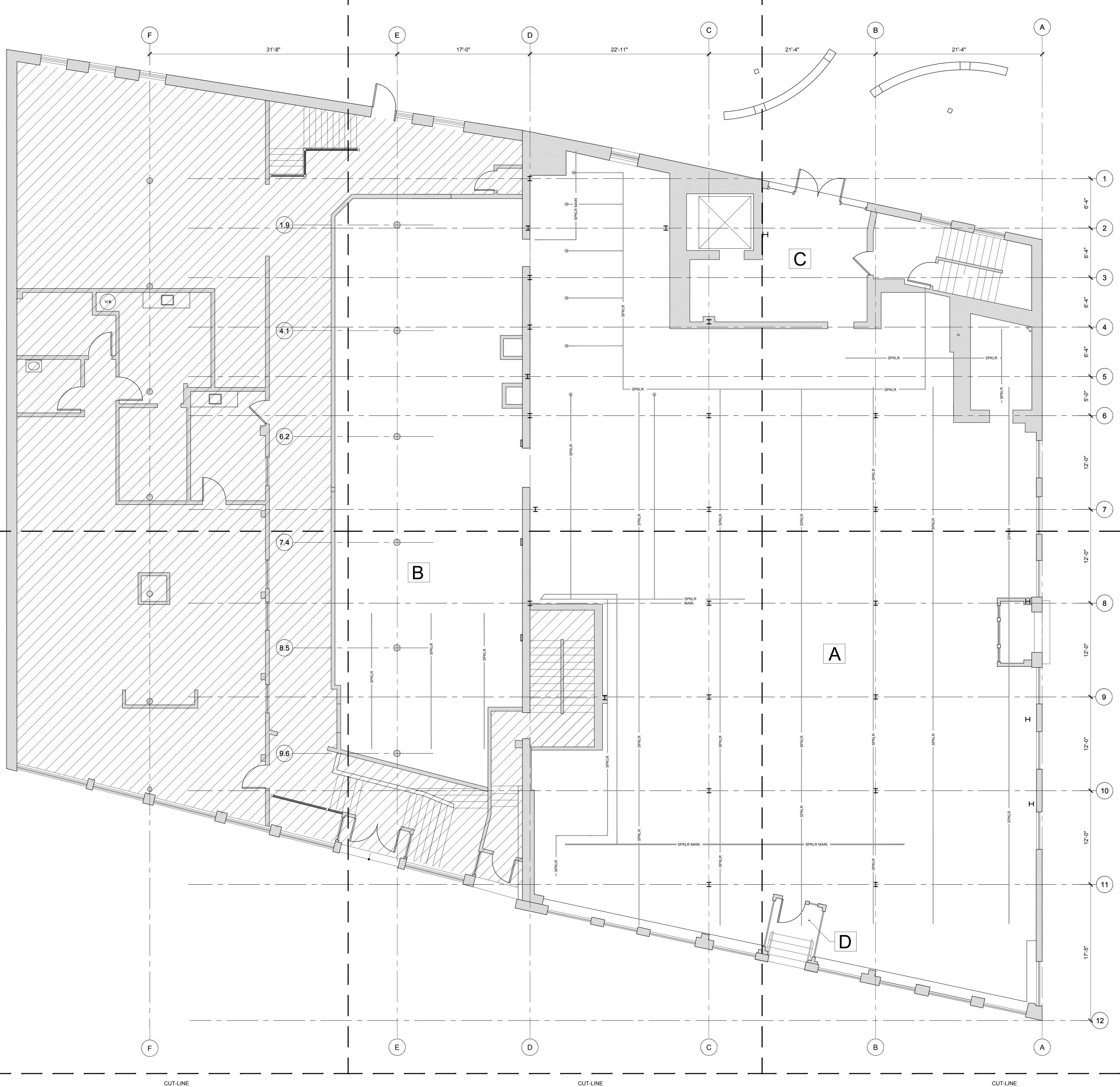
FIELD VERIFICATION NOTES


- 1. G.C. TO FIELD VERIFY THE INTERIOR SPACE DIMENSIONS.
- USE THE PLAN FOR ALL DIMENSIONS AND NOTES
 CUT OUT THE VERIFY SPACE PLAN (6) 8-1/2" X 11" PLANS AND FAX (OR SCAN AND EMAIL) TO U.O.I. CONSTRUCTION MANAGER WITHIN 48 HOURS OF ARRIVING ON
- SITE. MARK GRID LINE LETTERS ON EACH SEPARATE SHEET
- USE THE ELEVATION SYMBOLS TO VERIFY EXISTING HEIGHTS WITHIN THE SPACE
 FIELD VERIFY THAT WINDOW FILM/PAPER IS ON THE INTERIOR SIDE OF ALL WINDOWS.







CUT-LINE



ARCHITECTS I hereby certify that this plan, specification, or report was prepared by me or under my direct supervision and that I am a duly Licensed Architect under the laws of the State of Maine.

Print Name: Sean M. Wagner, AIA

Date: 08-01-2014 License # : ARC4112

NewStudio Architecture 4431 Lake Avenue South White Bear Lake, MN 55110 p: 651.207.5527 f: 651.207.8247

ANT H R O P O L O G I E 60 Pearl Street Portland, ME 04101

DRAWN BY: BH CHECKED BY: SMW NSA PROJECT NUMBER: 2013-99 PROJECT PHASE: CD

ISSUE / DATE:

100% CHECKSET **BID/PERMIT**

07-11-2014 08-01-2014

REVISION :

SHEET TITLE : FIELD VERIFICATION PLAN

FV100

SHEET NO :

N