



Features

- · Single module with dual contact monitoring inputs
- Two (2) Class B or one (1) Class A monitoring inputs
- · SLC Class A, Class X & Class B
- Mounts in a standard 4" or double gang box
- Wiring terminals accessible when mounted in box
- · All wiring terminals accept 22 to 12 AWG
- · Product includes a 5 year warranty

NOTE: This addressable module does not support 2-wire smoke detectors.



Description

The PAD100-DIM uses one (1) SLC loop address when monitoring two (2) Class B circuits or one (1) Class A circuit. The module mounts on either a 4" square or double gang box. The module is capable of monitoring two (2) separate class B circuits making it ideal for monitoring sprinkler waterflow and valve tamper switches when they are located in the same proximity. The PAD100-DIM includes one red LED to indicate the module's status. In normal condition, the LED flashes when the device is being polled by the control panel. When an input is activated, the LED will flash at a fast rate.

Application

The PAD100-DIM is compatible with Potter's IPA series addressable fire alarm control panels. The PAD100-DIM is an interface module used to monitor dry contact devices such as sprinkler waterflow, valve tamper switches, or conventional pull stations. The module is capable of monitoring two separate Class B or one Class A circuits.

Setting the Address

Each addressable SLC device must be assigned an address. The address is set using the DIP switch located on the PAD100-DIM. When the PAD100- DIM is used to monitor two individual Class B circuits a single device address is assigned, each input is then identified as a sub-point of the module address. For example, if the address number is assigned as "8", the first input will be "8.1" and the second input will be "8.2".

Before connecting a device to the SLC loop, take the following precautions to prevent potential damage to the panel or device:

- 1. Power to the device is removed.
- 2. Field wiring is correctly installed.
- 3. Field wiring has no open or short circuits.

Technical Specifications

- Солинови оросиновио		
Operating Voltage	24.0V	
Max SLC Standby Current	240μΑ	
Max SLC Alarm Current	240μΑ	
Max Wiring Resistance of IDC	100 Ω	
Max Wiring Capacitance of IDC	1μF	
EOL Resistor	5.1Κ Ω	
Operating Temperature Range	32 to 120°F (0 to 49°C)	
Operating Humidity Range	0 to 93% (non-condensing)	
Max no. of Module Per Loop	127 units	
Dimensions	4.17" (106mm)L × 4.17" (106mm)W × 1.14" (29mm)D	
Mounting Options	Standard 4" Square or Double Gang Box	
Shipping Weight	0.6 lbs	

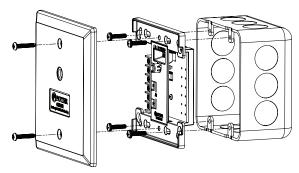




Dual Input Module

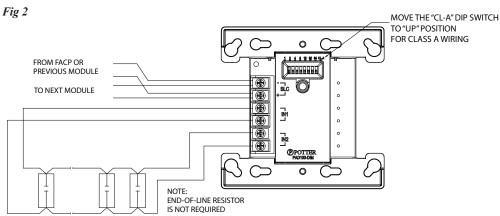
Installation Using Compatible Electrical Box

Fig 1

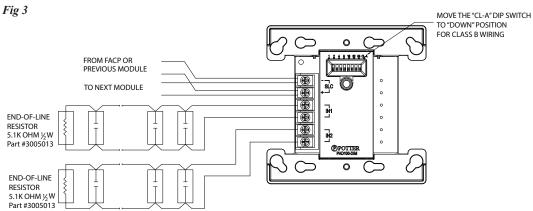


Wiring Diagrams

PAD100-DIM With One Class A Circuit



PAD100-DIM With Two Class B Circuits



Ordering Information

Model	Description	Stock No.
PAD100-DIM	Dual Input Module	3992703

Potter Electric Signal Company, LLC

St. Louis, MO

Phone: 800-325-3936

www.pottersignal.com