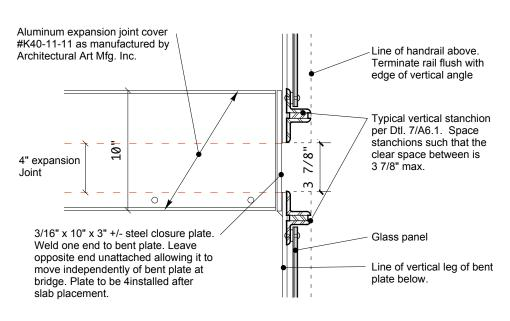
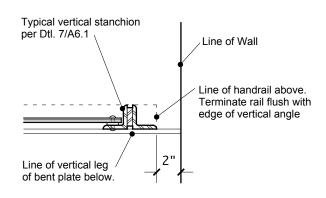


TYPICAL PLAN VIEW RAIL DETAIL FOR 90° CORNER @ EXPANSION JT

TYPICAL PLAN VIEW 90° INSIDE CORNER RAIL DETAIL





TYPICAL PLAN VIEW RAIL TERMINATION DETAIL

TYPICAL PLAN VIEW RAIL DETAIL @ EXPANSION JT

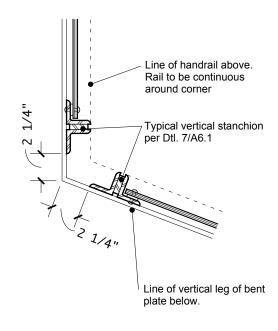
PAGE 1 OF 2

WINTON SCOTT ARCHITECTS, PA 5 Milk Street Portland, Maine 04101 207 774 4811

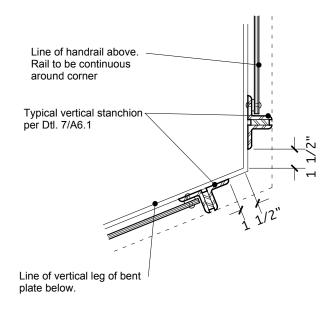
POWER PAY OFFICE FIT-UP

Reference Drawing: FIRST FLOOR PLAN A1.1

ASK 19
July 7, 2009



INSIDE CORNER



OUTSIDE CORNER

TYPICAL PLAN VIEW NON-90° CORNER RAIL DETAILS

PAGE 2 OF 2