Form # P 04

Department Name

DISPLAY THIS CARD ON PRINCIPAL FRONTAGE OF WORK CITY OF PORTLAND

Please Read	III OF FORTLA	AND
Application And Notes, If Any, Attached	PERMIT	Permit Number: 050751
This is to certify that Grondin Frank /Mainla	and Straires, Inc	DEDMIT LEGILEN
has permission to4 unit, 4 story Condom	ninium F (VI) P	DOZOV 7 9 A SIMINAZOVED
AT 56 Wilson St		003 N009001 SEP 2 1 2005
provided that the person or pers		ting this permit shall comply with all es of the City of Portland requisting
of the provisions of the Statutes the construction, maintenance a	s of I line and of the same ance and use of buildings and success	ures, and of the application on file in
this department.		
Apply to Public Works for street line and grade if nature of work requires such information.	N fication inspect in must generally and with permission procuply rethis I ding or it thereoder and or of the NOTICE IS REQUIRED.	A certificate of occupancy must be procured by owner before this building or part thereof is occupied.
7	1-21:	
Appeal Board	. (11 1 1 1 1 1 1 1
Other	(Jun 1 Jun 1

PENALTY FOR REMOVING THIS CARD

į

City of Portland, Main	U			PER Pate	TISSUED 003	N009001
389 Congress Street, 0410	<u> </u>	, rax: (207) 874-87	Owner Address:	<u> </u>	Phone:	
Location of Construction:)wner Name:	CHECKLO	11A BARTLET	DDAPR 1	4 2000 Prione:	
56 WILSON ST	WILSON HEI				Phone	
Business Name:	Contractor Name		Contractor Addres	1	1 F	575207
(The Hearth Do	octor	64 Town Farm	Road Gray	F 75 TI A 78/0-	575397
Lessee/Buyer's Name	'hone:		Permit Type:	and the second s		Zone:
Past Use:	Proposed Use:		Permit Fee:	Cost of Wor	k: CEO Distri	ct:
4 Unit Condo		install 4 Regency	\$111.00	\$9,89	90.00	
	P36D Astro Ca	ap Direct vent	FIRE DEPT:	Approved Denied	INSPECTION: Use Group	Туре
			TO NSP	A 54	Shite	gas
Proposed Project Description:						
install 4 Regency P36D Astr	ro Cap Direct vent		Signature:		Signature:	/
			PEDESTRIAN AC	TIVITIES DIS	TRICT (P.A.D.)	'
			Action: App	roved Ap	proved w/Conditions	Denied
	_		Signature:		Date:	
Permit Taken By: Idobson	Date Applied For: 03/24/2006		Zonii	ng Approva		
1. This permit application	does not preclude the	Special Zone or Rev	iews Zo	ning Appeal	Historic	Preservation
Applicant(s) from meeti Federal Rules.		Shoreland	☐ Varia	nce	Oot in I	District or Landmarl
Building permits do not septic or electrical work		☐ Wetland	Misco	ellaneous	Does No	ot Require Review
3. Building permits are voi within six (6) months of	id if work is not started	Flood Zone	Cond	itional Us	Require	es Review
False information may i permit and stop all work	_	Subdivision	☐ Interp	oretation	Approve	ed
		Sitt Plan	Appr	oved	Approve	ed w/Conditions
		Maj Minor MI	M Denie	ed	_ Denied	Lake .
		Date: 4 10 04	Date:		Date: 5//	12/00
I hereby certify that I am the I have been authorized by the jurisdiction. In addition, if a shall have the authority to entsuch permit.	e owner to make this appli permit for work describe	ication as his authorized in the application is	the proposed work ed agent and I agre issued, I certify th	ee to conform at the code of	to all applicable l ficial's authorized	aws of this representative
SIGNATURE OF APPLICANT		ADDRE	SS	DATE	3	PHONE

RESPONSIBLE PERSON IN CHAKGE OF WORK, TITLE

DATE

PHONE

FILL IN AND SIGN WITH INK



APPLICATION FOR PERMIT HEATING OR POWER EQUIPMENT

		ana cradinancinga habi da an an sarang hikundung sagawang
ſ,	Lagraniana Lagrania Lagrania	ISSUED

accordance with the Laws of Maine, the Building Code of the	
Location/CBL Slow: Isch	Use of Building 4 Curts Date 3.37.00
Name and address of owner of appliance MAINLAND 5TR	LUCTURE
WEST BROOK ME	
Installer's name and address THE HEARTH DOCTOR	
GRA1. ME 04034	Telephone 201 657 5397
Location of appliance: O Basement	Type of Chimney: Masonry Lined Factory built
Type of Fuel: Gas O Oil Golid	☐ Metal Factory Built U.L. Listing #
U.L. Approved ✓ Yes O No	Direct Vent Type A3720 CAP Type A3720 CAP
Will appliance be installed in accordance with the manufacture's installation instructions? ✓ Yes □ No	Type of Fuel Tank Oil Gas OFFICITION OF
IF <u>NO</u> Explain:	Size of Tank
The Type of License of Installer:	Number of Tarks
☐ Master Plumber #	
□ Solid Fuel #	Distance from Tank to Center of Flame feet.
□ Oil #	Cost of Work: S 9,890.03
☐ Other	Cost of Work: $\$ 9,890.03$ Permit Fee: $\$ 11000$
Approved Fire: Ele:	Approved with Conditions See attached letter or requirement

White - Inspection

Bldg.:

Signature of Installer

Yellow - File

Pink - Applicant's

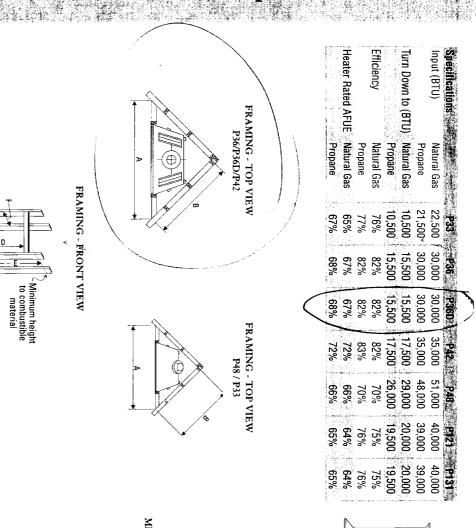
Gold - Assessor's Copy

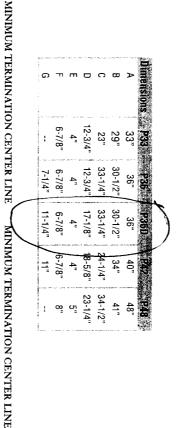
Date Approved

Inspector's Signature



Panorama™ Gas Fireplaces





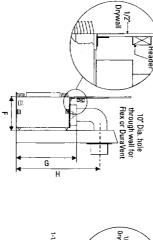
E (Dia. Int.). F (Dia. Ext.)

F (Dia. Ext.)

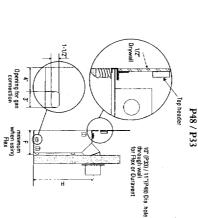
P36/P36D/P42

E (Dia. Int.)

P33/P48



P36/P36D/P42



and the second of the second o	The state of the state of
1 7	Đ
47-1/2" 49-1/2" 26-1/4"	48-1/2"
47-7/8" 19"	40-1/4"
46" 12-3/4"	36-1/4"
37-1/4" 46-1/2" 17-3/8"	36-1/4"
46" 12-3/4"	36-1/4*
46-1/2" 17-3/8"	36-1/4"
31-3/4" 31-7/8" 12-3/4"	33-1/4"
31-3/4" 35-7/8" 12-3/4" 33-1/4"	33-1/4"
The front face of the fireplace must be made of non combustible material including fram	ding fram-
3 8 8 7 7 8 7 8	26-1/4" 48-1/2" 19" 40-1/4" 12-3/4" 36-1/4" 17-3/8" 36-1/4" 12-3/4" 36-1/4" 17-3/8" 36-1/4" 17-3/8" 36-1/4" 17-3/8" 36-1/4" 17-3/8" 33-1/4" 33-1/4" 33-1/4"

P42

형

35-5/8"

40-1/2" 40-1/2" 43

P36 Deep

P36 Barcelona*

P33 (Flex venting) P36 Barcelona Deep

P33 (Simpson Dura-Vent)

16-1/2"

17-1/8" 12-3/4"

> 40-1/2" 40-1/2"

12-3/4* 17-1/8" 12-3/4"

NOTE: For vertical venting please see manual

P48 26-1/4"

MINIMUM TERMINATION CENTER LINE

All products tested to the following standards: GRAVITY DIRECT VENT WALL FURNACE TESTED AND APPROVED FOR U.S.A AND CANADA TO: CAN/CGA-2.17-M91, (ANSI Z21.88b-1999/CSA

Part no. spec sheet US: 944-117 NOTE: All product specifications are subject to change without notice. Before installing refer to the relevant product manual for full and up to date information.



P36/P36D

TO STATE OF THE ST

43-15/16" | 36-1/32" 40-3/16" 37

1-5/8"

Width 25" minus 2 times finish material

Width 26" minus 1 times finish material Depth 45" minus 1 time the finish material

Width 26' minus I times finish material Depth 45' minus I time the finish material

46-3/4

32-5/8"

1-5/8"

FULL SCREEN DOOR DIMENSIONS

'anorarna™ Gas

FULL SCREEN DOORS

12" Mantel 5-1/2" Mant 7-1/2" Mantel ♣ Drywall Top nailing strip Top standoffs

MANTEL CLEARANCES - SIDE VIEW

Control of the contro	On the state of th	STATE STATE OF THE PARTY OF THE	School - September 5	A CONTRACTOR	0 1
P48	41	5	1	ō	00
P42	32-1/4"	14"	10"	;	7"
P36 Flush	30-1/2"	14"	10"	!	7"
P36 Bay	30-1/2"	13"	10"		7,1
P36 Deep Flush	30-1/2"	14"	10"		7"
P36 Deep Bay	30-1/2"	13	10"	+	7"
P36 Barcelona	30-1/2"	17"	12"	1	ထူ
P36 Barcelona Deep	30-1/2"	17"	12"	1	œ
P33	29"	1	9	;	7"
P121	36"	7"	1	1	ယ္ဒ
D131	36	7"		;	ယ္ဒ

P121

46-1/4" 44-1/2"

4-3/4" 4-3/4"

နှ

43-1/2

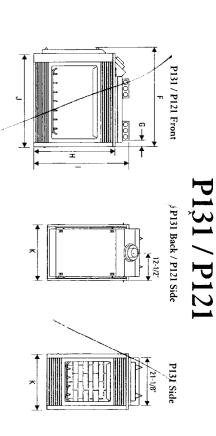
43-1/2" 26-13/16"

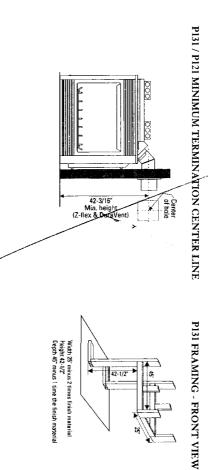
41-1/2

25" 25"

P121LC/RC 46-1/4"

fireplace. Please allow appropriate space for center positioning. Note: For P121 there is a 23/4" vent heat shield on the vent end of the





P121 FRAMINO - FRONT VIEW

RIGHT []

LEFT

P121 FRAMINO - CORNER VIEW

42-1/2

© 2005 FPI Fireplace Products International Ltd. Regency, Panorama, Heat Wave, Heat Release, AstroCap and FireGenie are registered or proprietary trademarks of FPI Fireplace Products International Ltd. All rights reserved. Printed in Canada (05/05)


No Chimmey? Vo Problem!

wood samples. Here's how it's done:

enjoy an exceptional full fireplace, while others are still looking at brick and

simple, because you no longer need a chimney! In just a few hours you can


with the Regency® Instant Fireplace. Enjoying a beautiful new fireplace is Imagine a fireplace in your favorite spot and it can be done as easy as 1, 2, 3



pragine a spot in your home where Tor remain moments. on would enjoy cozy family gather-

Style 1 Cabinet

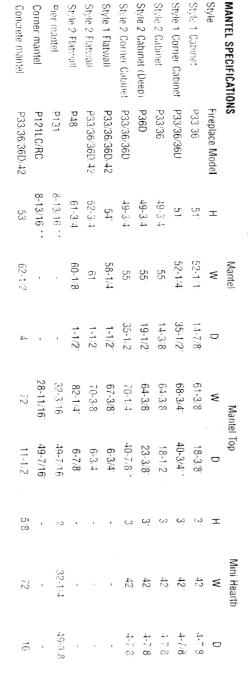
Style 2 Cabinet




Choose from a wide range of Regency Panorama Europlaces and accessories. SOLAL VIREDIACE



many completely finished mantel Finish your fireplace with one o designed specifically for your Regency PICK THE PERFECT MAYLES





VENT PROTRUSION. Ð

Height does not include 4' tile surround Depth from rear corner to front centre.

Concrete mantel

Corner mantel Pier mantel Style 2 Flatwall Style 2 Flatwall Style 1 Flatwall

