DISPLAY THIS CARD ON PRINCIPAL FRONTAGE OF WORK



CITY OF PORTLAND BUILDING PERMIT



This is to certify that

Located at

ALWARD AMY E /Mcdonald, Mike Heating Service LLC

12 VESPER ST

PERMIT ID: 2013-00002

CBL: 003 K006001

has permission to Install Gas stove and piping.

provided that the person or persons, firm or corporation accepting this permit shall comply with all of the provisions of the Statues of Maine and of the Ordinances of the City of Portland regulating the construction, maintenance and use of the buildings and structures, and of the application on file in the department.

Notification of inspection and written permission procured before this building or part thereof is lathed or otherwise clsoed-in. 48 HOUR NOTICE IS REQUIRED.

A final inspection must be completed by owner before this building or part thereof is occupied. If a certificate of occupancy is required, it must be procured prior to occupancy.

Fire Prevention Officer

Code Enforcement Officer / Plan Reviewer

THIS CARD MUST BE POSTED ON THE STREET SIDE OF THE PROPERTY
THERE IS A PENALTY FOR REMOVING THIS CARD

BUILDING PERMIT INSPECTION PROCEDURES Please call 874-8703 (ONLY)

or email: buildinginspections@portlandmaine.gov

With the issuance of this permit, the owner, builder or their designee is required to provide adequate notice to the city of Portland Inspections Services for the following inspections. Appointments must be requested 48 to 72 hours in advance of the required inspection. The inspection date will need to be confirmed by this office.

- Please read the conditions of approval that is attached to this permit!! Contact this office if you have any questions.
- Permits expire in 6 months. If the project is not started or ceases for 6 months.
- If the inspection requirements are not followed as stated below additional fees may be incurred due to the issuance of a "Stop Work Order" and subsequent release to continue.

REQUIRED INSPECTIONS:

Close-in/Elec./Plmb./Framing Final Inspection

The project cannot move to the next phase prior to the required inspection and approval to continue, REGARDLESS OF THE NOTICE OF CIRCUMSTANCES.

IF THE PERMIT REQUIRES A CERTIFICATE OF OCCUPANCY, IT MUST BE PAID FOR AND ISSUED TO THE OWNER OR DESIGNEE BEFORE THE SPACE MAY BE OCCUPIED.

| City of Portland, Maine - Buil | lding or Use Permit | | Permit No: | Date Applied For: | CBL: | |
|---|------------------------------|-----------|----------------------|-------------------|------------|-----------------|
| 389 Congress Street, 04101 Tel: (| 207) 874-8703, Fax: (207) 87 | 74-8716 | 201300002 | 01/02/2013 | 003 K00 |)6001 |
| Location of Construction: | Owner Name: | 0 | wner Address: | | Phone: | |
| 12 VESPER ST | ALWARD AMY E | 9 | 5 OCEAN ST | | | |
| Business Name: | Contractor Name: | C | ontractor Address: | | Phone | |
| | Mcdonald, Mike Heating Servi | ice LL 1 | 60 Fellow Street S | South Portland | (207) 318- | 7079 |
| Lessee/Buyer's Name | Phone: | Pe | ermit Type: | | | |
| | |] | HVAC | | | |
| Proposed Use: | | Proposed | Project Description: | | | |
| Single Family | | Install C | Gas stove and pipir | ng. | | |
| Dept: Zoning Status: A | approved Re | viewer: | Marge Schmucka | | te: 01/0 | 04/2013 e: 🗸 |
| Dept: Building Status: A | approved w/Conditions Re | viewer: | Jon Rioux | Approval Da | te: 01/0 | 9/2013 |
| The installation must comply with Separate permits are required for and fuel tanks. Separate plans ma | | | | | | |

| City of Portland, Maine | e - Building or Use | Permit Applica | tion | Permit No: | Issue Date | ž: | CBL: |
|--|---|---|--------------------------|--|------------------------------|------------------------------|-------------------------------|
| 389 Congress Street, 04101 | Tel: (207) 874-8703 | , Fax: (207) 874- | 8716 | 2013-00002 | | | 003 K006001 |
| Location of Construction: 12 VESPER ST | Owner Name: ALWARD AM | AV F | | r Address: OCEAN ST SO | ITH PORT | I AND | Phone: |
| 12 VESFER ST | ALWARDAN | MI L | | 04106 | OTHTORI | LAND, | |
| Business Name: | Contractor Name | : | Contr | actor Address: | | | Phone |
| | Mcdonald, Mi | ke Heating | 160 | Fellow Street Se | outh Portlar | nd ME | (207) 318-7079 |
| | Service LLC | Ö | 0410 | | | | |
| Lessee/Buyer's Name | Phone: | | Permi | it Type: | | | Zone: R6 |
| Past Use: | Proposed Use: | | | nit Fee: | Cost of Wo | rk: | CEO District: |
| Single Family | Single Family | | | \$30.00 | 5 | \$1,000.00 | 1 |
| | | | FIRE | DEPT: | Approved | INSPECT | ION: |
| | | | | | | Use Group | rype: |
| | | • | | L | Denied | | n HVAC |
| | | | | L | N/A | ME | Gas Kegg |
| Proposed Project Description: | | | 1 | | | / AU | Gas Ress HVAC BEC)/P |
| Install Gas stove and piping. | | | Signa | ture: | | Signature: | /// |
| | | • | PEDE | ESTRIAN ACTIVI | TIES DISTR | ICT (P.A.D.) | 7 |
| | | | A | ction: Appro | ved Ap | proved w/Co | nditions |
| Permit Taken By: | Date Applied For: | | S | ignature: | | | ate: |
| bjs | 01/02/2013 | | | Zoning | g Approv | al | |
| This permit application d | loes not preclude the | Special Zone or | Reviews | Zoni | ng Appeal | | Historic Preservation |
| Applicant(s) from meetin Federal Rules. | • | Shoreland | | ☐ Varianc | ee | | Not in District or Landmark |
| Building permits do not is septic or electrical work. | include plumbing, | Wetland | | ☐ Miscell | aneous | | Does Not Require Review |
| 3. Building permits are voice within six (6) months of | the date of issuance. | ☐ Flood Zone | | Condition | onal Use | | Requires Review |
| False information may in permit and stop all work. | _ | Subdivision | | ☐ Interpre | tation | | Approved |
| | | Site Plan | | ☐ Approve | ed | | Approved w/Conditions |
| | | Maj Minor | мм | ☐ Denied | | | Denied |
| | | Date: | 13 | Date: | | Date: | |
| I hereby certify that I am the of that I have been authorized by this jurisdiction. In addition, is representative shall have the a code(s) applicable to such performs. | the owner to make this a f a permit for work desc uthority to enter all areas | application as his a ribed in the applica | nat the puthorization is | oroposed work is ed agent and I as issued, I certify | gree to cont that the cod | form to all le official's | applicable laws of authorized |
| SIGNATURE OF APPLICANT | | ADD | RESS | | DATE | 3 | PHONE |
| | | | | | | | |

DATE

PHONE

RESPONSIBLE PERSON IN CHARGE OF WORK, TITLE



APPLICATION FOR PERMIT HEATING OR POWER EQUIPMENT

| | | l |
|--|--|---|
| | | ı |
| | | l |
| | | ı |
| | | l |
| | | ı |

To the INSPECTOR OF BUILDINGS, PORTLAND, ME.

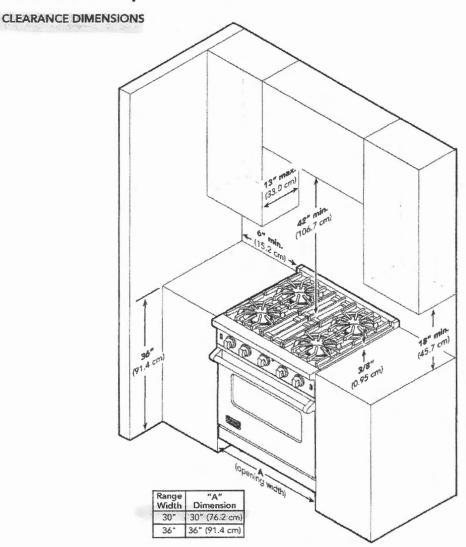
| The undersigned hereby applies for a permit to insta- accordance with the Laws of Maine, the Building Code of th | e City of Portland, and the following specifications: |
|--|--|
| Location / CBL 12 Vesper St Portland Name and address of owner of appliance Amy Alward Me. | 12 Vesper St Portland |
| Installer's name and address Mike McDoold Has St So, Youtland Me. 04106 | Telephone 318-7079 |
| Location of appliance: Basement Floor grad Auic Roof | Type of Chimney: Masonry Lined Factory built |
| Type of Fuel: Gas Oil Solid Appliance Name: What pool Viking | ☐ Metal Factory Built U.L. Listing # ☐ Direct Vent |
| Will appliance be installed in accordance with the manufacture's installation instructions? If Yes Store No Gas Piping IF NO Explain: The Horton Constant of the Constant of t | Type UL# Type of Fuel Tank Oil Gas Size of Tank |
| The Type of License of Installer: Master Plumber # | Number of Tanks Distance from Tank to Center of Flame feet. Cost of Work: \$ \$ 00.00 Permit Fee: \$ 30 |
| Approved Fire: Ele.: Bldg.: | Approved with Conditions See attached letter or requirement |
| Signature of Installer Males W. Jack | Inspector's Signature Date Approved ink - Applicant's Gold - Assessor's Copy |



Professional Custom Series Freestanding Gas 30"/36"W. Open Burner Range



Dimensions & Specifications



Minimum clearances from adjacent combustible construction

- · Cooking surface and below, i.e., 36" (91.4 cm) and below
 - o Sides-0"
 - o Rear-1" with backguard or highshelf: 0" with island trim and non-combustible rear wall; 6" (15.2 cm) with island trim and combustible rear wall
- o Top grate support—36" (91.4 cm)
- · Above cooking surface, i.e., above 36" (91.4 cm)
 - o Sides—6" (15.2 cm)
- o Within 6" (15.2 cm) side clearance, wall cabinets no deeper than 13" (33.0 cm) must be minimum 18" (45.7 cm) above cooking surface

- o Wall cabinets directly above product must be minimum 42" (106.7 cm) for sealed top burners above cooking surface
- · Use range only with factory supplied
- 1. This range may be installed directly adjacent to existing 36" (91.4 cm) high base cabinets. Important: The top grate support must be 3/8" (0.95 cm) above the adjacent base cabinet countertop. This may be accomplished by raising the unit using the adjustment spindles on the legs.
- 2. The range cannot be installed directly adjacent to sidewalls, tall cabinets, tall appliances, or other side vertical surfaces above 36" (91.4 cm) high.

- There must be a minimum of 6" (15.2 cm) side clearance from the range to such combustible surfaces above the 36" (91.4 cm) counter height.
- 3. Within the 6" (15.2 cm) side clearance to combustible vertical surfaces above 36" (91.4 cm), the maximum wall cabinet depth must be 13" (33.0 cm) and wall cabinets within this 6" (15.2 cm) side clearance must be 18" (45.7 cm) above the 36" (91.4 cm) high countertop.
- 4. Wall cabinets above the range must be a minimum of 42" (106.7 cm) above the range cooking surface for the full width of the range. This minimum height requirement does not apply if a rangehood is installed over the cooking surface.





Professional Custom Series Freestanding Gas 30"/36"W. Open Burner Range



Standard Features & Accessories

All models include

- Exclusive SureSpark™ Ignition System for all burners
- Exclusive VariSimmer™ setting for all burners
- · Removable porcelain burner bowls
- Drip tray with roller bearing glides
- Exclusive combination of single u-shaped bake burners and infrared broil burner, all with electric spark ignition
- Six functions—natural airflow bake, convection bake, infrared broil, convection infrared broil, convection dehydrate, and convection defrost
- Standard kickspace height
- Shipped standard with heavy-duty metal knobs with stainless steel finish
- Shipped with stainless steel island trim*

30"W. 4B models include

- Convection oven capacity:
 - o Overall capacity—4.0 cu. ft. (23"W. x 16-1/8"H. x 18-3/4"D.)
 - o AHAM Standard—3.7 cu. ft. (23"W. x 16-1/8"H. x 17"D.)
- o Three heavy-duty racks/six positions o Two halogen lights
- Four 15,000 BTU stainless steel open burners with porcelain/cast iron caps and automatic ignition/re-ignition
- Center grate allows movement of cooking vessels across entire top surface

36"W. models include

- · Convection oven capacity:
 - o Overall capacity—5.1 cu. ft. (29"W. x 16-1/8"H.x 18-3/4"D.)
 - o AHAM Standard capacity—4.6 cu. ft. (29"W. x 16-1/8"H.x 17"D.)
 - o Dual bake burner

36"W. 6B models include

 Six 15,000 BTU stainless steel open burners with porcelain/cast iron caps and automatic ignition/re-ignition

COOKING



Model Options





VGIC530-4B* 30"W. Four-Burner Range





VGIC536-6B* 36"W. Six-Burner Range

FINISH DETAILS FOR ALL MODELS

- Stainless Steel (SS), Black (BK), White (WH), Metallic Silver (MS), Graphite Gray (GG), Stone Gray (SG), Taupe (TP), Biscuit (BT), Cotton White (CW), Oyster Gray (OG), Golden Mist (GM), Lemonade (LE), Sage (SA), Mint Julep (MJ), Sea Glass (SE), Iridescent Blue (IB), Viking Blue (VB), Pumpkin (PM), Racing Red (RR), Apple Red (AR), Burgundy (BU), Plum (PL), Chocolate (CH), and Cobalt Blue (CB).
 - Finish designates door front, lower front panel, and side panels.
- Has black porcelain grates, black porcelain burner caps, black porcelain grate supports, metal knobs with stainless steel finish and black switches.
- White (WH)
- Finish designates door front, lower front panel, side panels, porcelain grate supports, porcelain center worktop, and knobs/switches.
- o Has black porcelain grates and black porcelain burner caps.
- All finishes have stainless steel handle/chrome-plated brackets and stainless steel drip tray pull, control panel, and landing ledge.
- Brass Accent Option (BR)—nameplate, handle end cap, knob bezels. Brass components have a durable protective coating for maintenance-free normal use.

*Shown throughout with accessory 8" high backguard. See Installation Notes & Accessories for details.

ORDERING INSTRUCTIONS

First specify model number, and then color code (VGIC530-4BSS). If ordering optional brass accent, specify code at end (VGIC530-4BSSBR). If ordering optional LP conversion, specify code at end (VGIC530-4BSSBRLP).





COOKING Professional Custom Series Freestanding Gas 30"/36"W. Open Burner Range



Please see Installation Notes & Accessories

Accessories for important installation information including backguard, highshelf, island trim, and curb base front.



Star-K Kosher Certification for use on the Jewish Sabbath or Jewish holidays

Dimensions & Specifications

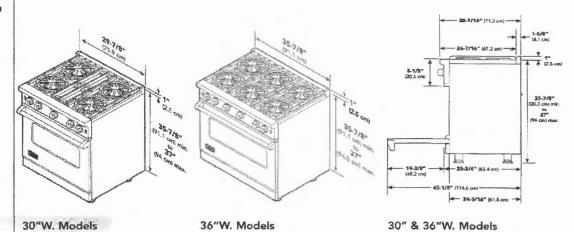
PRODUCT DIMENSIONS & DOOR SWING



VGIC530-4B* 30"W. Four-Burner Range



VGIC536-6B* 36"W. Six-Burner Range



*Add 1" to overall depth for ranges with backguards installed against a combustible wall.

| | VGIC530-4B | VGIC536-6B | |
|--|--|-------------------------------|--|
| Overall width | 29-7/8" (75.9 cm) | 35-7/8" (91.1 cm) | |
| Overall height | | | |
| Base height | | | |
| To top of side trim | 35-7/8" (91.1 cr | n) min. to 37" (94.0 cm) max. | |
| Legs adjust (with "spindles" fully extended) | 1-1/8" (2.9 cm) | | |
| Additions to base height | | | |
| To top of island trim | Add | 1" (2.5 cm) | |
| To top of 8" backguard | Add 8" (20.3 cm) | | |
| To top of high-shelf | Add 23- | 1/2* (59.7 cm) | |
| Overall depth* (from rear) | | | |
| To end of side panel | 24-5/1 | 6" (61.8 cm) | |
| To front of door | 25-3/- | 4" (65.4 cm) | |
| To end of landing edge | 28-1/1 | 6" (72.3 cm) | |
| To end of door handle | 28-11/ | 16" (72.9 cm) | |
| "Add 1" to overall depth for ranges with backgua | rds installed against a combustib | le wall. | |
| Oven | | | |
| Interior width | 23" (58.4 cm) | 29" (73.7 cm) | |
| Interior height | 16-1/8" (41.0 cm) | | |
| Interior depth 33 | Overall - 18-3/4" (47.6 cm) AHAM - 17" (43.2 cm) | | |
| Overall interior size | Overall 4.0 cu. ft. | Overall 5.1 cu. ft. | |
| | AHAM 3.7 cu. ft. | AHAM 4.6 cu. ft. | |









UTILITY REQUIREMENTS



GAS

- Shipped natural gas standard; field convert to LP/propane with optional accessory kit or order as LP by adding LP after color code
- Accepts standard residential 1/2" ID gas service line
- Gas manifold pressure
- O Natural gas 5.0" W.C.P.
- O LP/Propane 10.0" W.C.P.



ELECTRICAL

- Four-foot (121.9 cm) cord included with range
- Three-wire with ground/threeprong plug
- 120 V/60 Hz
- Maximum amp usage—
- o 30"W. 4B-0.83
- o 36"W. 6B-1.5



PLUMBING Not applicable

Installation Requirements

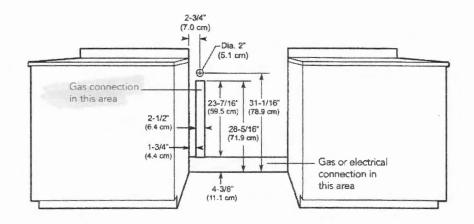
ACCESS REQUIREMENTS



VGIC530-4B* 30"W. Four-Burner Range



VGIC536-6B* 36"W, Six-Burner Range





T

Note: Ground plug and electrical wire toward the direction of the electrical outlet.

Surface burner rating Surface burners

15,000 BTU Nat. (4.4 kW)/ 12,500 BTU LP (3.7 kW)

VGIC530-4B

15,000 BTU Nat (4.4 kW)/ 12,500 BTU LP (3.7 kW)

VGIC536-6B

Broil burner rating

18,000 BTU Nat. (5.3 kW)/16,000 BTU LP (4.7 kW)

Bake burner rating

30,000 BTU Nat./LP (8.8 kW)

