## **GENERAL NOTES**

#### 1: DRAWING NOTES:

DRAWING NOTES, UNLESSTHEY INDICATEOTHERWISE. REFER TO NEW CONSTRUCTION

#### 2: CODE COMPLIENCE:

ALL WORK SHALL CONFORM TO THE LATEST EDITION OF STATE, LOCAL AND OTHER CODES WHICH APPLY TO THIS PROJECTOR HAVE

#### 3: COORDINATION

IT IS THE RESPONSIBILITY OF THE BUILDERTO COORDINATE ALL IT IS THE RESPONSIBILITY OF THE BUILDER (I OCCOMUNDA IS ALL DISCIPLINESAND TRADES SO THAT ALL BUILDINGSYSTEMSAND COMPONENTS CAN BE ASSEMBLEDWITHOUT CONFLICTS. INTHE EVENT THAT ME ECONSTRUCTION DOCUMENTS DEFINECONDITIONS WHICH PROHIBIT, OR MAY PROHIBIT. SUCH ASSEMBLY, THEBUILDER SHALL BRING TO THE ARCHITECTS ATTENTION SUCHCONDITION FOR RESOLUTION OR CLARIFICATION

#### 4: DISCREPENCIES& CLARIFICATIONS:

THIS PROJECT INVOLVES THE RENOVATION OF AN EXISTING BUILDING. DIMENSIONS SHOWN ON THE DRAWINGS ARE BELIEVED TO BE ACCUPATE, BUT CANNOT BE GUARANTEED: MEASURE AND VERIFY DIMENSIONS IN FIELD PRIOR TO FABRICATION AND/OR CONSTRUCTION. IT IS THE RESPONSIBILITY OF THE BUILDER TO BRING TO THE ARCHITECT'S ATTENTION ANY DISCREPANCIES OF

#### 5: LAYOUT:

UNLESS INDICATEDOTHERWISC, FLOOR PLAN DIMENSIONS ARE TO FINSH FACE OF EXISTING CONSTRUCTION AND ARE TO FACE OF FRAMINGOF NEW CONSTRUCTION DOORS AND WINDOWS ARE DIMENSIONED TO CENTERUNES OR ROUGH OPENINGS.

UNLESSINDICATEDOTHERWISE, CENTER BUILDINGELEMENTS WITHIN OR BETWEENBUILDINGELEMENTS WHEN CONDITIONS OR THE DRAWINGS INDICATEOR IMPLYTHAT SUCH IS ME INTENT, WHETHER OR NOT DIMENSIONS ARE INCLUDED

#### 7: SYMMETRY:

WHERE CONDITIONSOR THE DRAWINGS INDICATEOR MPLY THAT SYMMETRY IS INTENDED, INFORMATION PROVIDED AT ONE SIDE APPLIES EQUALLY TO BOTH SIDES, UNLESS**CONDITIONS** CLEARLY PRECLUDE SUCHAPPLICATION

#### 8: DRAWING SCALES

WORK FROM THE GIVEN DIMENSIONS ONLY. SCALE IS INDICATEDON THE DRAWINGSFOR CONVENIENCEONLY. IT IS NOT INTENDED THAT INFORMATION BE DETERMINEDBY SCALING THE DRAWINGS SINCE SOME ITEMS MAY NOT BE TO SCALE

#### 9: BUILDING INSULATION:

PROVIDE AS HDICATED. WHETHER OR NOTSHOWN CONSISTENTLY IN DETAILS OR OTHER DRAWINGS. FOR CLARITY, INSULATION MAY NOT BE SHOWN IN SOME CASES, EVEN IF IT PTO BE PROVIDED.

#### 10: BLOCKING:

INSTALL BLOCKING BEHIND A USURFACE-APPLIEDITEMS SUCH AS FIXTURES. TRIM, CASEWORK, SHELVES, BRACKETS, TOLET ACCESSORIES, CHAIRRALS, PICTURE RAILS, GRABBARS, HANDRAIL BRACKETS. AND BASE MOLDINGS WHEN SUCHITEMS ARE APPLIED ON STUD WALLS

#### 11: PENETRATIONSAT STRUCTURAL MEMBERS:

BEFORE PENETRATINGJOISTS, BEAMS OR OTHER STRUCTURAL MEMBERS. THE PENETRATION OF WHICH IS NOT SHOWN ON THE DRAWINGS. CONSULT WITH THE ARCHITECT.

#### 12: RATED CONSTRUCTION:

PROVIDE RATED CONSTRUCTIONAS REQUIREDBY CODE, AS SPECIFIED. AND AS INDICATEDON DRAWNGS. IT IS THE RESPONSIBILITY OF THE BUILDER TO PROVIDE AND INSTALLALL COMPONENTS REQUIRED TO CREATE SUCH RATED CONSTRUCTION, REGARDLESS OF WHETHER OR NOT SUCH COMPONENTSARE INDICATED. PROVIDE CONTINUITY OF SUCH RATED CONSTRUCTION AROUND AND BETWEEN SPACES, INCLUDING AT WALLS, AT FLOORS AND/OR CEILINGS. AT CHASES, AT JOINTS. AND AT ASSEMBLY DENETTED TOWNS TO MAINTAINCOMPLETS ESPENDED AT MISS OF SURE IN SURE OF THE PROVIDER PENETRATIONS, TO MAINTAINCOMPLETESEPARATWS. EVEN IF NOTSPECIFICALLYINDICATED

DO NOT PENETRATEWALLS OR FLOORS/CEILINGS ENCLOSING STAIRSWITH MECHANICAL, PLUMBING, GAS, SPRINKLER, ELECTRICALOR DATA PIPES, WIRES OR CONDUITS, EXCEPT THOSE REQUIRED SPECIFICALLY TO SERVETHE STARTISELF

#### 13: INTERIOR FINISHES:

INTERIOR FINISHES - INCLUDINGBASES, WAINSCOTS, CHAIR-RAILS & CROWN MOLDINGS IF APPLICABLE - INDICATED FOR FOR ONE WALL OF A SPACE OR ROOM ARE APPLICABLE FOR ALL WALLS OF THE SPACE OR ROOM UNLESSINDICATED OTHERWISE

### 14: DIMENSIONINGSTANDARD:

(") SYMBOL INDICATES ACTUAL DIMENSIONS - EXAMPLES:

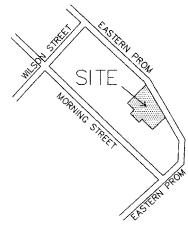
3/4" x 5 1/2" INDICATES ACTUAL DIMENSIONS 1x 6 INDICATESNOMINAL DMENSIONS

#### 15; EXISTING CONDITIONS DOCUMENTATION:

EXISTINGCONDITIONS DRAWINGSBASED ON "PROMENADE ESTATES CONDOMINIUM-DOCUMENTATION DRAWINGS, 11-29-2005 REV1, PREPARED BY BACK BAY BOUNDARY. INC

DOC	R SCHEDULE							
NUMBER	LOCATION	TYPE	WIDTH	HEIGHT	INSULATED	RATING	CLOSER	REMARKS
301	MAIN ENTRY DOOR	SINGLE	3'-0"	MATCH EXISTING (6'-8" MIN)	INSULATED	45 MINUTE	CLOSER	-
302	CLOSET	SINGLE	1'-10" +/-	MATCH EXISTING (6'-8" MIN)	_	-	_	VERIFY WIDTH BASED ON PIANO WIDTH
303	LIBRARY	DOUBLE	5'-0"	MATCH EXISTING (6'-8" MIN)	T	-	-	GLAZED FRENCH DOORS WITH MUNTINS
304	EGRESS STAIR	SINGLE	3'-0"	MATCH EXISTING (6'-8" MIN)	INSULATED	45 MINUTE	CLOSER	-
305	LAUNDRY	SINGLE	2'-8"	MATCH EXISTING (6'-8" MIN)		-		-
306	BEDROOM	SINGLE	2"-8"	MATCH EXISTING (6'-8" MIN)	ļ		-	
307	BATHROOM	SINGLE	2"-4"	MATCH EXISTING (6'-8" MIN)	T_	_	-	-
308	BATHROOM	SINGLE	2'-4"	MATCH EXISTING (6'-8" MIN)	<b>—</b>	-	-	
309	CLOSET	SINGLE	1"-10"	MATCH EXISTING (6'-8" MIN)		Ţ <u>-</u>	-	_
310	CLOSET	DOUBLE	3'-8"	MATCH EXISTING (6'-8" MIN)		_	-	:
311	CLOSET	SINGLE	1'-10"	MATCH EXISTING (6'-8" MIN)	-	-	<b> </b> -	_
401	MASTER BEDROOM	SINGLE	2'-8"	MATCH EXISTING (6'-8" MIN)	_	<b> </b> -	_	
402	EGRESS STAIR	SINGLE	3'-0"	MATCH EXISTING (6'-8" MIN)	INSULATED	45 MINUTE	CLOSER	-
403	MASTER BATH	SINGLE	2-4"	MATCH EXISTING (6'-8" MIN)		-	-	
404	WALK-IN CLOSET	SINGLE	2'-4"	MATCH EXISTING (6'-8" MIN)	_	-	-	ADJUST TOP TO ACCOMMODATE ROOF

# LOCATION MAP



## **ABBREVIATIONS**

AFF ABOVE FINISHFLOOR
FF FINISHFLOOR
GWB GYPSUMWALL BOARD
LLH LONG LEG HORIZONTAL
MAX MAXMUM
MDO MEDIUM DENSITY OVERLAY
MIN MINIMUM
MTL METAL
NIC NOTIN CONTRACT
OC ON CENTER
OZ OUNCE
PT PRESSURE TREATED
PTD PAINTED
R RISER
SWARE

SQ SWARE
TOW TOPOFWAU
TYP TYPICAL
UNO UNLESSNOTEDOTHERWISE
VIF VERIFY IN FIELD

### **LEGEND**

EXISTINGWALL TO REMAIN

WALLTOBEREMOVED

NEW WALL

I-HOUR RATED CONSTRUCTION; AT EXISTING WALLS, PROVIDE 5/8" TYPE-X GWB WHEREVER EXISTING GWB OR PLASTER IS REMOVED

(§)

EMERGENCY LIGHT SMOKE DETECTOR

Юď CARBON MONOXIDE DETECTOR **EXHAUSTFAN** 

(G) GAS DETECTOR (PROPANE/NATURAL GAS)

# CODE INFORMATION

SUMMARY:

OCCUPANCY: CONSTRUCTIONTYPE:

BUILDING CODE:

SPRINKLER SYSTEM:

RENOVATION OF SINGLE TWO-LEVEL DWELLING UNITON 3rd AND 4th LEVELS OF EXISTING FOUR-LEVEL WOOD FRAME BUILDING

R-2 RESIDENTIAL

TYPE V UNPROTECTED COMBUSTIBLE

INTERNATIONAL BUILDING CODE (IBC) 2003

# CONSULTANTS

STRUCTURAL

Timothy G. Shelley, P.E Shelley Engineering, Inc. 90 Bridge Street Westbrook, Maine 04092 (207)854-5465

### INDEX OF DRAWINGS

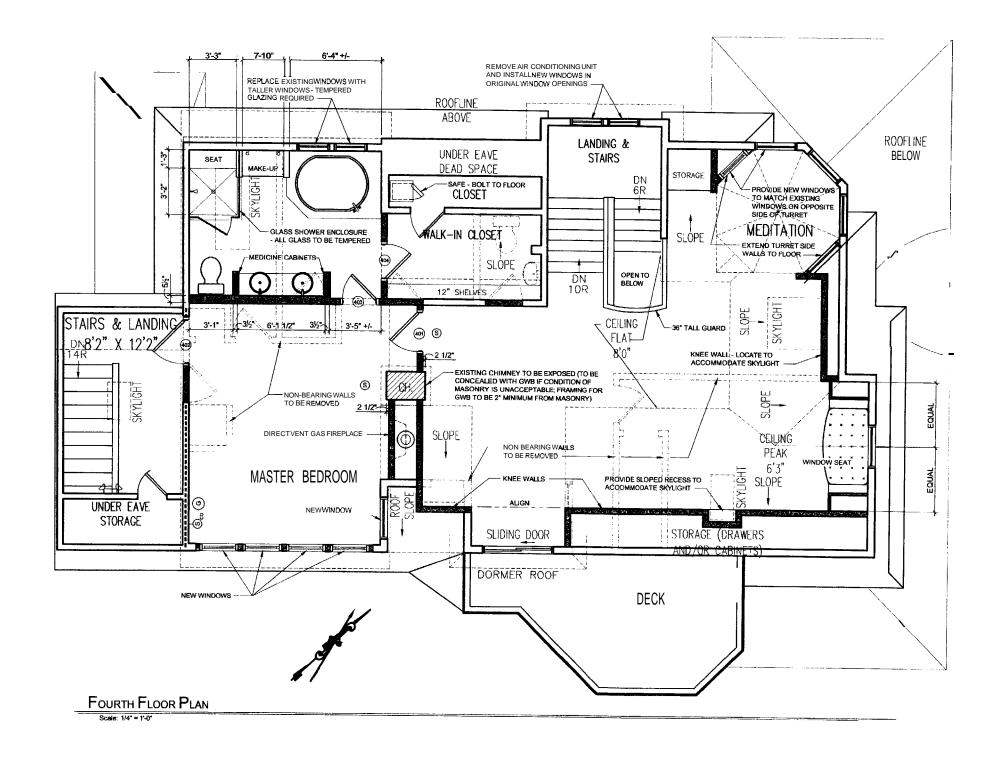
G-1.1 GENERAL INFORMATION


S-1.1 FOURTH FLOOR FRAMING PLAN

A-I.1 LOWER LEVEL AND ROOF PLANS

A-1.2 THIRD FLOOR PLAN

A-I.3 FOURTH FLOOR PLAN





© 2006 TFH ARCHITEC1

Residence

Portland, Maine Promenade Estates Condominium Birnhak 108 Eastern Promenade, Valerie

FH ARCHITECTS 00 COMMERCIAL STREE 'ORTLANO MAINE 0410' RCHITECTURE PLANNING

EVISIONS

January 24, 200€ ROJECTNo. 0511 RAWN BY WJT HECKED BY: TS1 CALE: As Noted

HEET TITLE:

esidence: ourth Floor Pian

A-1.3

GENERAL NOTES (SEE G-1.1 FOR MORE GENERAL NOTES)

- 1: DRAWING NOTES: DRAWING NOTES. UNLESS THEY INDICATEOTHERWISE. REFER TO NEW CONSTRUCTION
- 5: LAYOUT:

UNLESS INDICATED OTHERWISE, FLOOR PLANDIMENSIONS ARE TO FINISH FACE OF EXISTING CONSTRUCTION AND ARE TO FACE OF FRAMING OF NEW CONSTRUCTION